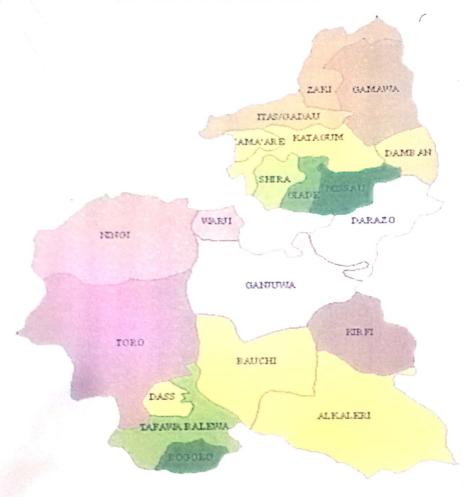


BAUCHI STATE OF NIGERIA



COVID-19 RESPONSE APPROVED REVISED 2020 BUDGET

Scanned with Camso



BURILSIME HOUSE OF ASSEMBLY

OFFICE OF THE CLERK

TEL 08099200000, 08176727550 E-mail: bauchiassembly@gmail.com Web: www.basha.org.ng

Web: www.basha.org.ng

P.M.B 0262,

Bauchi, Bauchi State

	BASHA/FIN/S/5/
Our	Ref:

The Secretary to the State Government, Governor's Office, Bauchi.

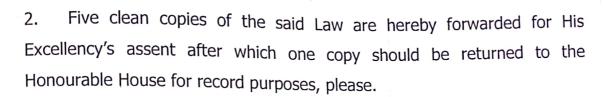
28th July, 2020. Date:_____

Administration Secretariat


Gombe Road,

FORWARDING OF BAUCHI STATE COVID-19 RESPONSE APPROVED REVISED 2020 BUDGET

I am pleased to inform you that the Bauchi State House of Assembly has passed into Law Revised Appropriation Law, 2020 to Authorise the Issue from the Consolidated Revenue Fund of the State the Total Sum of *One Hundred and Twenty Nine Billion, Eight Hundred and Fifty One Thousand, Five Hundred and Fourty Five Naira, Three Hundred and Eighty Naira (N129,851,545,380)* only, of which the sum of *Sixty Eight Billion, Nine Hundred and Eighty Five Million, Eighty Six Thousand, Five Hundred and Thirty Five Naira* (\$468,985,086,535.00) only, is for Recurrent Expenditure while the sum of *Sixty Billion, Eight Hundred and Sixty-Six Million, Four Hundred and fifty Six Thousand, Eight Hundred and Fourty Five Naira* (\$460,866,456,845.00) only, is for Capital Expenditure for the year ending 31st Day of December, 2020.



3. Thank you.





All correspondence to the House should be addressed to the Clerk

BAUCHI STATE OF NIGERIA APPROVED REVISED ESTIMATES 2020 TABLE OF CONTENTS

SN	BUDGET LINE ITEMS	PAGE
1	Consolidated Budget	1 - 3
2	COVID 19 Summary Table	4 - 5
3	Recurrent Revenue Summary	6
4	Recurrent Revenue Summary by MDAs	7 - 10
5	Recurrent Revenue Details	11 - 61
6	Capital Receipts Summary	62
7	Capital Receipts Details	63 - 74
8	Aids and Grants Summary	75
9	Aids and Grants Details	76 – 88
10	Sectoral Summary	89
11	Summary of Expenditures by Sectors	90 – 95

	Recurrent Expenditure:	
	Administrative Sector:	
12	Government House	96 – 97
13	Deputy Governor's Office	98 – 99
14	State Boundary Commission	100 - 101
15	Budget Monitoring, Price Intelligence and Public Procurement Unit	102 - 103
16	Governor's Office	104 - 106

17	State Emergency Management Agency	107 - 108
18	Bauchi State Social Investment Programme	109
19	Civil Service Commission	110 - 111
20	Local Government Service Commission	112 - 113
21	State Independent Electoral Commission	114 - 115
22	Agency for Orphans and Vulnerable Children	116 - 117
23	Ministry for Special Duties	118
24	Office of the Chief of Staff	119 – 120
25	Ministry of Religious Affairs and Community	121 - 122
	Relations	
26	Bauchi State Shariah Commission	123 - 124
27	Muslim Pilgrims Welfare Board	125 - 126
28	Christian Pilgrims Welfare Board	127 - 128
29	Bauchi State House of Assembly	129 - 131
30	House of Assembly Service Commission	132 - 133
31	Ministry of Information and Communication	134 - 135
32	Bauchi State Television	136 - 137
33	Bauchi Radio Corporation	138 - 139
34	Bureau for Information Technology	140 - 141
35	Ministry of Tourism and Culture	142 - 143
36	Office of the Head of Civil Service	144 - 146
37	Bauchi State Pension Board	147 - 148
38	Office of the State Auditor General	149 – 150
39	Office of the Auditor General for Local Government	151 - 152

40	Ministry for Local Government and Chieftaincy Affairs	153 – 154
	Economic Sector:	
41	Ministry of Agriculture & Rural Development	155 - 156
42	College of Agriculture	157 - 158
43	BSADP	159 - 160
44	BASAC	161 - 162
45	Galambi Ranching Company	163 - 164
46	Ministry of Finance & Economic Develop.	165 - 168
47	Office of the Accountant General	169 – 170
48	Board of Internal Revenue	171 - 172
49	Debt Management Agency	173 – 174
50	Ministry of Industry, Trade and Investment	175 – 176
51	Ministry of Cooperative and SME Development	177 - 178
52	Ministry of Science Technology	179 – 180
53	Ministry of Natural Resources	181 - 182
54	Ministry of Works and Transport	183 - 184
55	Bauchi State Development Board	185 - 186
56	Ministry of Lands and Survey	187 - 188
57	Ministry of Environment and Housing	189 – 190
58	BASEPA	191
59	State Planning Commission	192 - 194
60	Ministry of Water Resources	195 – 196
61	Bauchi State Urban Water and Sewerage Corporation	197 - 198

62	RUWASSA	199 – 200
	Law and Justice Sector:	
63	Judicial Service Commission	201 – 202
64	Ministry of Justice	203 – 204
65	The Judiciary	205 – 206
66	Sharia Court of Appeal	207 - 208
	Social Sector:	
67	Ministry of Women Affairs and Child Development	209 - 210
68	Ministry of Education	211 - 212
69	SUBEB	213 - 214
70	Agency for Nomadic Education	215 - 216
71	Special Schools Management Board	217 - 218
72	Teachers Service Commission	219 – 220
73	Bauchi State Scholarship Board	221 – 222
74	Bauchi State University	223 – 224
75	Aminu Saleh College of Education, Azare	225 – 226
76	A D Rufai CLIS Misau	227 – 228
77	ATA Polytechnic	229 - 230
78	State Library Board	231 - 232
79	BASAME	233 – 234

80	Adamu Tafawa Balewa College of Education Kangere	235 – 236
81	Ministry of Health	237 – 238
82	Primary Health Care Development Agency	239 - 240
83	Hospitals Management Board	241 - 242
84	College of Nursing and Midwifery	243 – 244
85	College of Health Technology, Ningi	245 – 246
86	Drugs Medical and Consumables	247 – 248
	Management Agency	
87	Specialist Hospital, Bauchi	249 – 250
88	BACATMA	251 – 252
89	Health Contributory Management Agency	253 – 254
90	Bauchi Health Trust Fund	255
91	Ministry of Youth and Sports Development	256 – 257
92	BACYWORD	258 – 259
93	Bauchi State Sports Council	260 – 261
94	Wikki Tourist Football Club Bauchi	262 – 263
	Capital Expenditure:	
	Administrative Sector:	
95	Deputy Governor's Office	264
96	State Boundary Commission	265
97	Budget Monitoring, Price Intelligence and Public Procurement Unit	266
98	Governor's Office	267 – 268

99	State Emergency Management Agency	269
100	Bauchi State Social Investment Programme	270
102	Civil Service Commission	271
103	Local Government Service Commission	272
104	State Independent Electoral Commission	273
105	Agency for Orphans and Vulnerable Children	274 – 275
106	Ministry for Special Duties	276
107	Office of the Chief of Staff	277
108	Ministry of Religious Affairs and Community Relations	278 – 279
109	Muslim Pilgrims Welfare Board	280
111	Christian Pilgrims Welfare Board	281
112	Bauchi State House of Assembly	282 - 283
113	House of Assembly Service Commission	284
114	Ministry of Information and Communication	285
115	Bureau for Information Technology	286
118	Ministry of Tourism and Culture	287
119	Office of the Head of Civil Service	288
120	Office of the State Auditor General	289
121	Office of the Auditor General for Local Government	290
122	Ministry For Local Government and Chieftaincy Affairs	291
	Formania Castani	
	Economic Sector:	
123	Ministry of Agriculture & Rural Development	292 – 293

124	College of Agriculture	294
125	BSADP	295
126	BASAC	296
127	Galambi Ranching Company	297
128	Ministry of Finance & Economic Develop.	298
129	Office of the Accountant General	299
130	Board of Internal Revenue	300
131	Debt Management Agency	301
132	Ministry of Commerce Industry	302 - 303
133	Ministry of Cooperative and SME Development	304
134	Ministry of Power, Science and Technology	305 – 306
135	Ministry of Natural Resources	307
136	Ministry of Works and Transport	308 - 310
137	Bauchi State Development Board	311 - 313
138	Ministry of Lands and Survey	314
139	Ministry of Environment and Housing	315 – 316
140	BASEPA	317
141	State Planning Commission	318 - 319
142	Ministry of Water Resources	320
143	Bauchi State Urban Water and Sewerage Corporation	321 – 322
144	RUWASSA	323 – 324
	Law and Justice Sector:	
145	Judicial Service Commission	325
146	Ministry of Justice	326

147	The Judiciary	327
148	Sharia Court of Appeal	328
	Social Sector:	
149	Ministry of Women Affairs and Child Development	329
150	Ministry of Education	330 – 331
151	SUBEB	332 – 333
152	Agency for Nomadic Education	334
153	Special Schools Management Board	335
154	Teachers Service Commission	336
155	Bauchi State Scholarship Board	337
156	Bauchi State University	338 - 339
157	Aminu Saleh College of Education, Azare	340
158	A D Rufai CLIS Misau	341
159	ATA Polytechnic	342 - 343
160	State Library Board	344
161	BASAME	345
162	Adamu Tafawa Balewa College of Education Kangere	346
163	Ministry of Health	347 - 348
164	Primary Health Care Development Agency	349 – 350
165	Hospitals Management Board	351
166	College of Nursing and Midwifery	352
167	College of Health Technology, Ningi	353

168	Drugs Medical and Consumables Management Agency	354
169	Specialist Hospital, Bauchi	355
170	BACATMA	356 – 357
171	Health Contributory Management Agency	358
172	Bauchi Health Trust Fund	359
174	Ministry of Social Welfare, Youth and Sports	360
175	BACYWORD	361
176	Bauchi State Sports Council	362
177	Wikki Tourist Football Club Bauchi	363
178	COVID 19 Recurrent Expenditure Summary	364 – 366
179	COVID 19 Capital Expenditure Summary	367 – 369

BAUCHI STATE GOVERNMENT OF NIGERIA CONSOLIDATION BY SECTORS 2020 REVISED BUDGET SUMMARY

S/No	Description	Approved Estimates 2020	Approved Revised Estimates 2020
		N	N
1	Opening Balance	400,000,000	17,715,817,337
2	Receipts:		
3	Statutory Allocation	57,092,000,000	31,600,805,802
	Excess Crude	3,150,000,000	0
4	Value Added Tax	18,722,396,338	14,825,268,874
5	Refund from Statutory and other Sources	4,797,990,098	0
6	Independent Revenue	21,861,924,840	14,157,421,944
7	Aid & Grants	17,008,992,948	22,565,896,273
8	Capital Receipts	9,873,935,529	5,658,751,057
10	Total Current Year Receipts	132,507,239,753	88,808,143,951
11	Total Projected Funds Available	132,907,239,753	106,523,961,288
12	Expenditure:		
13	A: Recurrent - Debt		
14	CRF Charges - Public Debt Charges		
15	Internal Loans Repayment	10,822,539,384	6,721,527,240
16	External Loans Repayment	891,621,219	581,072,757
17	Total Recurrent Debt	11,714,160,603	7,302,599,997

BAUCHI STATE GOVERNMENT OF NIGERIA CONSOLIDATION BY SECTORS 2020 PROPOSED REVISED BUDGET SUMMARY

S/No	Description	Approved Estimates 2020	Approved Revised Estimates 2020
		N	N
18	B: Recurrent Non-Debt		
19	Personnel Cost	29,473,217,445	29,229,087,030
20	CRF Charges - Statutory Office Holder's Salaries	808,182,038	730,408,103
21	CRF Charges - Pensions and Gratuities	8,769,563,043	6,929,354,661
22	Overhead Cost	21,948,974,085	24,653,636,745
23	Total Recurrent Non-Debt	60,999,936,611	61,542,486,538
24	Total Recurrent Expenditure	72,714,097,214	68,845,086,535
25	C: Capital Expenditure Based on Sectors		
26	Administrative Sector	9,200,845,456	5,662,072,131
27	Economic Sector	50,922,765,144	31,549,183,560
28	Law and Justice Sector	1,682,300,000	830,332,438
29	Regional Sector	0	0
30	Social Sector	32,695,799,686	22,964,870,717
31	Total Capital Expenditure	94,501,710,286	61,006,458,845
32	Total Expenditure (Budget Size)	167,215,807,500	129,851,545,380
33	Budget Surplus/(Deficit)		
34	Financing of Deficit by Borrowing:	-37,458,567,747	-23,327,584,093
35	Internal Loans	17,210,000,000	14,322,582,795
36	External Loans	20,248,567,747	9,005,001,298
37	Total Loans	37,458,567,747	23,327,584,093

BAUCHI STATE GOVERNMENT OF NIGERIA 2020 PROPOSED REVISED BUDGET SUMMARY ANALYSIS PAGE

1	TOTAL INCOME (Revenue)		
a	Total Projected Funds Available	106,523,961,288	
b	Loans (Internal and External)	23,327,584,093	129,851,545,380
2	BUDGET SIZE		
а	Recurrent Expenditure	68,845,086,535	
b	Capital Expenditure	61,006,458,845	129,851,545,380
	Difference		0

 Rec.
 53

 Cap.
 47

BAUCHI STATE OF NIGERIA PROPOSED REVISED ESTIMATES 2020 COVID-19 RESPONSE SUMMARY TABLE

In Naira	OPTIONAL	REQUIRED	REQUIRED	REQUIRED	REQUIRED
Item	2020 Jan-May Actual	2020 Original Budget	2020 Amended Budget	o/w COVID- responsive (in 2020 amended budget)	Reference to Explanatory Notes
Assumptions:					Explanatory Notes 1 (EN1)
Oil price (US\$/bbl)		57	24		EN 1.1
Oil production (national, mbpd)		2.2	1.8		EN 1.1
Exchange rate (N/US\$)		305	360		EN 1.1
GDP growth (national, percent annual change)		2.9	-4.5		EN 1.1
Inflation (national, percent, annual average)		10.8	14.5		EN 1.1
1. Opening Balance		400,000,000	17,715,817,337		EN 1.7
2. Revenues and grants:		132,542,239,753	88,808,143,951		EN 1
Gross (not net of deductions) Statutory Allocation		57,092,000,000	31,600,805,802		EN 1.2
Derivation		0	0	0	EN 1.3
Other FAAC transfers (exchange rate gain, augmentation, others)		4,797,990,098	0		EN 1.4
VAT		18,722,396,338	14,825,268,874		EN 1.5
IGR		21,861,924,840	14,157,421,944		EN 1.6
Internal grants		9,904,872,051	11,612,436,026	2,800,000,000	EN 1.7
External grants		7,139,120,897	10,953,460,248	5,528,995,049	EN 1.8
Excess Crude		3,150,000,000	0		EN 1.9
Capital Receipts		9,873,935,529	5,658,751,057		EN 1.10

BAUCHI STATE OF NIGERIA PROPOSED REVISED ESTIMATES 2020 COVID-19 RESPONSE SUMMARY TABLE

In Naira	OPTIONAL	REQUIRED	REQUIRED	REQUIRED	REQUIRED
Item	2020 Jan-May Actual	2020 Original Budget	2020 Amended Budget	o/w COVID- responsive (in 2020 amended budget)	Reference to Explanatory Notes
3. Expenditures:		167,215,807,500	129,851,545,380	23,953,267,252	EN 2
Recurrent expenditures:		72,714,097,214	68,845,086,535	8,267,234,615	EN 2.1
Personnel costs (salaries, allowances)		29,473,217,445	29,229,087,030	5,703,485,615	EN 2.2
Overhead costs		21,948,974,085	24,653,636,745	2,563,749,000	EN 2.3
Public Debt charges (Interest payments on debt (or debt service), including FAAC deductions) Consolidated Revenue Fund Charges (pensions,		11,714,160,603	7,302,599,997		EN 2.4
gratuities, etc)		9,577,745,081	7,659,762,764		EN 2.5
Capital expenditures:		94,501,710,286	61,006,458,845	15,686,032,637	EN 3
Economic		50,922,765,144	31,549,183,560	4,251,032,637	EN 3.1
Social		32,695,799,686	22,964,870,717	9,455,000,000	EN 3.2
Law and Justice		1,682,300,000	830,332,438		EN 3.3
Regional		0	0	0	
Administration		9,200,845,456	5,662,072,131	1,980,000,000	EN 3.4
4. Balance (=(1+2-3))		-37,458,567,747	-23,327,584,093		
5. Financing:		37,458,567,747	23,327,584,093		
Domestic bonds		0	0		
Commercial bank loans		17,210,000,000	14,322,582,795		EN 4.1
External loans		20,248,567,747	9,005,001,298		EN 4.2
Sales of government assets		0	0		
6. Financing gap (=-(4+5))		0	0		
Memorandum Items:					
COVID-19 responsive expenditures (% of total expenditures)				18.45	
expenditures)				18.45	

ECONOMIC CODE	DESCRIPTION	Approved Estimates 2020	Actual Collection Jan - May 2020	Approved Revised Estimates 2020
1		N	N	N
	STATUTO	RY REVENUE		
11010100	GOVERNMENT SHARE OF FAAC	53,942,000,000	16,412,326,381	31,600,805,802
11010200	GOVERNMENT SHARE OF VAT	18,722,396,338	6,035,346,114	14,825,268,874
11010300	GOVERNMENT SHARE OF EXCESS CRUDE ACCOUNT	3,150,000,000	1,065,110,704	0
11010400	REFUND FROM STATUTORY AND OTHER SOURCES	4,797,990,098	108,408,145	0
	SUB-TOTAL	80,612,386,436	23,621,191,344	46,426,074,676
	INDEPEND	ENT REVENUE		
12010100	PERSONAL TAXES	15,858,675,000	3,648,234,099	9,310,730,093
12020100	LICENCES - GENERAL	170,922,500	18,706,838	103,639,288
12020400	FEES - GENERAL	1,227,478,950	73,541,517	654,804,200
12020500	FINES - GENERAL	46,500,000	2,559,410	25,634,410
12020600	SALES - GENERAL	611,384,600	1,015,200	305,280,000
12020700	EARNINGS -GENERAL	968,417,815	290,960	484,499,868
12020800	RENT ON GOVERNMENT BUILDINGS - GENERAL	13,513,196	27,438,268	33,440,613
12020900	RENT ON LAND & OTHERS - GENERAL	28,000,000	0	14,000,000
12021000	REPAYMENTS - GENERAL	1,584,873,991	533,705,551	1,525,224,468
12021100	INVESTMENT INCOME	470	24,381	235
12021200	INTEREST EARNED	1,351,658,318	687,848,427	1,699,388,771
12021300	RE-IMBURSEMENT GENERAL	500,000	560,000	780,000
	SUB-TOTAL	21,861,924,840	4,993,924,651	14,157,421,944
	TOTAL	102,474,311,276	28,615,115,995	60,583,496,620

S/N	DESCRIPTION	Approved Estimates 2020	Actual Collection Jan - May 2020	Approved Revised Estimates 2020
		N	N	N
1	OFFICE OF THE ACCOUNTANT GENERAL	83,560,807,011	24,871,121,521	49,683,552,112
2	BOARD OF INTERNAL REVENUE	16,010,000,000	3,725,186,074	9,432,129,056
3	MININISTRY OF AGRICULTURE AND RURAL DEVELOPMENT	578,757,920	766,231	289,852,010
4	MINISTRY OF HEALTH	5,100,000	0	2,550,000
5	MINISTRY OF RELIGIOUS AFFAIRS AND SOCIAL DEV	8,000,000	0	4,000,000
6	MINISTRY OF INFORMATION AND COMMUNICATION	45,875,000	0	22,937,500
7	MINISTRY OF TOURISM AND CULTURE	128,530,000	0	64,265,000
8	GALAMBI RANCHING COMPANY	300,000	0	150,000
9	MINISTRY OF COMMERCE AND INDUSTRY	524,008,315	102,000	262,094,158
10	MINISTRY OF EDUCATION	10,800,000	10,800,001	10,800,002
11	MINISTRY OF JUSTICE	40,000,000	0	20,000,000
12	STATE DEVELOPMENT BOARD	23,000,000	891,520	11,580,720
13	MINISTRY OF WORKS AND TRANSPORT	56,550,000	2,798,000	31,009,000
	SUB-TOTAL	100,991,728,246	28,611,665,347	59,834,919,557

S/N	DESCRIPTION	Approved Estimates 2020	Actual Collection Jan - May 2020	Approved Revised Estimates 2020
		N	*	Ħ
14	BASEPA	2,800,000	49,940	1,449,940
15	OFFICE OF THE AUDITOR GENERAL LOCAL GOVERNMENT	500,000	0	250,000
16	THE JUDICIARY	38,100,000	2,077,550	20,876,070
17	SHARIA COURT OF APPEAL	20,000,000	3,841,890	13,493,890
18	GOVERNOR'S OFFICE	6,600,000	2,070,000	5,370,000
19	COLLEGE OF EDUCATION AZARE	249,693,500	80,000	124,846,750
20	ABUBAKAR TATARI ALI POLYTECHNIC	232,180,000	0	116,090,000
21	BAUCHI STATE UNIVERSITY	219,500,000	0	109,750,000
22	COLLEGE OF AGRICULTURE	47,934,950	0	23,967,475
23	COLLEGE OF NURSING AND MIDWIFERY	12,300,000	2,547,450	8,685,950
24	CLIS MISAU	108,000,000	0	54,000,000
25	COLLEGE OF EDUCATION KANGERE	163,500,000	500,000	82,250,000
	SUB-TOTAL	1,101,108,450	11,166,830	561,030,075

S/N	DESCRIPTION	Approved Estimates 2020	Actual Collection Jan - May 2020	Approved Revised Estimates 2020
		N	Ħ	N
26	CIVIL SERVICE COMMISSION	500,000	0	250,000
27	TEACHERS SERVICE COMMISSION	1,500,000	0	0
28	SPECIAL SCHOOLS MANAGEMENT BOARD	100,000	0	50,000
29	COLLEGE OF HEALTH TECHNOLOGY NINGI	35,000,000	0	17,500,000
30	BASIEC	2,000,000	0	1,000,000
31	HOUSE OF ASSEMBLY SERVICE COMMISSION	4,500,000	0	2,250,000
32	BAUCHI STATE SCHOLARSHIP BOARD	200,000	0	100,000
33	JUDICIAL SERVICE COMMISSION	300,000	83,700	233,700
34	SPORT COUNCIL	6,000,000	196,000	3,196,000
35	BATV	22,000,000	0	11,000,000
36	BRC	35,000,000	0	17,500,000
37	BAUCHI STATE WATER BOARD	120,000,000	0	60,000,000
	SUB-TOTAL	227,100,000	279,700	113,079,700

S/N	DESCRIPTION	Approved Estimates 2020	Actual Collection Jan - May 2020	Approved Revised Estimates 2020
		Ħ	*	Ħ
38	BACYWORD	0	0	0
39	STATE AUDIT DEPARTMENT	500,000	530,000	780,000
40	LOCAL GOVERNMENT SERVICE COMMISSION	200,000	0	100,000
41	SUBEB	30,000,000	0	15,000,000
42	MUSLIMS PILGRIMS WELFARE BOARD	100,000	0	50,000
43	MINISTRY OF LANDS AND SURVEY	132,000,000	0	66,000,000
44	MINISTRY OF SOLID MINERALS	1,000,000	0	500,000
45	DRUGS AND MEDICAL CONSUMABLES MANAGEMENT AGENCY	30,000,000	0	15,000,000
	SUB-TOTAL	193,800,000	530,000	97,430,000
	GRAND TOTAL	102,474,311,276	28,615,115,995	60,583,496,620

MDA: OFFICE OF THE ACCOUNTANT GENERAL ADMIN CODE: 022000700100

DA. OITICE	OF THE ACCOUNTANT GENERAL		ADMIN CODE:	02200070010	
Economic Code	Description	Approved Estimates 2020	Actual Collection Jan - May 2020	Approved Revised Estimates 2020	
		N	N	N	
11	GOVERNMENT SHARE OF FAAC (STATUTORY REVENUE)				
1101	GOVERNMENT SHARE OF FAAC (STATUTORY REVENUE)				
110101	GOVERNMENT SHARE OF FAAC				
11010101	STATUTORY ALLOCATION	53,942,000,000	16,412,326,381	31,600,805,802	
11010102	REFUND FROM STATUTORY AND OTHER SOURCES	4,797,990,098	108,408,145	(
110102	GOVERNMENT SHARE OF VAT			(
11010201	SHARE OF VAT	18,722,396,338	6,035,346,114	14,825,268,874	
110103	GOVERNMENT SHARE OF EXCESS CRUDE ACCOUNT			(
11010303	EXCESS CRUDE	3,150,000,000	1,065,110,704	(
	TOTAL - FAAC ALLOCATION	80,612,386,436	23,621,191,344	46,426,074,676	

MDA: BOARD OF INTERNAL REVENUE **ADMIN CODE:** 022000800100 **Economic Approved Actual Collection Approved Revised Description** Code **Estimates 2020** Estimates 2020 Jan - May 2020 Ħ Ħ Ħ 1201 TAX REVENUE 120101 PERSONAL TAXES 12010105 PAY AS YOU EARN (CURRENT) 12,000,000,000 3,573,107,817 7,886,595,325 12010103 DIRECT ASSESSMENT TAX (CURRENT) 1,500,000,000 3,743,249 363,227,600 12010101 5% WHT ON PMT TO CONTRACTORS 400,000,000 23,890,745 300,000,000 1,500,000,000 46,461,608 530,538,988 12010101 10% WHT ON BANK INTEREST 12010101 10% WHT TAX ON RENTS 120,000,000 1,030,680 61,030,680 12010115 STAMP DUTY TAX 250,000,000 125,000,000 12010115 10% WHT TAX ON DIVIDEND 5,000,000 2,500,000

SUB-TOTAL

15,775,000,000

3,648,234,099

9,268,892,593

MDA: MINISTRY OF INFORMATION AND COMMUNICATION

A	D	М	IT	N	CO	D	E:

012300100100

Economic Code	Description	Approved Estimates 2020	Actual Collection Jan - May 2020	Approved Revised Estimates 2020	
		N	N	N	
1201	TAX REVENUE				
120101	PERSONAL TAXES				
12010101	5% WHT ON PMT TO CONTRACTORS	44,675,000		22,337,500	
	SUB-TOTAL	44,675,000	0	22,337,500	

BAUCHI STATE OF NIGERIA APPROVED REVISED ESTIMATES 2020 RECURRENT REVENUE DETAILS PERSONAL TAXES

MDA: MINISTRY OF CULTURE AND TOURISM

ADMIN CODE: 013600100100

12711 1 121120 1	11 01 00110R1 / 11 0 0 R1011			<u> </u>
Economic Code	Description	Approved Estimates 2020	Actual Collection Jan - May 2020	Approved Revised Estimates 2020
		N	Ħ	Ħ
1201	TAX REVENUE			
120101	PERSONAL TAXES			
12010101	5% WHT ON PMT TO CONTRACTORS	39,000,000		19,500,000
	SUB-TOTAL	39,000,000	0	19,500,000
	TOTAL - PERSONAL TAXES	15,858,675,000	3,648,234,099	9,310,730,093

MDA: BOARD (OF INTERNAL REVENUE		ADMIN CODE:	022000800100
Economic Code	Description	Approved Estimates 2020	Actual Collection Jan - May 2020	Approved Revised Estimates 2020
		N	N	N
1202	NON-TAX REVENUE			
120201	LICENCES - GENERAL			
12020132	MOTOR VEHICLE LICENSES	80,000,000	6,321,763	46,321,763
12020133	DRIVERS' LICENSES	25,000,000	8,727,000	20,721,000
12020141	HACKEY PERMIT	10,000,000	1,217,000	6,217,000
12020142	TESTING FORM FOR ROAD WORTHNESS	30,000,000	2,279,875	17,279,875
	SUB-TOTAL	145,000,000	18,545,638	90,539,638

BAUCHI STATE OF NIGERIA APPROVED REVISED ESTIMATES 2020 RECURRENT REVENUE DETAILS LICENCES

MDA:	MININISTRY OF AGRICULTURE AND RURAL DEVELOPMENT		ADMIN CODE:	021500100100
Economic Code	Description	Approved Estimates 2020	Actual Collection Jan - May 2020	Approved Revised Estimates 2020
		N	Ħ	N
1202	NON-TAX REVENUE			
120201	LICENCES - GENERAL			
12020119	FISHING PERMITS	250,000		125,000
12020122	PRODUCE BUYING LICENCES	70,000	68,100	80,300
12020127	TRACTOR HIRING SERVICES	15,000,000	0	7,500,000
12020446	AGRICULTURAL/VETERINARY SERVICE FEES	2,500	93,100	94,350
	SUB-TOTAL	15,322,500	161,200	7,799,650

MDA:MINISTRY OF HEALTH ADMIN CODE: 052100100100

	0		,,,,,,,,,,,,,,,,,,,,,,,,,,,,,,,,,,,,,,	001100100
Economic Code	Description	Approved Estimates 2020	Actual Collection Jan - May 2020	Approved Revised Estimates 2020
		N	N	N
1202	NON-TAX REVENUE			
120201	LICENCES - GENERAL			
12020134	PATENT MEDICINE & DRUG STORES LICENCES	2,000,000		1,000,000
12020136	HEALTH FACILITIES LICENCES	3,000,000		1,500,000
	TRADITIONAL MEDICINE PRACTITIONERS LICENCES	100,000		50,000
	SUB-TOTAL	5,100,000	0	2,550,000

MDA: MINISTRY OF RELIGIOUS AFFAIRS AND SOCIAL DEVELOPMENT

ADMIN CODE:

015400100100

Economic Code	Description	Approved Estimates 2020	Actual Collection Jan - May 2020	Approved Revised Estimates 2020
Couc		N	N N	**
120201	LICENCES - GENERAL			
12020131	CINEMATOGRAPY LICENSES	5,000,000		2,500,000
	SUB-TOTAL	5,000,000	0	2,500,000

BAUCHI STATE OF NIGERIA APPROVED REVISED ESTIMATES 2020 RECURRENT REVENUE DETAILS LICENCES

MDA:MINISTRY OF INFORMATION AND COMMUNICATION

ADMIN CODE: 012300100100

Economic Code	Description	Approved Estimates 2020	Actual Collection Jan - May 2020	Approved Revised Estimates 2020
		N	N	N
120201	LICENCE GENERAL			
12020113	BRICKMAKING, etc, LICENCE.	500,000		250,000
	SUB-TOTAL	500,000	0	250,000
	TOTAL - LICENCES	170,922,500	18,706,838	103,639,288

MDA: BOARD	OF INTERNAL REVENUE		ADMIN CODE:	022000800100
Economic Code	Description	Approved Estimates 2020	Actual Collection Jan - May 2020	Approved Revised Estimates 2020
		N	Ħ	N
120204	FEES - GENERAL			
12020409	WEIGHTS & MEASURE FEES			
12020434	MOTOR VEHICLE REGISTRATION FEES	50,000,000	56,140,312	50,430,800
12020437	DEEDS/STAMP DUTY REGISTRATION FEES		1,951,925	1,951,925
12020448	DEVELOPMENT LEVIES	15,000,000	314,100	7,814,100
	SUB-TOTAL	65,000,000	58,406,337	60,196,825

MDA: MINIS	TRY OF AGRICULTURE AND RURAL DEVELOPMENT		ADMIN CODE:	021500100100
Economic	Description	Approved	Actual Collection	Approved Revised
Code	Description	Estimates 2020	Jan - May 2020	Estimates 2020
		N	N	Ħ
120204	FEES - GENERAL			
12020451	timber & forest fees	0	23,700	0
12020446	agricultural/vetinary services fees	0	539,000	316,700
	SUB-TOTAL	0	562,700	316,700

MDA: GAL	AMBI RANCHING COMPANY		ADMIN CODE:	021500400100
Economic Code	Description	Approved Estimates 2020	Actual Collection Jan - May 2020	Approved Revised Estimates 2020
		Ħ	*	Ħ
120204	FEES - GENEDAL			

12020446 agricultural/vetinary services fees

SUB-TOTAL

0

100,000

100,000

50,000

50,000

BAUCHI STATE OF NIGERIA APPROVED REVISED ESTIMATES 2020 RECURRENT REVENUE DETAILS FEES

MDA: MINSTRY OF COMMERCE AND INDUSTRY ADMIN CODE: 022200100100 **Economic Approved Approved Revised Actual Collection Description** Code **Estimates 2020** Jan - May 2020 **Estimates 2020** N Ħ Ħ 120204 FEES - GENERAL 12020449 BUSINESS/TRADE OPERATING FEES 2,590,000 5,000,000 102,000 12020449 BUSINESS/TRADE OPERATING FEES **SUB-TOTAL** 5,000,000 102,000 2,590,000

MDA: M	INISTRY OF EDUCATION		ADMIN CODE:	051700100100
Economic Code	Description	Approved Estimates 2020	Actual Collection Jan - May 2020	Approved Revised Estimates 2020
		N	Ħ	N
120204	FEES - GENERAL			
12020450	INSPECTION FEES	12,000,000		6,000,000
12020453	APPLICATIONS FEES	1,000,000	304,000	690,000
	SUB-TOTAL	13,000,000	304,000	6,690,000

MDA: MI	NISTRY OF JUSTICE		ADMIN CODE:	032600100100
Economic Code	Description	Approved Estimates 2020	Actual Collection Jan - May 2020	Approved Revised Estimates 2020
		N	Ħ	Ħ
120204	FEES - GENERAL			
12020417	CONTRACTOR REGISTRATION FEES	40,000,000		20,000,000
	SUB-TOTAL	40,000,000	0	20,000,000

MDA: STAT	E DEVELOPMENT BOARD		ADMIN CODE:	023400200100
Economic Code	Description	Approved Estimates 2020	Actual Collection Jan - May 2020	Approved Revised Estimates 2020
		N	#	#
120204	FEES - GENERAL			
12020427	TENDER FEES	1,000,000		500,000
12020438	SURVEY/ PLANNING/ BUILDING FEES	9,000,000	810,800	4,500,000
	SUB-TOTAL	10,000,000	810,800	5,000,000

MDA: MIN	NISTRY OF WORKS AND TRANSPORT		ADMIN CODE:	023400100100
Economic Code	Description	Approved Estimates 2020	Actual Collection Jan - May 2020	Approved Revised Estimates 2020
		N	N	N
120204	FEES - GENERAL			
12020415	Trade Testing Fees	1,210,000	20,000	605,000
12020450	Road Worthness	35,000,000	2,641,800	20,118,800
12020452	School/Tuition/Examiniation fees	2,420,000	136,200	1,325,200
12020453	Application Fees	5,500,000	0	2,750,000
12020704	Inspection fees	10,000,000	0	5,000,000
12020454	Parking Fees	2,420,000		1,210,000
	SUB-TOTAL	56,550,000	2,798,000	31,009,000

MDA: MIN	ISTRY OF YOUTH AND SPORTS		ADMIN CODE:	053900100100
Economic Code	Description	Approved Estimates 2020	Actual Collection Jan - May 2020	Approved Revised Estimates 2020
		N	N	Ħ
120204	FEES - GENERAL			
12020442	Association Fees, Clubs & Association	700,000	1,934,500	2,280,000
12020452	School/tuition/Examination Fees	0		0
12020480	Transfer Fees for Players	0		0
	SUB-TOTAL	700,000	1,934,500	2,280,000

BAUCHI STATE OF NIGERIA APPROVED REVISED ESTIMATES 2020 RECURRENT REVENUE DETAILS FEES

MDA:BASEPA **ADMIN CODE:** 025600200100 **Economic Approved Actual Collection Approved Revised Description** Code **Estimates 2020 Estimates 2020** Jan - May 2020 Ħ Ħ Ħ 120204 FEES - GENERAL 250,000 12020450 INSPECTION FEES 500,000 **SUB-TOTAL** 500,000 0 250,000

MDA:OFFICE (OF THE AUDITOR GENERAL LOCAL GOVERNMENT		ADMIN CODE:	014000200100
Economic	Decemention	Approved	Actual Collection	Approved Revised
Code	Description	Estimates 2020	Jan - May 2020	Estimates 2020
		N	N	*
120204	FEES - GENERAL			
12020449	BUSINESS/TRADE OPERATING FEES	500,000		250,000
	SUB-TOTAL	500,000	0	250,000

MDA:THE JUD	ICIARY		ADMIN CODE:	032605100100
Economic Code	Description	Approved Estimates 2020	Actual Collection Jan - May 2020	Approved Revised Estimates 2020
		N	Ħ	Ħ
120204	FEES - GENERAL			
12020401	COURT FEES	28,000,000	1,923,250	15,671,770
12020418	MARRIAGE/ DIVORCE FEES	100,000		50,000
	SUB-TOTAL	28,100,000	1,923,250	15,721,770

MDA:SHARIA COURT OF APPEAL ADMIN CODE: 032605300100

Economic Code	Description	Approved Estimates 2020	Actual Collection Jan - May 2020	Approved Revised Estimates 2020
		N	Ħ	N
120204	FEES - GENERAL			
12020401	COURT FEES	10,000,000	1,472,480	6,299,480
	SUB-TOTAL	10,000,000	1,472,480	6,299,480

BAUCHI STATE OF NIGERIA APPROVED REVISED ESTIMATES 2020 RECURRENT REVENUE DETAILS FEES

MDA: GOVERNOR'S OFFICE ADMIN CODE: 011101300100

Economic Code	Description	Approved Estimates 2020	Actual Collection Jan - May 2020	Approved Revised Estimates 2020
		N	N	N
120204	FEES - GENERAL			
12020417	CONTRACTOR REGISTRATION FEES	6,600,000	2,070,000	5,370,000
	SUB-TOTAL	6,600,000	2,070,000	5,370,000

MDA:	AMINU SALEH COLLEGE OF EDUCATION, AZARE		ADMIN CODE:	051706600100
Economic Code	Description	Approved Estimates 2020	Actual Collection Jan - May 2020	Approved Revised Estimates 2020
		N	N	N
120204	FEES - GENERAL			
12020452	SCHOOL/ TUITION/ EXAMINATION FEES - UNDERGRADUATE	26,925,000	80,000	13,462,500
12020452	SCHOOL/ TUITION/ EXAMINATION FEES - OTHERS	0		0
12020453	Applications Fees	53,379,000		26,689,500
12020457	AFFILIATION CHARGES	5,190,000		2,595,000
	SUB-TOTAL	85,494,000	80,000	42,747,000

MDA:ABUBAK	AR TATARI ALI POLYTECHNIC		ADMIN CODE:	051701800100
Economic Code	Description	Approved Estimates 2020	Actual Collection Jan - May 2020	Approved Revised Estimates 2020
		N	N	N
120204	FEES - GENERAL			
12020452	SCHOOL/ TUITION/ EXAMINATION FEES	190,000,000		95,000,000
12020453	APPLICATION FEES	20,000,000		10,000,000
	SUB-TOTAL	210,000,000	0	105,000,000

MDA:BAUCHI	STATE UNIVERSITY		ADMIN CODE:	051701800100
Economic Code	Description	Approved Estimates 2020	Actual Collection Jan - May 2020	Approved Revised Estimates 2020
		N	N	×
120204	FEES - GENERAL			
12020452	SCHOOL/ TUITION/ EXAMINATION FEES	207,500,000		103,750,000
12020453	APPLICATION FEES	12,000,000		6,000,000
	SUB-TOTAL	219,500,000	0	109,750,000

MDA:COLLEGE	OF AGRICULTURE AND RURAL DEVELOPMENT		ADMIN CODE:	021500100100
Economic Code	Description	Approved Estimates 2020	Actual Collection Jan - May 2020	Approved Revised Estimates 2020
		N	*	Ħ
120204	FEES - GENERAL			
12020452	SCHOOL / TUITION/ EXAMINATION FEES	38,026,200		19,013,100
12020453	APPLICATION FEES	3,165,000		1,582,500
	MISCELLANEOUS/OTHERS	6,543,750		3,271,875
	SUB-TOTAL	47,734,950	0	23,867,475

MDA: CLIS MISAU *ADMIN CODE:* 051706800100

Economic Code	Description	Approved Estimates 2020	Actual Collection Jan - May 2020	Approved Revised Estimates 2020
		N	N	N
120204	FEES - GENERAL			
12020452	SCHOOL/ TUITION/ EXAMINATION FEES	104,000,000		52,000,000
12020453	APPLICATION FEES	3,000,000		1,500,000
	SUB-TOTAL	107,000,000	0	53,500,000

BAUCHI STATE OF NIGERIA APPROVED REVISED ESTIMATES 2020 RECURRENT REVENUE DETAILS FEES

MDA: ADAMU TAFAWA BALEWA COLLEGE OF EDUCATION KANGERE ADMIN CODE: 051706700100

Economic Code	Description	Approved Estimates 2020	Actual Collection Jan - May 2020	Approved Revised Estimates 2020
120204	FEES - GENERAL			
12020452	SCHOOL/ TUITION/ EXAMINATION FEES	150,000,000	500,000	75,500,000
12020453	APPLICATION FEES	13,500,000		6,750,000
	SUB-TOTAL	163,500,000	500,000	82,250,000

MDA: SPECIA	L SCHOOLS MANAGEMENT BOARD		ADMIN CODE:	051706500100
Economic Code	Description	Approved Estimates 2020	Actual Collection Jan - May 2020	Approved Revised Estimates 2020
		N	Ħ	Ħ
120204	FEES - GENERAL			
12020453	APPLICATION FEES	100,000		50,000
	SUB-TOTAL	100,000	0	50,000

MDA:	COLLEGE OF NURSING AND MIDWIFERY		ADMIN CODE	052110400100
Economic Code	Description	Approved Estimates 2020	Actual Collection Jan - May 2020	Approved Revised Estimates 2020
		N	*	N
120204	FEES - GENERAL			
12020452	School Tuition/Registration fees	3,150,000	2,108,000	3,671,500
12020456	Acceptance fees	150,000	0	75,000
12020453	Application fees	8,000,000	439,450	4,439,450
	SUB-TOTAL	11,300,000	2,547,450	8,185,950

MDA:	COLLEGE OF HEALTH TECHNOLOGY NINGI		ADMIN CODE	052110600100
Economic Code	Description	Approved Estimates 2020	Actual Collection Jan - May 2020	Approved Revised Estimates 2020
		N	N	N
120204	FEES - GENERAL			
12020424	APPLICATION FEES	5,000,000		2,500,000
12020452	SCHOOL/ TUITION/ EXAMINATION FEES	30,000,000		15,000,000
	SUB-TOTAL	35,000,000	0	17,500,000

MDA: MINIST	RY OF POWER, SCIENCE AND TECHNOLOGY		ADMIN CODE	022800100100
Economic Code	Description	Approved Estimates 2020	Actual Collection Jan - May 2020	Approved Revised Estimates 2020
		N	N	N
120204	FEES - GENERAL			
12020431	Environmental Impact Assessment Fees (EIA)	100,000		50,000
	SUB-TOTAL	100,000	0	50,000

MDA:	MINISTRY OF RELIGIOUS AFFAIRS AND SOCIAL DEVELOPMENT		ADMIN CODE	015400100100
Economic Code	Description	Approved Estimates 2020	Actual Collection Jan - May 2020	Approved Revised Estimates 2020
		N	*	N
120204	FEES - GENERAL			
12020452	School/tuition/examination	3,000,000		1,500,000
	SUB-TOTAL	3,000,000	0	1,500,000

MDA:	OFFICE OF AUDITOR GENERAL FOR LOCAL GOVERNMENT		ADMIN CODE	014000200100
Economic Code	Description	Approved Estimates 2020	Actual Collection Jan - May 2020	Approved Revised Estimates 2020
		*	*	N
120204	FEES - GENERAL			
12020449	business/Trade Operating fees	400,000		200,000
	SUB-TOTAL	400,000	0	200,000

MDA:	MUSLIMS PILGRIMS WELFARE BOARD	<u></u>	ADMIN CODE	015400300100
Economic Code	Description	Approved Estimates 2020	Actual Collection Jan - May 2020	Approved Revised Estimates 2020
		N	N	×
120204	FEES - GENERAL			
	SCHOOL TUITION/REGISTRATION/EXAMINATION FEES-			
12020455	POSTGRADUATE	100,000		50,000
	SUB-TOTAL	100,000	0	50,000

MDA:	MIN OF COOPERATIVES AND SME DEVELOPMENT		ADMIN CODE	022205100100
Economic Code	Description	Approved Estimates 2020	Actual Collection Jan - May 2020	Approved Revised Estimates 2020
		N	#	N
120204	FEES - GENERAL			
12020453	Registration Fees	900,000		450,000
12021302	Audit Fees	300,000	30,000	180,000
	SUB-TOTAL	1,200,000	30,000	630,000

MDA:	MINISTRY OF LANDS AND SURVEY	_	ADMIN CODE	026000100100
Economic Code	Description	Approved Estimates 2020	Actual Collection Jan - May 2020	Approved Revised Estimates 2020
		N	N	×
120204	FEES - GENERAL			
12020480	Grant of C of O (Preparation)	10,000,000		5,000,000
12020481	Grand Rent	5,000,000		2,500,000
12020482	Registration Fess (C of O)	5,000,000		2,500,000
12020437	DEEDS REGISTRATION FEES	15,000,000		7,500,000
12020438	SURVEY/PLANNING/BUILDING FEES	21,000,000		10,500,00
12020440	AGENCY FEES VENDORS	20,000,000		10,000,00
12020450	INSPECTION FEES	5000000		2,500,00
12020459	RIGHT OF OCCUPANCY FEES	5000000		2,500,00
12020483	APPLICATION FEES	16,000,000		8,000,00
12020484	RIGHT OF OCCUPANCY FEES	5,000,000		2,500,00
	SUB-TOTAL	107,000,000	0	53,500,000
	TOTAL - FEES	1,227,478,950	73,541,517	654,804,200

MDA: BO	OARD OF INTERNAL REVENUE		ADMIN CODE:	022000800100
Economic Code	Description	Approved Estimates 2020	Actual Collection Jan - May 2020	Approved Revised Estimates 2020
		N	N	Ħ
120205	SALES - GENERAL			
12020501	FINES/PENALTIES	25,000,000		12,500,000
	SUB-TOTAL	25,000,000	0	12,500,000

BAUCHI STATE OF NIGERIA APPROVED REVISED ESTIMATES 2020 RECURRENT REVENUE DETAILS FINES

MDA:BASEPA ADMIN CODE: 025600200100 **Economic Approved Revised Approved Actual Collection Description** Code **Estimates 2020 Estimates 2020** Jan - May 2020 Ħ Ħ Ħ 120205 FINES - GENERAL 12020501 FINES / PENALTIES 1,000,000 500,000 12020502 COURT FINES 35,700 285,700 500,000 **SUB-TOTAL** 1,500,000 35,700 785,700

THE JUDICIARY MDA: **ADMIN CODE:** 032605100100 **Economic Approved Actual Collection Approved Revised Description** Code **Estimates 2020** Jan - May 2020 **Estimates 2020** Ħ Ħ Ħ 120205 FINES - GENERAL 12020501 FINES/PENALTIES 10,000,000 154,300 5,154,300

10,000,000

154,300

5,154,300

SUB-TOTAL

BAUCHI STATE OF NIGERIA APPROVED REVISED ESTIMATES 2020 RECURRENT REVENUE DETAILS FINES

MDA: SHARIA COURT OF APPEAL **ADMIN CODE:** 032605300100 **Economic Approved Approved Revised Actual Collection Description** Code **Estimates 2020 Estimates 2020** Jan - May 2020 Ħ Ħ Ħ 120205 FINES - GENERAL 12020501 FINES/PENALTIES 10,000,000 2,369,410 7,194,410 **SUB-TOTAL** 10,000,000 2,369,410 7,194,410 **TOTAL - FINES** 46,500,000 2,559,410 25,634,410

MDA: OFFICE OF THE ACCOUNTANT GENERAL ADMIN CODE: 022000700100

Economic Code	Description	Approved Estimates 2020	Actual Collection Jan - May 2020	Approved Revised Estimates 2020
120206	SALES - GENERAL			
12020604	SALES OF STORES/SCRAPS/UNSERVICABLE ITEMS	5,574,600	913,550	3,023,350
12020614	Sales of Government buildings	0		0
	SUB-TOTAL	5,574,600	913,550	3,023,350

BAUCHI STATE OF NIGERIA APPROVED REVISED ESTIMATES 2020 RECURRENT REVENUE DETAILS SALES

MDA: MINISTRY OF AGRICULTURE AND RURAL DEVELOPMENT ADMIN CODE: 021500100100

Economic Code	Description	Approved Estimates 2020	Actual Collection Jan - May 2020	Approved Revised Estimates 2020
		N	#	N
120206	SALES - GENERAL			
12020608	SALES OF IMPROVED SEEDS/CHEMICALS (Fertilizer Sales)	500,000,000	17,950	250,017,950
12020609	PROCEEDS FROM SALES OF FARM PRODUCE			0
12020611	PROCEEDS FROM SALES OF GOVT. VEHICLES	15,000,000		7,500,000
12020605	SALES OF FINGERLINGS	0		0
	SUB-TOTAL	515,000,000	17,950	257,517,950

MDA: GALAMBI RANCHING COMPANY ADMIN CODE: 021500400100

Economic Code	Description	Approved Estimates 2020	Actual Collection Jan - May 2020	Approved Revised Estimates 2020
		N	₩	N
120206	SALES - GENERAL			
12020609	PROCEEDS FROM SALES OF FARM PRODUCE			0
	SUB-TOTAL	0	0	0

BAUCHI STATE OF NIGERIA APPROVED REVISED ESTIMATES 2020 RECURRENT REVENUE DETAILS SALES

MDA:MINISTRY OF WORKS AND TRANSPORT ADMIN CODE: 023400100100

Economic Code	Description	Approved Estimates 2020	Actual Collection Jan - May 2020	Approved Revised Estimates 2020
		N	Ħ	Ħ
120206	SALES - GENERAL			
12020606	SALES OF BILLS OF ENTRIES/APPLICATION FORMS	1,210,000		605,000
12020704	EARNINGS FROM THE USE OF GOVT. VEHICLES			0
	SUB-TOTAL	1,210,000	0	605,000

IDA:CIVIL SERVICE COMMISSION		ADMIN CODE:	011101300500	
Economic Code	Description	Approved Estimates 2020	Actual Collection Jan - May 2020	Approved Revised Estimates 2020
		N	#	Ħ
120206	SALES - GENERAL			
12020601	SALES OF JOURNAL & PUBLICATIONS	0		0
12020601	Sales of Gazettes	0		0
12020606	SALES OF BILLS OF ENTRIES/APPLICATION FORMS	500,000		250,000
	SUB-TOTAL	500,000	0	250,000

BAUCHI STATE OF NIGERIA APPROVED REVISED ESTIMATES 2020 RECURRENT REVENUE DETAILS SALES

MDA:TEACHERS SERVICE COMMISSION ADMIN CODE: 051705400100 **Economic Approved Actual Collection Approved Revised Description** Code Estimates 2020 **Estimates 2020** Jan - May 2020 Ħ N Ħ 120206 SALES - GENERAL 12020606 SALES OF BILLS OF ENTRIES/APPLICATION FORMS 750,000 1,500,000 **SUB-TOTAL** 1,500,000 0 0

MDA:BASIEC			ADMIN CODE:	011101300700
Economic Code	Description	Approved Estimates 2020	Actual Collection Jan - May 2020	Approved Revised Estimates 2020
		Ħ	N	N
120206	SALES - GENERAL			
12020606	SALES OF BILLS OF ENTRIES/APPLICATION FORMS	2,000,000		1,000,000
	SUB-TOTAL	2,000,000	0	1,000,000

MDA:HOUSE C	1DA:HOUSE OF ASSEMBLY SERVICE COMMISSION		ADMIN CODE:	101200400100
Economic Code	Description	Approved Estimates 2020	Actual Collection Jan - May 2020	Approved Revised Estimates 2020
		N	Ħ	Ħ
120206	SALES - GENERAL			
12020606	Sales of Application Forms for Employment	2,000,000		1,000,000
12020616	Sales of Application Forms for Transfer of Service	500,000		250,000
12020616	Sales of Annual Performance Evaluation Report (APERS)	2,000,000		1,000,000
	SUB-TOTAL	4,500,000	0	2,250,000

MDA:BAUCHI STATE SCHOLARSHIP BOARD

ADMIN CODE:

051705600100

Economic Code	Description	Approved Estimates 2020	Actual Collection Jan - May 2020	Approved Revised Estimates 2020
		N	N	N
120206	SALES - GENERAL			
12020606	SALES OF BILLS OF ENTRIES/APPLICATION FORMS	200,000		100,000
	SUB-TOTAL	200,000	0	100,000

BAUCHI STATE OF NIGERIA APPROVED REVISED ESTIMATES 2020 RECURRENT REVENUE DETAILS SALES

MDA:JUDICIAL SERVICE COMMISSION ADMIN CODE: 031801100100

Economic Code	Description	Approved Estimates 2020	Actual Collection Jan - May 2020	Approved Revised Estimates 2020
		N	N	N
120206	SALES - GENERAL			
12020606	SALES OF BILLS OF ENTRIES/APPLICATION FORMS	300,000	83,700	233,700
	SUB-TOTAL	300,000	83,700	233,700

MDA:	STATE UNIVERSAL BASIC EDUCATION		ADMIN CODE	051700300100
Economic Code	Description	Approved Estimates 2020	Actual Collection Jan - May 2020	Approved Revised Estimates 2020
		N	N	N
120206	SALES - GENERAL			
12020606	SALES OF BILLS OF ENTRIES/APPLICATION FORMS	30,000,000		15,000,000
	SUB-TOTAL	30,000,000	0	15,000,000

MDA: MINIST	RY OF INFORMATION AND COMMUNICATION		ADMIN CODE	012300100100
Economic Code	Description	Approved Estimates 2020	Actual Collection Jan - May 2020	Approved Revised Estimates 2020
		N	N	N
120206	SALES - GENERAL			
	SALES OF OTHER GOVERNMENT PANAPHARELIA (FLAGS,			
12020621	PORTRAIT, ART WORK ETC	200,000		100,000
_	SUB-TOTAL	200,000	0	100,000

MDA: MINIS	IDA: MINISTRY OF CULTURE AND TOURISM		ADMIN CODE	013600100100
Economic Code	Description	Approved Estimates 2020	Actual Collection Jan - May 2020	Approved Revised Estimates 2020
		Ħ	N	N
120206	SALES - GENERAL			
12020620	SALES OF OTHER GOVERNMENT PROPERTIES (SUMU ANIMALS)	50,000,000		25,000,000
	SALES OF OTHER GOVERNMENT PANAPHARELIA (FLAGS, PORTRAIT, ART WORK ETC	200,000		100,000
	SUB-TOTAL	50,200,000	O	25,100,000

MDA:	LOCAL GOVERNMENT SERVICE COMMISSION		ADMIN CODE	011101300600
Economic Code	Description	Approved Estimates 2020	Actual Collection Jan - May 2020	Approved Revised Estimates 2020
		N	N	N
120206	SALES - GENERAL			
12020606	SALES OF BILLS OF ENTRIES/APPLICATION FORMS	200,000		100,000
	SUB-TOTAL	200,000	0	100,000
	TOTAL - SALES	611,384,600	1,015,200	305,280,000

MDA: BOARD OF INTERNAL REVENUE ADMIN CODE: 022000800100

Economic Code	Description	Approved Estimates 2020	Actual Collection Jan - May 2020	Approved Revised Estimates 2020
		N	N	N
120207	EARNINGS -GENERAL			
12020711	EARNINGS FROM COMMERCIAL ACTIVITIES	0		0
	SUB-TOTAL	0	0	0

MDA:	MINISTRY OF COMMERCE AND INDUSTRY		ADMIN CODE:	022200100100
Economic Code	Description	Approved Estimates 2020	Actual Collection Jan - May 2020	Approved Revised Estimates 2020
		N	N	N
120207	EARNINGS -GENERAL			
12020711	EARNINGS FROM COMMERCIAL ACTIVITIES			
	Yankari Transport Company	356,608,315		178,304,158
	Bauchi Fertilizer Company	56,000,000		28,000,000
	Bauchi Investment Corporation	15,000,000		7,500,000
	Wikki Hotels and Tours	10,000,000		5,000,000
	Galambi Ranching Company	2,000,000		1,000,000
	Bauchi Meat Product Company	15,000,000		7,500,000
	Alind Nigeria Limited	4,000,000		2,000,000
	Zaranda Hotels	50,000,000		25,000,000
	Bauchi Furniture Company	3,000,000		1,500,000
	Destination Hotel	5,400,000		2,700,000
	Bauchi Recycling Plant	2,000,000		1,000,000
	Yankari Loans and Savings Ltd.	0		C
	SUB-TOTAL	519,008,315	0	259,504,158

MDA: STATE DEVELOPMENT BOARD ADMIN CODE: 023400200100

Economic Code	Description	Approved Estimates 2020	Actual Collection Jan - May 2020	Approved Revised Estimates 2020
		N	N	N
120207	EARNINGS -GENERAL			
12020703	EARNINGS FROM HIRE OF PLANTS & EQUIPMENT	0		0
12020711	EARNINGS FROM COMMERCIAL ACTIVITIES	10,000,000	80,720	5,080,720
	SUB-TOTAL	10,000,000	80,720	5,080,720

ADMIN CODE:

3,000,000

196,000

053900300100

1,696,000

MDA: SPORT COUNCIL

MDA. SPORT	COUNCIL		ADMIN CODE.	033900300100
Economic Code	Description	Approved Estimates 2020	Actual Collection Jan - May 2020	Approved Revised Estimates 2020
		N	N	*
120207	EARNINGS -GENERAL			
12020705	EARNINGS FROM THE USE OF GOVT. HALLS	3,000,000	196.000	1.696.000

SUB-TOTAL

BAUCHI STATE OF NIGERIA APPROVED REVISED ESTIMATES 2020 RECURRENT REVENUE DETAILS EARNINGS

MDA: BASEPA **ADMIN CODE:** 025600200100 **Economic Approved Actual Collection Approved Revised Description** Code **Estimates 2020** Jan - May 2020 **Estimates 2020** Ħ Ħ Ħ 120207 EARNINGS -GENERAL 12020701 EARNINGS FROM CONSULTANCY SERVICES 500,000 250,000 12020703 EARNINGS FROM HIRE OF PLANTS & EQUIPMENT 164,240 300,000 14,240 **SUB-TOTAL** 800,000 14,240 414,240

MDA: BATV *ADMIN CODE:* 012300200100

Economic Code	Description	Approved Estimates 2020	Actual Collection Jan - May 2020	Approved Revised Estimates 2020
		N	N	N
120207	EARNINGS -GENERAL			
12020711	EARNINGS FROM COMMERCIAL ACTIVITIES	22,000,000		11,000,000
	SUB-TOTAL	22,000,000	0	11,000,000

BAUCHI STATE OF NIGERIA APPROVED REVISED ESTIMATES 2020 RECURRENT REVENUE DETAILS EARNINGS

MDA: BRC *ADMIN CODE:* 012300300100

Economic Code	Description	Approved Estimates 2020	Actual Collection Jan - May 2020	Approved Revised Estimates 2020
		N	Ħ	Ħ
120207	EARNINGS -GENERAL			
12020711	EARNINGS FROM COMMERCIAL ACTIVITIES	35,000,000		17,500,000
	SUB-TOTAL	35,000,000	0	17,500,000

MDA: COLLEGE OF AGRICULTURE ADMIN CODE: 021500700100

Economic Code	Description	Approved Estimates 2020	Actual Collection Jan - May 2020	Approved Revised Estimates 2020
		N	N	Ħ
120207	EARNINGS -GENERAL			
12020711	EARNINGS FROM COMMERCIAL ACTIVITIES	200,000		100,000
	SUB-TOTAL	200,000	0	100,000

BAUCHI STATE OF NIGERIA APPROVED REVISED ESTIMATES 2020 RECURRENT REVENUE DETAILS EARNINGS

MDA: CLIS MISAU *ADMIN CODE:* 051706800100

Economic Code	Description	Approved Estimates 2020	Actual Collection Jan - May 2020	Approved Revised Estimates 2020
		N	N	N
120207	EARNINGS -GENERAL			
12020711	EARNINGS FROM COMMERCIAL ACTIVITIES	1,000,000		500,000
	SUB-TOTAL	1,000,000	0	500,000

MDA:	BAUCHI STATE WATER BOARD		ADMIN CODE:	025200200100
Economic Code	Description	Approved Estimates 2020	Actual Collection Jan - May 2020	Approved Revised Estimates 2020
		N	Ħ	N
120207	EARNINGS -GENERAL			
12020711	EARNINGS FROM COMMERCIAL ACTIVITIES	120,000,000		60,000,000
	SUB-TOTAL	120,000,000	0	60,000,000

MDA:	BACYWORD		ADMIN CODE:	053900200100
Economic Code	Description	Approved Estimates 2020	Actual Collection Jan - May 2020	Approved Revised Estimates 2020
		N	N	Ħ
120207	EARNINGS -GENERAL			
12020711	EARNINGS FROM COMMERCIAL ACTIVITIES	0		0
	SUB-TOTAL	0	0	0

MDA:	COLLEGE OF NURSING AND MIDWIFERY		ADMIN CODE	052110400100
Economic Code	Description	Approved Estimates 2020	Actual Collection Jan - May 2020	Approved Revised Estimates 2020
		N	*	N
120207	EARNINGS -GENERAL			
12020710	EARNINGS FROM GUEST HOUSES	1,000,000		500,000
	SUB-TOTAL	1,000,000	0	500,000

BAUCHI STATE OF NIGERIA APPROVED REVISED ESTIMATES 2020 RECURRENT REVENUE DETAILS EARNINGS

MDA: MINIST	RY OF INFORMATION AND COMMUNICATION		ADMIN CODE:	012300100100
Economic Code	Description	Approved Estimates 2020	Actual Collection Jan - May 2020	Approved Revised Estimates 2020
		N	*	#
120207	EARNINGS -GENERAL			
12020711	EARNINGS FROM COMMERCIAL ACTIVITIES	500,000		250,000
	SUB-TOTAL	500,000	0	250,000

MDA: GALAMBI RANCHING COMPANY ADMIN CODE: 021500400100

Economic Code	Description	Approved Estimates 2020	Actual Collection Jan - May 2020	Approved Revised Estimates 2020
		×	×	N
120207	EARNINGS -GENERAL			
12020711	EARNINGS FROM COMMERCIAL ACTIVITIES	200,000		100,000
	SUB-TOTAL	200,000	0	100,000

BAUCHI STATE OF NIGERIA APPROVED REVISED ESTIMATES 2020 RECURRENT REVENUE DETAILS EARNINGS

MDA: MINISTRY OF CULTURE AND TOURISM

ADMIN CODE: 013600100100

Economic Code	Description	Approved Estimates 2020	Actual Collection Jan - May 2020	Approved Revised Estimates 2020
		N	*	*
120207	EARNINGS -GENERAL			
12020705	EARNING FROM USE OF GOVERNMENT HALLS	1,000,000		500,000
12020709	EARNINGS FROM TOURISM/CULTURE/ARTS CENTRES	38,330,000		19,165,000
	SUB-TOTAL	39,330,000	0	19,665,000

MDA:	AMINU SALEH COLLEGE OF EDUCATION, AZARE		ADMIN CODE:	051706600100
Economic Code	Description	Approved Estimates 2020	Actual Collection Jan - May 2020	Approved Revised Estimates 2020
		N	N	Ħ
120207	EARNINGS -GENERAL			
12020711	EARNINGS FROM COMMERCIAL ACTIVITIES	164,199,500		82,099,750
	SUB-TOTAL	164,199,500	0	82,099,750

MDA: ABUBAI	KAR TATARI ALI POLYTECHNIC		ADMIN CODE:	051701800100
Economic Code	Description	Approved Estimates 2020	Actual Collection Jan - May 2020	Approved Revised Estimates 2020
		N	Ħ	N
120207	EARNINGS -GENERAL			
12020701	EARNINGS FROM CONSULTANCY SERVICES	20,000,000		10,000,000
12020707	EARNINGS FROM MEDICAL SERVICES	180,000		90,000
12020711	EARNINGS FROM COMMERCIAL SERVICES	2,000,000		1,000,000
	SUB-TOTAL	22,180,000	0	11,090,000

DRUGS AND MEDICAL CONSUMABLES MANAGEMENT

MDA: **AGENCY ADMIN CODE** 052111300100 **Economic Description Approved Actual Collection Approved Revised** Code **Estimates 2020** Jan - May 2020 **Estimates 2020** Ħ Ħ Ħ 120207 EARNINGS -GENERAL 12020711 EARNINGS FROM COMMERCIAL ACTIVITIES 30,000,000 15,000,000 30,000,000 15,000,000 **SUB-TOTAL** 0 **TOTAL - EARNINGS** 968,417,815 290,960 484,499,868

BAUCHI STATE OF NIGERIA APPROVED REVISED ESTIMATES 2020 RECURRENT REVENUE DETAILS RENT ON GOVERNMENT BUILDINGS

MDA: OFFICE OF THE ACCOUNTANT GENERAL ADMIN CODE: 022000700100

Economic Code	Description	Approved Estimates 2020	Actual Collection Jan - May 2020	Approved Revised Estimates 2020
		N	N	N
120208	RENT ON GOVERNMENT BUILDINGS - GENERAL			
12020801	RENT ON GOVT.QUARTERS	6,313,196	27,438,268	29,840,613
	SUB-TOTAL	6,313,196	27,438,268	29,840,613

BAUCHI STATE OF NIGERIA APPROVED REVISED ESTIMATES 2020 RECURRENT REVENUE DETAILS RENT ON GOVERNMENT BUILDINGS

MDA: MINISTRY OF AGRICULTURE AND RURAL DEVELOPMENT ADMIN CODE: 021500100100

Economic Code	Description	Approved Estimates 2020	Actual Collection Jan - May 2020	Approved Revised Estimates 2020
		N	N	N
120209	RENT ON GOVERNMENT BUILDINGS - GENERAL			
12020803	RENT ON GOVT BUILDINGS	200,000		100,000
	SUB-TOTAL	200,000	0	100,000

BAUCHI STATE OF NIGERIA APPROVED REVISED ESTIMATES 2020 RECURRENT REVENUE DETAILS RENT ON GOVERNMENT BUILDINGS

1DA:MINISTF	RY OF TOURISM AND CULTURE		ADMIN CODE:	013600100100
Economic Code	Description	Approved Estimates 2020	Actual Collection Jan - May 2020	Approved Revised Estimates 2020
		N	Ħ	N
120209	RENT ON GOVERNMENT BUILDINGS - GENERAL			
12020803	RENT ON GOVT BUILDINGS	1,000,000		500,000
	SUB-TOTAL	1,000,000	0	500,000

BAUCHI STATE OF NIGERIA APPROVED REVISED ESTIMATES 2020 RECURRENT REVENUE DETAILS RENT ON GOVERNMENT BUILDINGS

MDA:STATE DEVELOPMENT BOARD ADMIN CODE: 023400200100 **Economic Approved Revised Description Approved Actual Collection** Code **Estimates 2020** Jan - May 2020 **Estimates 2020** Ħ Ħ Ħ 120208 RENT ON GOVERNMENT BUILDINGS - GENERAL 12020803 RENT ON GOVT BUILDINGS 3,000,000 1,500,000 **SUB-TOTAL** 3,000,000 0 1,500,000

BAUCHI STATE OF NIGERIA APPROVED REVISED ESTIMATES 2020 RECURRENT REVENUE DETAILS RENT ON GOVERNMENT BUILDINGS

MDA:SPORT COUNCIL ADMIN CODE: 053900300100

Economic Code	Description	Approved Estimates 2020	Actual Collection Jan - May 2020	Approved Revised Estimates 2020
		N	Ħ	N
120208	RENT ON GOVERNMENT BUILDINGS - GENERAL			
12020803	RENT ON GOVT BUILDINGS	3,000,000		1,500,000
	SUB-TOTAL	3,000,000	0	1,500,000
	TOTAL - RENT ON GOVERNMENT BUILDINGS	13,513,196	27,438,268	33,440,613

BAUCHI STATE OF NIGERIA APPROVED REVISED ESTIMATES 2020 RECURRENT REVENUE DETAILS RENT ON LANDS AND OTHERS

MDA: MINISTRY OF AGRICULTURE AND RURAL DEVELOPMENT

SUB-TOTAL

<i>ADMIN CODE:</i> 0215001	00100
----------------------------	-------

0

750,000

110/11111111111111111111111111111111111	RI OI ACRECCETORE AND RORAL DEVELOT FIERT		ADITIN CODE	021300100100
Economic Code	Description	Approved Estimates 2020	Actual Collection Jan - May 2020	Approved Revised Estimates 2020
		N	N	Ħ
120209	RENT ON LAND & OTHERS - GENERAL			
12020905	LEASE RENTAL	500,000		250,000
	SUB-TOTAL	500,000	0	250,000

BAUCHI STATE OF NIGERIA APPROVED REVISED ESTIMATES 2020 RECURRENT REVENUE DETAILS RENT ON LANDS AND OTHERS

MDA: GALAMBI RANCHING COMPANY ADMIN CODE: 021500400100 **Economic Approved Actual Collection Approved Revised Description** Code **Estimates 2020 Estimates 2020** Jan - May 2020 N N Ħ 120209 RENT ON LAND & OTHERS - GENERAL 12020906 RENTS ON GOVT. PROPERTIES 1,500,000 750,000

1,500,000

BAUCHI STATE OF NIGERIA APPROVED REVISED ESTIMATES 2020 RECURRENT REVENUE DETAILS RENT ON LANDS AND OTHERS

MDA:	MINISTRY OF ENVIRONMENT AND HOUSING		ADMIN CODE:	025600100100
Economic Code	Description	Approved Estimates 2020	Actual Collection Jan - May 2020	Approved Revised Estimates 2020
		Ħ	Ħ	Ħ
120209	RENT ON LAND & OTHERS - GENERAL			
12020906	Lease Rental (Lease of Unity Pack to Eagle Sino)	1,000,000		500,000
	SUB-TOTAL	1,000,000	0	500,000

BAUCHI STATE OF NIGERIA APPROVED REVISED ESTIMATES 2020 RECURRENT REVENUE DETAILS RENT ON LANDS AND OTHERS

MDA:	MINISTRY OF LANDS AND SURVEY		ADMIN CODE:	026000100100
Economic Code	Description	Approved Estimates 2020	Actual Collection Jan - May 2020	Approved Revised Estimates 2020
		N	N	Ħ
120209	RENT ON LAND & OTHERS - GENERAL			
12020901	RENT ON GOVT. LAND	25,000,000		12,500,000
	SUB-TOTAL	25,000,000	0	12,500,000
	TOTAL - RENT ON LANDS AND OTHERS	28,000,000	0	14,000,000

MDA: OFFICE OF THE ACCOUNTANT GENERAL ADMIN CODE: 022000700100

Economic Code	Description	Approved Estimates 2020	Actual Collection Jan - May 2020	Approved Revised Estimates 2020
		N	*	Ħ
120210	REPAYMENTS - GENERAL			
12021002	MOTOR VEHICLE ADVANCES	0		
12021006	REFUNDS	1,584,873,991	533,705,551	1,525,224,468
	SUB-TOTAL	1,584,873,991	533,705,551	1,525,224,468
	TOTAL - REPAYMENTS	1,584,873,991	533,705,551	1,525,224,468

MDA: OFFICE OF THE ACCOUNTANT GENERAL ADMIN CODE: 022000700100

Economic Code	Description	Approved Estimates 2020	Actual Collection Jan - May 2020	Approved Revised Estimates 2020
		N	Ħ	Ħ
120211	INVESTMENT INCOME			
12021102	DIVIDEND RECEIVED	470	24,381	235
	SUB-TOTAL	470	24,381	235

BAUCHI STATE OF NIGERIA APPROVED REVISED ESTIMATES 2020 RECURRENT REVENUE DETAILS INVESTMENT INCOME

MDA: MINISTRY OF AGRICULTURE AND RURAL DEVELOPMENT ADMIN CODE: 021500100100 **Economic Approved Actual Collection Approved Revised Description** Code **Estimates 2020 Estimates 2020** Jan - May 2020 Ħ Ħ Ħ 120211 INVESTMENT INCOME 12021103 OTHER INVESTMENT INCOME (CAC LOAN RECOVERY) 0 0 12021103 ANCHOR BORROWERS PROGRAMME 0 0 **SUB-TOTAL** 0 0 0 235 **TOTAL - INVESTMENT INCOME** 470 24,381

MDA: OFFICE OF THE ACCOUNTANT GENERAL ADMIN CODE: 022000700100

Economic Code	Description	Approved Estimates 2020	Actual Collection Jan - May 2020	Approved Revised Estimates 2020
		N	Ħ	Ħ
120212	INTEREST EARNED			
12021210	Bank Interest	168,363,387	181,000,450	100,893,328
12021211	Gains on Forex	1,183,294,931	506,847,977	1,598,495,443
	SUB-TOTAL	1,351,658,318	687,848,427	1,699,388,771
	TOTAL - INTEREST EARNED	1,351,658,318	687,848,427	1,699,388,771

BAUCHI STATE OF NIGERIA APPROVED REVISED ESTIMATES 2020 RECURRENT REVENUE DETAILS RE-IMBURSEMENT

MDA:MINISTRY OF COMMERCE AND INDUSTRY

ADMIN CODE: 022200100100

Economic Code	Description	Approved Estimates 2020	Actual Collection Jan - May 2020	Approved Revised Estimates 2020
		N	*	N
120213	RE-IMBURSEMENT GENERAL			
12021302	AUDIT FEES	0	30,000	0
	SUB-TOTAL	0	30,000	0

BAUCHI STATE OF NIGERIA APPROVED REVISED ESTIMATES 2020 RECURRENT REVENUE DETAILS RE-IMBURSEMENT

MDA:STATE AUDIT DEPARTMENT **ADMIN CODE:** 014000100100 **Economic Approved Actual Collection Approved Revised Description** Code **Estimates 2020** Jan - May 2020 **Estimates 2020** Ħ Ħ Ħ 120213 RE-IMBURSEMENT GENERAL 12021302 AUDIT FEES 500,000 530,000 780,000 500,000 780,000 **SUB-TOTAL** 530,000 **TOTAL - RE-IMBURSEMENT** 500,000 560,000 780,000

102,474,311,276

28,615,115,995

60,583,496,620

GRAND TOTAL RECURRENT REVENUE

Economic Code	Description	Approved Projection for 2020	Actual Collection Jan - May 2020	Approved Revised Projection for 2020
		N	N	N
14020201	other capital receipts to cdf	9,873,935,529	0	5,658,751,057
14030301	domestic loans/ borrowings from financial institutions	17,210,000,000	2,946,291,350	14,322,582,795
14030201	international loans/ borrowings from financial institutions	20,248,567,747	2,759,206,657	9,005,001,298
	GRAND TOTAL	47,332,503,276	5,705,498,008	28,986,335,150

MDA: MINISTR	Y FOR LOCAL GOVERNMENT AFFAIRS		ADMIN CODE:	015500100100
Economic Code	Description	Approved Projection for 2020	Actual Collection Jan - May 2020	Approved Revised Projection for 2020
		N	N	N
140202	other capital receipts			
14020201	other capital receipts to cdf	2,815,494,244	0	1,957,747,122
	Local Government Contribution (Joint Projects)	2,400,000,000		1,750,000,000
	Contribution to Ministry for Local Govt Affairs	415,494,244		207,747,122

BAUCHI STATE OF NIGERIA APPROVED REVISED ESTIMATES 2020 CAPITAL RECEIPTS

Other Capital Receipt Sub-Total

2,815,494,244

0

1,957,747,122

MDA: BACYWO	RD		ADMIN CODE:	053900200100
Economic Code	Description	Approved Projection for 2020	Actual Collection Jan - May 2020	Approved Revised Projection for 2020
		N	**	N
140202	other capital receipts			
14020201	other capital receipts to cdf	300,000,000	0	150,000,000
	Local Govt Contr. (Special Empowerment Interv. Prog)	300,000,000		150,000,000
	Other Capital Receipt Sub-Total	300,000,000	0	150,000,000

MDA: BASAME			ADMIN CODE:	051706900100
Economic Code	Description	Approved Projection for 2020	Actual Collection Jan - May 2020	Approved Revised Projection for 2020
		N	Ħ	N
140202	other capital receipts			
14020201	other capital receipts to cdf	65,000,000	0	32,500,000
	Local Government Contribution to BASAME	65,000,000		32,500,000
	Other Capital Receipt Sub-Total	65,000,000	0	32,500,000

MDA:	PRIMARY HEALTH CARE DEVELOPMENT AGENCY		ADMIN CODE	052100300100
Economic Code	Description	Approved Projection for 2020	Actual Collection Jan - May 2020	Approved Revised Projection for 2020
		N	N	N
140202	other capital receipts			
14020201	other capital receipts to cdf	650,000,000	0	325,000,000
	Local Government Council Contribution BSPHCDA	300,000,000		150,000,000
	Basic Health Care Provision Funds Contribution to Primary Health Care Dev. Agency	35000000		175,000,000
	Other Capital Receipt Sub-Total	650,000,000	0	325,000,000

MDA	SPECIALIST HOSPITAL BAUCHI		ADMIN CODE:	052111500100
Economic Code	Description	Approved Projection for 2020	Actual Collection Jan - May 2020	Approved Revised Projection for 2020
		N	¥	N
1	REVENUE			
130102	FOREIGN AIDS			
13010203	DOMESTIC AID (Contribution)	38,637,500	0	19,318,750
	5% BHETFUND to Bauchi State Specialist Hospital	38,637,500		19,318,750
	Other Capital Receipt Sub-Total	38,637,500	0	19,318,750

MDA:	MINISTRY OF ENVIRONMENT AND HOUSING		ADMIN CODE:	025600100100
Economic Code	Description	Approved Projection for 2020	Actual Collection Jan - May 2020	Approved Revised Projection for 2020
		N	Ħ	N
140202	other capital receipts			
14020201	other capital receipts to cdf	500,000,000	0	250,000,000
	Ecological Funds	500,000,000		250,000,000
	Other Capital Receipt Sub-Total	500,000,000	0	250,000,000

MDA: BAUCHI STATE HEALTH CONTRIBUTORY MANAGEMENT AGENCY

ADMIN CODE: 052100200100

Economic Code	Description	Approved Projection for 2020	Actual Collection Jan - May 2020	Approved Revised Projection for 2020
		N	*	N
140202	other capital receipts			
14020201	other capital receipts to cdf	2,794,183,744	0	1,397,091,872
	FORMAL SECTOR CONTRIBUTION	900,000,000		450,000,000
	OVC DEDICATED FUND (15% SOCIAL PACKAGES)	15,000,000		7,500,000
	1% TOTAL STATE CRF (VARIABLE COST)	500,000,000		250,000,000
	BHETFUND (10% EQUITY TRUST	77,400,000		38,700,000
	1% LGA Contribution to BASHCMA	101,783,744		50,891,872
	BHCPF (50% NHIS GATEWAY)	1,200,000,000		600,000,000
	Other Capital Receipt Sub-Total	2,794,183,744	0	1,397,091,872

BAUCHI STATE OF NIGERIA APPROVED REVISED ESTIMATES 2020 CAPITAL RECEIPTS

MDA: BASOVCA ADMIN CODE: 011101300800 **Approved Projection Actual Collection Approved Revised Description Economic Code** for 2020 **Projection for 2020** Jan - May 2020 Ħ Ħ Ħ 140202 other capital receipts 14020201 other capital receipts to cdf 350,000,000 0 525,000,000 Public Officers/Civil Servants Contriubution to OVC (Trust Funds) 250,000,000 350,000,000 Other Trust Funds Contribution to BASOVCA 100,000,000 50,000,000 125,000,000 International Organization for Relief Welfare and Development **Other Capital Receipt Sub-Total** 350,000,000 0 525,000,000

MDA	BACATMA		ADMIN CODE	052111600100
Economic Code	Description	Approved Projection for 2020	Actual Collection Jan - May 2020	Approved Revised Projection for 2020
		N	N	N
1	REVENUE			
140202	other capital receipts			
14020201	other capital receipts to cdf	182,637,500	0	91,318,750
	1%Local Government Contribution	144,000,000		72,000,000
	5% of BHETFUND to Malaria Programme	38,637,500		19,318,750
	Other Capital Receipt Sub-Total	182,637,500	0	91,318,750

BAUCHI STATE OF NIGERIA APPROVED REVISED ESTIMATES 2020 CAPITAL RECEIPTS

MDA: BAUCHI S	STATE AGENCY FOR MASS EDUCATION (BASAME)		ADMIN CODE:	051706900100
Economic Code	Description	Approved Projection	Actual Collection	Approved Revised
	Description	for 2020	Jan - May 2020	Projection for 2020
		N	N	N
140202	other capital receipts			
14020201	other capital receipts to cdf	65,000,000	0	32,500,000
	1% CONTRIBUTION FROM DFLGA GRANTS	65,000,000		32,500,000
	Other Capital Receipt Sub-Total	65,000,000	0	32,500,000

MDA: COLLEGE	OF NURSING AND MIDWIFERY		ADMIN CODE:	052110400100
Economic Code	Description	Approved Projection	Actual Collection Jan - May 2020	Approved Revised
Economic Code	Description	for 2020		Projection for 2020
		N	N	N
140202	other capital receipts			
14020201	other capital receipts to cdf	63,988,251	0	31,994,126
	BETHFUND	63,988,251		31,994,126
	Other Capital Receipt Sub-Total	63,988,251	0	31,994,126

MDA:	DRUGS AND MEDICAL CONS. MANAGEMENT AGENCY			052111300100
Economic Code	Description	Approved Projection for 2020	Actual Collection Jan - May 2020	Approved Revised Projection for 2020
1		Ħ	N	#
140202	other capital receipts			
14020201	other capital receipts to cdf	38,637,500	0	19,318,750
	5% BHETFUND to DMMA	38,637,500		19,318,750
	Other Capital Receipt Sub-Total	38,637,500	0	19,318,750

BAUCHI STATE OF NIGERIA APPROVED REVISED ESTIMATES 2020 CAPITAL RECEIPTS

MDA:	BAUCHI STATE HEALTH TRUST FUND		ADMIN CODE	052111700100
Economic Code	Description	Approved Projection for 2020	Actual Collection Jan - May 2020	Approved Revised Projection for 2020
		N	N	N
140202	OTHER CAPITAL RECEIPTS			
14020201	Other Capital Receipts	909,899,290	0	454,949,645
	5% of Monthly State IGR	542,111,659		271,055,829.60
	1% of Each LGCs Monthly Statutory Allocation	101,782,744		50,891,372.20
	1% of Total Contracts Awarded by State & LGCs	177,003,830		88,501,914.80
	Endowment	53,000,699		26,500,349.27
	Any Other Source as Approved by Government	36,000,358		18,000,179.14
	Other Capital Receipt Sub-Total	909,899,290	0	454,949,645

MDA:	HOSPITALS MANAGEMENT BOARD		ADMIN CODE	052110200100
Economic Code	Description	Approved Projection for 2020	Actual Collection Jan - May 2020	Approved Revised Projection for 2020
		N	N	N
140202	OTHER CAPITAL RECEIPTS			
14020201	Other Capital Receipts	100,457,500	0	50,228,750
	10% BHETFUND for Secondary Facilities	77,275,000		38,637,500.00
	3% BHETFUND Hospitals Management Board	23,182,500		11,591,250.00
	Other Capital Receipt Sub-Total	100,457,500	0	50,228,750

MDA: MINISTR	Y FOR LOCAL GOVERNMENT AFFAIRS		ADMIN CODE:	056400200100
Economic Code	Description	Approved Projection for 2020	Actual Collection Jan - May 2020	Approved Revised Projection for 2020
		N	N	N
140202	other capital receipts			
14020201	other capital receipts to cdf	500,000,000	0	321,783,293
	1% CONTRIBUTION FROM DFLGA GRANTS	500,000,000		321,783,293
	Other Capital Receipt Sub-Total	500,000,000	0	321,783,293

MDA: MINISTR	Y OF FINANCE		ADMIN CODE:	022000100100
Economic Code	Description	Approved Projection for 2020	Actual Collection Jan - May 2020	Approved Revised Projection for 2020
		N	N	N
140202	other capital receipts			
14020201	other capital receipts to cdf	500,000,000	0	0
	Re-Imbursement	500,000,000		0
	Other Capital Receipt Sub-Total	500,000,000	0	0
	Total Other Capital Receipt	9.873.935.529	0	5.658.751.057

MDA:	MINISTRY OF ENVIRONMENT AND HOUSING		ADMIN CODE	025600100100
Economic Code	Description	Approved Projection for 2020	Actual Collection Jan - May 2020	Approved Revised Projection for 2020
		N	N	N
140301	domestic loans/ borrowings receipt			
14030301	domestic loans/ borrowings from financial institutions	12,000,000,000	0	6,000,000,000
	Family Homes Funds	12,000,000,000		6,000,000,000
	Sub-Total Domestic Loans	12,000,000,000	0	6,000,000,000

BAUCHI STATE OF NIGERIA APPROVED REVISED ESTIMATES 2020 CAPITAL RECEIPTS

MDA:	MIN OF COOPERATIVES AND SME DEVELOPMENT		ADMIN CODE:	022205100100
Economic Codo	Description	Approved Projection	Actual Collection	Approved Revised
Economic Code	Description	for 2020	Jan - May 2020 ** 0	Projection for 2020
		Ħ	Ħ	N
140301	domestic loans/ borrowings receipt			
14030301	domestic loans/ borrowings from financial institutions	500,000,000	0	712,582,795
	Bank of Industry Loan	500,000,000		250,000,000
	Bank of Industry NURTW Vehicle Loan	0		462,582,795
	Sub-Total Domestic Loans	500,000,000	0	712,582,795

MDA:MINISTRY	OF COMMERCE AND INDUSTRY		ADMIN CODE:	022200100100
Economic Code	Description	Approved Projection	Actual Collection	Approved Revised
Economic Code	Description	for 2020	Jan - May 2020	Projection for 2020
		N	N	N
140301	domestic loans/ borrowings receipt			
14030301	domestic loans/ borrowings from financial institutions	710,000,000	0	610,000,000
	Federal Mortgage BanK Loan - Housing Estate	200,000,000		100,000,000
	Loans for Purchase of Buses by Yankari Express	260,000,000		260,000,000
	Commercial Agric Credit Scheme - BAFCO	250,000,000		250,000,000
	Sub-Total Domestic Loans	710,000,000	0	610,000,000

MDA:	MINISTRY OF FINANCE		ADMIN CODE:	022000100100
Economic Code	Description	Approved Projection	Actual Collection	Approved Revised
Economic Code	Description	for 2020	Jan - May 2020	Projection for 2020
		N	N	Ħ
1403	loans/ borrowings receipt			
140301	domestic loans/ borrowings receipt			
14030301	domestic loans/ borrowings from financial institutions	4,000,000,000	2,946,291,350	7,000,000,000
	Commercial Bank Loans	4,000,000,000	2,946,291,350	7,000,000,000
	Bailout	0		0
	Sub-Total Domestic Loans	4,000,000,000	2,946,291,350	7,000,000,000
	Total Domestic Loans	17,210,000,000	2,946,291,350	14,322,582,795

MDA:	RUWASSA		ADMIN CODE:	025200300100
Economic Code	Description	Approved Projection	Actual Collection	Approved Revised
Economic Code		for 2020	Jan - May 2020	Projection for 2020
		N	N	N
140302	international loans/ borrowings receipt			
14030201	international loans/ borrowings from financial institutions	1,500,000,000	0	750,000,000
	Inclusive Basic Service Delivery and Likelyhood Empowerment			
	Intergrated Programme (IBSDLEIP) AfDB	1,500,000,000		750,000,000
	Sub-Total International Loans	1,500,000,000	0	750,000,000

BAUCHI STATE OF NIGERIA APPROVED REVISED ESTIMATES 2020 CAPITAL RECEIPTS

MDA:	MININISTRY OF AGRICULTURE AND RURAL DEVELOPMENT		ADMIN CODE:	021500100100
Economic Codo	Description	Approved Projection	Actual Collection	Approved Revised
Economic Code	Description	for 2020	Jan - May 2020	Projection for 2020
		N	N	N
140302	international loans/ borrowings receipt			
14030201	international loans/ borrowings from financial institutions	2,100,000,000	15,000,000	160,000,000
	Rural Access and Agricultural Marketing Project (RAAMP)	2,100,000,000	15,000,000	160,000,000
	Sub-Total International Loans	2,100,000,000	15,000,000	160,000,000

MDA:	MINISTRY OF EDUCATION		ADMIN CODE	051700100100
Economic Codo	Description	Approved Projection	Actual Collection	Approved Revised
Economic Code	Description	for 2020	Jan - May 2020	Projection for 2020
		N	N	N
140302	international loans/ borrowings receipt			
14030201	international loans/ borrowings from financial institutions	1,262,000,000	797,873,206	125,341,207
	State Education Program Investment Project (SEPIP)	1,262,000,000	797,873,206	125,341,207
	Sub-Total International Loans	1,262,000,000	797,873,206	125,341,207

MDA:	Bauchi State Urban Water and Sewerage Corporation		ADMIN CODE	025200200100
Economic Code	Description	Approved Projection for 2020	Actual Collection Jan - May 2020	Approved Revised Projection for 2020
		N	N	N
140302	International loans/ borrowings receipt			
14030201	International loans/ Borrowings from Financial Institutions	10,581,567,747	90,277,780	5,581,567,747
	3rd National Urban Water Sector Reform Project (NUWSRP3)	10,581,567,747	90,277,780.00	5,581,567,747
	Sub-Total International Loans	10,581,567,747	90,277,780	5,581,567,747

BAUCHI STATE OF NIGERIA APPROVED REVISED ESTIMATES 2020 CAPITAL RECEIPTS

MDA:	BACYWORD		ADMIN CODE	053900200100
Economic Code	Description	Approved Projection	Actual Collection	Approved Revised
Economic Code	Description	for 2020	Jan - May 2020	Projection for 2020
		N	N	N
140302	international loans/ borrowings receipt			
14030201	international loans/ borrowings from financial institutions	2,000,000,000	461,480,141	630,486,630
	Youth Empowerment to Social Support Operation (YESSO). (World			
	Bank)	2,000,000,000	461,480,141	630,486,630
	Sub-Total International Loans	2,000,000,000	461,480,141	630,486,630

MDA:	PRIMARY HEALTH CARE DEVELOPMENT AGENCY		ADMIN CODE	052100300100
Economic Code	Description	Approved Projection for 2020	Actual Collection Jan - May 2020	Approved Revised Projection for 2020
		N	#	N
140302	international loans/ borrowings receipt			
14030201	international loans/ borrowings from financial institutions	2,200,000,000	1,394,575,530	1,455,105,714
	Accelerating Nutrition Result in Nigeria (ANRIN)	200,000,000		100,000,000
	Nigeria State Health Investment Project (NSHIP)	2,000,000,000	1,394,575,530	1,355,105,714
	Sub-Total International Loans	2,200,000,000	1,394,575,530	1,455,105,714

MDA:	STATE PLANNING COMMISSION		ADMIN CODE	023800100100
Economic Code	Description	Approved Projection for 2020	Actual Collection Jan - May 2020	Approved Revised Projection for 2020
		Ħ	N	Ħ
140302	international loans/ borrowings receipt			
14030201	international loans/ borrowings from financial institutions	605,000,000	0	302,500,000
	Community and Social Development Project	300,000,000		150,000,000
	Integrated Project (IBSIP)	305,000,000		152,500,000
	Sub-Total International Loans	605,000,000	0	302,500,000
	Total International Loans	20,248,567,747	2,759,206,657	9,005,001,298

Economic Code	Description	Approved Projection for 2020	Actual Collection Jan - May 2020	Approved Revised Projection for 2020
		N	N	N
130203	DOMESTIC AIDS AND GRANTS	9,904,872,051	0	11,612,436,026
130102	FOREIGN AIDS AND GRANTS	7,139,120,897	2,268,000,000	10,953,460,248
	GRAND TOTAL	17,043,992,948	2,268,000,000	22,565,896,273

MDA:	MINISTRY OF HEALTH		ADMIN CODE	052100100100
Economic	Description	Approved Projection	Actual Collection	Approved Revised
Code	Description	for 2020	Jan - May 2020	Projection for 2020
		N	×	N
1	REVENUE			
130203	DOMESTIC GRANTS			
13020302	Capital Domestic Grants	0	0	2,800,000,000
	Dangote (Food Materials) COVID 19	0		700,000,000
	UBA Plc. COVID 19	0		100,000,000
	Zenith Bank Plc. COVID 19	0		100,000,000
	Other Donations for COVID 19	0		900,000,000
	Federal Government Intervention on COVID-19	0		1,000,000,000
	Sub-Total Foreign Aids and Grants	0	0	2,800,000,000

MDA	MINISTRY OF EDUCATION		ADMIN CODE	051700100100
Economic	Description	Approved Projection	Actual Collection	Approved Revised
Code	Description	for 2020	Jan - May 2020	Projection for 2020
		Ħ	×	N
1	REVENUE			
130203	DOMESTIC GRANTS			
13020302	Capital Domestic Grants	280,000,000	0	3,700,000,000
	UNICEF FUNDS (EDUCATION)	280,000,000		0
	TETFUND to COVID 19	0		3,700,000,000
	Sub-Total Domestic Grants	280,000,000	0	3,700,000,000

MDA	SUBEB		ADMIN CODE	051700300100
Economic	Description	Approved Projection	Actual Collection	Approved Revised
Code	Description	for 2020	Jan - May 2020	Projection for 2020
		N	N	N
1	REVENUE			
130203	DOMESTIC GRANTS			
13020302	Capital Domestic Grants	1,000,000,000	0	1,000,000,000
	UBEC FUND	1,000,000,000		1,000,000,000
	Sub-Total Domestic Grants	1,000,000,000	0	1,000,000,000

BAUCHI STATE OF NIGERIA APPROVED REVISED ESTIMATES 2020 AIDS AND GRANTS

MDA	AMINU SALEH COLLEGE OF EDUCATION, AZARE		ADMIN CODE	051706600100
Economic	Description	Approved Projection	Actual Collection	Approved Revised
Code	Description	for 2020	Jan - Mav 2020	Projection for 2020
		N	N	N
1	REVENUE			
130203	DOMESTIC GRANTS			
13020302	Capital Domestic Grants	400,000,000	0	300,000,000
	TETFUND	400,000,000		300,000,000
	Sub-Total Domestic Grants	400,000,000	0	300,000,000

MDA	BAUCHI STATE UNIVERSITY		ADMIN CODE	051702100100
Economic	Description	Approved Projection	Actual Collection	Approved Revised
Code	Description	for 2020	Jan - May 2020	Projection for 2020
		N	N	N
1	REVENUE			
130203	DOMESTIC GRANTS			
13020302	Capital Domestic Grants	500,000,000	0	250,000,000
	TETFUND	500,000,000		250,000,000
	Sub-Total Domestic Grants	500,000,000	0	250,000,000

MDA	ABUBAKAR TATARI ALI POLYTECHNIC		ADMIN CODE	051701800100
Economic	Description	Approved Projection	Actual Collection	Approved Revised
Code	Description	for 2020	Jan - May 2020	Projection for 2020
		N	Ħ	N
1	REVENUE			
130203	DOMESTIC GRANTS			
13020302	Capital Domestic Grants	909,980,101	0	454,990,051
	TETFUND	909,980,101		454,990,051
	Sub-Total Domestic Grants	909,980,101	0	454,990,051

BAUCHI STATE OF NIGERIA APPROVED REVISED ESTIMATES 2020 AIDS AND GRANTS

MDA	A.T.B COLLEGE OF EDUCATION, KANGERE		ADMIN CODE	051706700100
Economic	Description	Approved Projection	Actual Collection	Approved Revised
Code	Description	for 2020	Jan - May 2020	Projection for 2020
		N	N	N
1	REVENUE			
130203	DOMESTIC GRANTS			
13020302	Capital Domestic Grants	1,500,000,000	0	750,000,000
	TETFUND	1,500,000,000		750,000,000
	Sub-Total Domestic Grants	1,500,000,000	0	750,000,000

MDA	COLLEGE OF HEALTH TECHNOLOGY NINGI		ADMIN CODE	052110600100
Economic	Description	Approved Projection	Actual Collection	Approved Revised
Code	Description	for 2020	Jan - May 2020	Projection for 2020
		N	N	N
1	REVENUE			
130203	DOMESTIC GRANTS			
13020302	Capital Domestic Grants	650,000,000	0	325,000,000
	TETFUND	650,000,000		325,000,000
	Sub-Total Domestic Grants	650,000,000	0	325,000,000

MDA	GOVERNOR'S OFFICE		ADMIN CODE	011101300100
Economic	Description	Approved Projection	Actual Collection	Approved Revised
Code	Description	for 2020	Jan - Mav 2020	Projection for 2020
		N	*	N
1	REVENUE			
130203	DOMESTIC GRANTS			
13020302	Capital Domestic Grants	500,000,000	0	250,000,000
	Sustainable Development Goals (SDG FUND)	500,000,000		250,000,000
	Sub-Total Domestic Grants	500,000,000	0	250,000,000

MDA:	BAUCHI STATE SOCIAL INVESTMENT OFFICE		ADMIN CODE	011101300400
Economic	Description	Approved Projection	Actual Collection	Approved Revised
Code	Description	for 2020	Jan - May 2020	Projection for 2020
		Ħ	N	N
1	REVENUE			
130203	DOMESTIC GRANTS			
13020302	Capital Domestic Grants	1,000,000,000	0	200,000,000
	Bauchi State Investment Fund	1,000,000,000		200,000,000
	Sub-Total Domestic Grants	1,000,000,000	0	200,000,000

MDA	OFFICE OF THE CHIEF OF STAFF		ADMIN CODE	011110500100
Economic Code	Description	Approved Projection for 2020	Actual Collection Jan - May 2020	Approved Revised Projection for 2020
		N	N	Ħ
1	REVENUE			
130203	DOMESTIC GRANTS	0	0	0
13020302	Capital Domestic Grants (SDG FUND)	0		0
13020303	Capital Domestic Grants (FGN Social Investment Programme)	0		0
	Sub-Total Domestic Grants	0	0	0

MDA	MININISTRY OF AGRICULTURE AND RURAL DEVELOPMENT		ADMIN CODE	021500100100
Economic	Description	Approved Projection	Actual Collection	Approved Revised
Code	Description	for 2020	Jan - May 2020	Projection for 2020
		Ħ	×	×
1	REVENUE			
130203	DOMESTIC GRANTS	1,400,000,000	0	700,000,000
13020302	Livestock Productivity and Resilience support Project (L-Press	1,000,000,000		500,000,000
13020303	National Livestock Transformation Plan	400,000,000		200,000,000
	Sub-Total Domestic Grants	1,400,000,000	0	700,000,000

MDA	RUWASSA		ADMIN CODE	025200300100
Economic Code	Description	Approved Projection for 2020	Actual Collection Jan - May 2020	Approved Revised Projection for 2020
		Ħ	Ħ	N
1	REVENUE			
130102	FOREIGN AIDS			
13010202	Capital Foreign Aids	1,764,891,950	0	882,445,975
	SANITATION HYGIENE AND WATER IN NIGERIA (SHAWN)	1,500,000,000		750,000,000
	Water Aid Nigeria	64,891,950		32,445,975
	FGN) FGN	200,000,000		100,000,000
	Sub-Total Domestic Grants	1,764,891,950	0	882,445,975
	Total Domestic Aids and Grants	9,904,872,051	0	11,612,436,026

MDA:	MINISTRY OF HEALTH		ADMIN CODE	052100100100
Economic	Description	Approved Projection	Actual Collection	Approved Revised
Code	Description	for 2020 Jan - May 2020	Jan - May 2020	Projection for 2020
		N	N	N
1	REVENUE			
130102	FOREIGN AIDS			
13010202	Capital Foreign Aids	375,190,500	0	187,595,250
	Saving One Million Lives Programme for Results (SOML-PforR)	200,000,000		100,000,000
	WHO/ Global Affairs Canada Human Resource for HRH Project	30,000,000		15,000,000
	Child Spacing Programme (tci)	30,000,000		15,000,000
	Bauchi State Health Trust Fund 3%	23,182,500		11,591,250
	UN Systems	92,008,000		46,004,000
	Sub-Total Foreign Aids and Grants	375,190,500	0	187.595.250

MDA:	PRIMARY HEALTH CARE DEV AGENCY		ADMIN CODE	052100300100
Economic Code	Description	Approved Projection for 2020	Actual Collection Jan - May 2020	Approved Revised Projection for 2020
		N	Ħ	N
1	REVENUE			
130102	FOREIGN AIDS			
13010202	Capital Foreign Aids	2,198,739,897	0	1,319,369,949
	BMGF/Dangote Foundation - Support to Routine Immunization	177,000,000		88,500,000
	UNICEF - Support to (Nutrition, CMAM, MNCH, Immunization, IMCI, FP and Soc. Mobilization)	40,254,990		20,127,495
	WHO/APOC - Support to Neglected Tropical Diseases(NTD)	7,000,000		3,500,000
_	European Union - UNICEF	1,000,000,000		500,000,000
	Break throught Action Nigeria (BAN)	111,982,900		55,991,450
	The Challenge Intiative (TCI)	255,200,700		127,600,350
	Intergrated Health Program (IHP USAID)	500,000,000		250,000,000
	Innavitive for Maternal and Child Health in Africa (IMCHA)	107,301,307		53,650,654
	IMPACT Project			200,000,000
	ideo Edutaining to the Door Step Impact on Maternal Out.	0		20,000,000
	Sub-Total Foreign Aids and Grants	2,198,739,897	0	1,319,369,949

MDA:	DRUGS AND MEDICAL CONSUMABLES MANAGEMENT AGENCY		ADMIN CODE	052111300100
Economic	Description	Approved Projection	Actual Collection	Approved Revised
Code	Description	for 2020	Jan - May 2020	Projection for 2020
		N	N	N
1	REVENUE			
1301	AID			
130102	FOREIGN AIDS			
13010202	CAPITAL FOREIGN AIDS	360,000,000	О	360,000,000
	Global Health Supply Chain - Procurement Supply Management			
	(GHSC-PSM) USAID Project	360,000,000		360,000,000
	Sub-Total Foreign Aids and Grants	360,000,000	0	360,000,000

MDA	SUBEB		ADMIN CODE	051700300100
Economic	Description	Approved Projection	Actual Collection	Approved Revised
Code	Description	for 2020	Jan - May 2020	Projection for 2020
		N	N	N
1	REVENUE			
130102	FOREIGN AIDS			
13010202	Capital Foreign Aids	1,350,190,500	0	170,000,000
	NEI + (USAID)	250,000,000		20,000,000
	UNICEF	50,000,000		25,000,000
	UNESCO	50,190,500		25,000,000
	BESDA	1,000,000,000		100,000,000
	Sub-Total Foreign Aids and Grants	1,350,190,500	0	170,000,000

MDA	BAUCHI STATE AGENCY FOR MASS EDUCATION (BASAME)		ADMIN CODE	051706900100
Economic Code	Description	Approved Projection for 2020	Actual Collection Jan - May 2020	Approved Revised Projection for 2020
		*	×	N
1	REVENUE			
130102	FOREIGN AIDS			
13010202	Capital Foreign Aids	170,000,000	0	85,000,000
	CAPITAL FOURING RECEIPTS FROM NGO'S	135,000,000		67,500,000
	UNESCO	35,000,000		17,500,000
	Sub-Total Foreign Aids and Grants	170,000,000	0	85,000,000

MDA	BACATMA		ADMIN CODE	052111600100
Economic	Description	Approved Projection	Actual Collection	Approved Revised
Code	Description	for 2020	Jan - May 2020	Projection for 2020
		N	N	Ħ
1	REVENUE			
130102	FOREIGN AIDS			
13010202	Capital Foreign Aids & Grant	130,000,000	0	65,000,000
	BR-N & IHP-Malaria	30,000,000		15,000,000
	GHSC-Malaria	100,000,000		50,000,000
	Sub-Total Foreign Aids and Grants	130,000,000	0	65,000,000

MDA: OFFIC	E OF THE ACCOUNTANT GENERAL		ADMIN CODE:	022000700100
Economic Code	Description	Approved Projection for 2020	Actual Collection Jan - May 2020	Approved Revised Projection for 2020
		N	N	N
1	REVENUE			
130102	FOREIGN AIDS			
13010202	Capital Foreign Aids & Grant	1,850,000,000	2,268,000,000	5,853,995,049
	SFTAS	1,200,000,000	2,268,000,000	5,528,995,049
	G20	300,000,000		150,000,000
	Kuwait Foundation	350,000,000		175,000,000
	Sub-Total Foreign Aids and Grants	1,850,000,000	2,268,000,000	5,853,995,049

MDA	STATE PLANNING COMMISSION		ADMIN CODE	023800100100
Economic Code	Description	Approved Projection for 2020	Actual Collection Jan - May 2020	Approved Revised Projection for 2020
		N	N	N
1	REVENUE			
130102	FOREIGN AIDS			
13010202	CAPITAL FOREIGN AIDS	305,000,000	0	2,672,500,000
	Integrated Project (IBSIP)	305,000,000		152,500,000
	Capital Foreign Aids (UNFPA)	0		0
	Capital Foreign Aids (UNICEF)	0		0
	COVID-19 Action Recovery and Economic Stimulus (CARES)	0		2,520,000,000
	Capital Foreign Aids (OXFARM)	0		0
	Sub-Total Foreign Aids and Grants	305,000,000	0	2,672,500,000

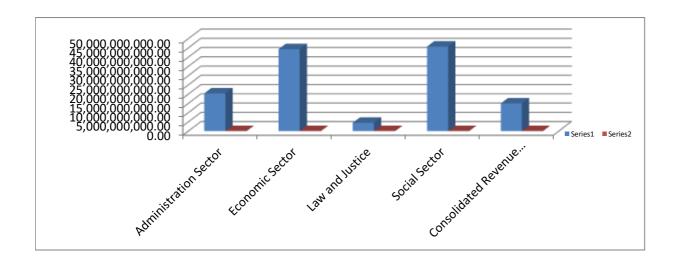
MDA	MINISTRY OF EDUCATION		ADMIN CODE	051700100100
Economic Code	Description	Approved Projection for 2020	Actual Collection Jan - May 2020	Approved Revised Projection for 2020
		N	N	N
13	AID AND GRANTS			
1301	AID			
130102	FOREIGN AIDS			
13010202	CAPITAL FOREIGN AIDS	0	0	40,000,000
	UNICEF	0		40,000,000
	Education Crisis Response	0		0
	Sub-Total Foreign Aids and Grants	0	0	40,000,000

MDA	MININISTRY OF AGRICULTURE AND RURAL DEVELOPMENT		ADMIN CODE:	021500100100
Economic	Description	Approved Projection	Actual Collection	Approved Revised
Code	Description	for 2020	Jan - May 2020	Projection for 2020
		N	N	N
13	AID AND GRANTS			
1301	AID			
130102	FOREIGN AIDS			
13010202	CAPITAL FOREIGN AIDS	150,000,000	0	75,000,000
	MEDA	50,000,000		25,000,000
	OXFAM/LINE PROJECT	50,000,000		25,000,000
	FAWOYDI/ACTION AID	50,000,000		25,000,000
	Sub-Total Foreign Aids and Grants	150,000,000	0	75,000,000

MDA:	AGENCY FOR ORPHANS AND VULNERABLE CHILDREN		ADMIN CODE	011101300800
Economic	Description	Approved Projection	Actual Collection	Approved Revised
Code	Description	for 2020	Jan - May 2020	Projection for 2020
		N	N	×
1	REVENUE			
130102	FOREIGN AIDS			
13010202	Capital Foreign Aids	250,000,000	0	125,000,000
	Integrated Child Health and Social Services (USAID Project)	250,000,000		125,000,000
	Sub-Total Foreign Aids and Grants	250,000,000	0	125,000,000
	Total Foreign Aids and Grants	7,139,120,897	2,268,000,000	10.953.460.248

BAUCHI STATE OF NIGERIA APPROVED REVISED ESTIMATES 2020 SECTORAL SUMMARY

S/N	NAME OF SECTOR	TOTAL COST	PERC.
		*	%
1	Administration Sector	20,392,099,429.74	15.70
2	Economic Sector	44,308,205,868.95	34.12
3	Law and Justice	4,488,443,837.45	3.46
5	Social Sector	45,700,433,483.43	35.19
6	Consolidated Revenue Fund	14,962,362,760.84	11.52
	Total	129,851,545,380	100.00



BAUCHI STATE OF NIGERIA APPROVED REVISED ESTIMATE 2020 SUMMARY OF EXPENDITURE BY SECTOR ADMINISTRATIVE SECTOR

NAME OF MDA	PERSONNEL COST	OVERHEAD COST	CAPITAL COST	TOTAL COST	PERC.
	Ħ	N	#	*	%
GOVERNMENT HOUSE	84,309,747	1,303,225,827	0	1,387,535,574	1.07
DEPUTY GOVERNOR OFFICE	13,372,325	768,629,500	50,000,000	832,001,825	0.64
STATE BOUNDARYCOMMISSION	0	24,614,000	28,250,000	52,864,000	0.04
BUDGET MONITORING, PRICE INTEL. AND PUBLIC PROC. UNIT	0	35,150,000	76,000,000	111,150,000	0.09
GOVERNOR'S OFFICE	130,229,796	6,024,884,524	1,968,000,000	8,123,114,321	6.26
STATE EMERGENCY MANAGEMENT AGENCY	16,160,835	397,493,188	475,000,000	888,654,023	0.68
BAUCHI STATE SOCIAL INVESTMENT PROGRAMME	0	22,380,000	335,250,000	357,630,000	0.28
CIVIL SERVICE COMMISSION	16,915,750	15,919,150	41,500,000	74,334,900	0.06
LOCAL GOVERNMENT SERVICE COMMISSION	14,500,975	16,725,104	4,600,000	35,826,079	0.03
STATE INDEPENDENT ELECTORAL COMMISSION	30,957,370	14,312,661	521,000,000	566,270,031	0.44
AGENCY FOR ORPHANS AND VULNERABLE CHILDREN	0	380,150,000	261,200,000	641,350,000	0.49
MINISTRY OF SPECIAL DUTIES	0	23,742,750	252,500,000	276,242,750	0.21
OFFICE OF THE CHIEF OF STAFF	0	131,764,000	15,000,000	146,764,000	0.11
MINISTRY OF RELIGIOUS AFFAIRS AND SOCIAL WELFARE	257,163,285	162,405,850	418,750,000	838,319,135	0.65
BAUCHI STATE SHARIAH COMMISSION	87,635,929	8,424,000	0	96,059,929	0.07
MUSLIMS PILGRIMS WELFARE BOARD	6,253,628	36,235,000	26,000,000	68,488,628	0.05
CHRISTIAN PILGRIMS WELFARE BOARD	8,046,044	22,851,493	16,500,000	47,397,537	0.04
BAUCHI STATE HOUSE OF ASSEMBLY	124,977,505	1,768,759,255	55,250,000	1,948,986,760	1.50
BAUCHI STATE HOUSE OF ASSEBMLY SERVICE COM.	0	38,499,000	35,000,000	73,499,000	0.06
MINISTRY OF INFORMATION AND COMMUNICATION	310,209,281	30,850,000	600,000,000	941,059,281	0.72
STATE TELEVISION (BATV)	80,990,339	30,056,671	0	111,047,010	0.09
STATE RADIO CORP. (BRC)	115,522,401	113,750,000	0	229,272,401	0.18
BUREAU FOR INFORMATION TECHNOLOGY	0	8,475,000	67,500,000	75,975,000	0.06
MINISTRY OF TOURISM AND CULTURE	0	30,055,000	97,794,000	127,849,000	0.10
OFFICE OF THE HEAD OF CIVIL SERVICE	918,983,124	223,496,930	75,000,000	1,217,480,054	0.94
BAUCHI STATE PENSION BOARD	9,779,288	6,785,000	0	16,564,288	0.01
OFFICE OF STATE AUDITOR GENERAL	242,789,341	61,694,000	87,978,032	392,461,373	0.30
OFFICE OF AUDITOR GEN. FOR LOCAL GOVERNMENT	151,670,445	25,625,000	15,000,099	192,295,544	0.15
MINISTRY FOR LOCAL GOVERNMENT AND CHIEFTAINCY AFFAIRS	64,856,987	317,750,000	139,000,000	521,606,987	0.40
TOTAL	2,685,324,396	12,044,702,903	5,662,072,131	20,392,099,430	15.30

BAUCHI STATE OF NIGERIA APPROVED REVISED ESTIMATE 2020 SUMMARY OF EXPENDITURE BY SECTOR ECONOMIC SECTOR

NAME OF MDA	PERSONNEL COST	OVERHEAD COST	CAPITAL COST	TOTAL COST	PERC.
	*	N	N	N	%
MIN. OF AGRICULTURE AND RURAL DEVELOPMENT	1,097,464,902	374,076,450	2,877,885,266	4,349,426,618	3.35
COLLEGE OF AGRICULTURE	378,916,022	14,946,129	54,523,096	448,385,246	0.35
BSADP	482,442,431	13,900,000	438,383,222	934,725,653	0.72
BASAC	50,985,361	5,785,750	415,000,000	471,771,111	0.36
GALAMBI RANCHING COMPANY	51,860,572	1,395,208	29,000,000	82,255,779	0.06
MINISTRY OF FINANCE	221,254,434	941,416,858	550,000,000	1,712,671,292	1.32
OFFICE OF THE ACCOUNTANT GENERAL	776,794,419	850,847,600	438,200,000	2,065,842,019	1.59
BOARD OF INTERNAL REVENUE	344,957,461	581,223,163	270,060,000	1,196,240,624	0.92
DEBT MANAGEMENT AGENCY	37,516,500	25,968,350	5,135,000	68,619,850	0.05
MIN OF COMMERCE AND INDUSTRY	100,463,488	82,412,342	580,000,000	762,875,830	0.59
MIN OF COOPERATIVES AND SME DEVELOPMENT	38,479,870	15,625,500	2,924,000,000	2,978,105,370	2.29
MINISTRY OF POWER, SCIENCE & TECHNOLOGY	39,504,541	25,088,300	962,248,522	1,026,841,363	0.79
MINISTRY OF NATURAL RESOURCES	6,516,853	59,533,225	169,000,000	235,050,078	0.18
MINISTRY OF WORKS AND TRANSPORT	498,216,453	60,887,625	2,368,206,895	2,927,310,973	2.25
STATE DEVELOPMENT BOARD	111,170,793	67,822,500	4,298,670,000	4,477,663,293	3.45
MINISTRY OF LANDS AND SURVEY	116,390,838	22,598,443	390,000,000	528,989,281	0.41
MINISTRY OF ENVIRONMENT AND HOUSING	156,911,413	17,680,000	6,569,550,000	6,744,141,413	5.19
BASEPA	471,331,501	55,544,700	333,576,950	860,453,151	0.66
STATE PLANNING COMMISSION	102,057,222	118,789,973	1,106,792,637	1,327,639,832	1.02
Service Wide Vote	0	4,007,087,803	0	4,007,087,803	3.09
MINISTRY OF WATER RESOURCES	43,709,785	6,444,950	62,500,000	112,654,735	0.09
BAUCHI STATE URBAN WATER AND SEWERAGES CORPORATION	188,520,342	23,750,000	5,239,005,997	5,451,276,339	4.20
RUWASSA	53,344,239	17,388,000	1,467,445,975	1,538,178,214	1.18
TOTAL	5,368,809,440	7,390,212,869	31,549,183,560	44,308,205,869	34.12

BAUCHI STATE OF NIGERIA APPROVED REVISED ESTIMATE 2020 SUMMARY OF EXPENDITURE BY SECTOR LAW AND JUSTICE SECTOR

NAME OF MDA	PERSONNEL COST	OVERHEAD COST	CAPITAL COST	TOTAL COST	PERC.
	*	N	N	N	%
JUDICIAL SERVICE COMMISSION	35,218,200	28,995,000	33,500,000	97,713,200	0.08
MINISTRY OF JUSTICE	117,497,388	366,649,358	18,500,000	502,646,746	0.39
THE JUDICIARY	1,647,699,435	217,736,946	427,832,438	2,293,268,818	1.77
SHARIA COURT OF APPEAL	1,155,529,273	88,785,800	350,500,000	1,594,815,073	1.23
TOTAL	2,955,944,296	702,167,103	830,332,438	4,488,443,837	3.46

BAUCHI STATE OF NIGERIA APPROVED REVISED ESTIMATE 2020 SUMMARY OF EXPENDITURE BY SECTOR SOCIAL SECTOR

NAME OF MDA	PERSONNEL COST	OVERHEAD COST	CAPITAL COST	TOTAL COST	PERC.
	N	N	N	N	%
MINISTRY OF WOMEN AFFAIRS AND CHILD DEV.	23,118,810	152,910,350	0	176,029,160	0.14
MINISTRY OF EDUCATION	4,489,155,115	1,020,614,760	3,775,449,523	9,285,219,398	7.15
STATE UNIVERSAL BASIC EDUCATION	110,960,013	255,596,669	879,776,345	1,246,333,027	0.96
AGENCY FOR NOMADIC EDUCATION	225,708,303	8,298,000	76,500,000	310,506,303	0.24
SPECIAL SCHOOLS MANAGEMENT BOARD	382,807,623	123,757,098	62,470,513	569,035,234	0.44
TEACHERS' SERVICE COMMISSION	11,978,756	26,028,900	9,675,000	47,682,656	0.04
STATE SCHOLARSHIP BOARD	10,550,728	145,930,650	7,371,000	163,852,378	0.13
STATE UNIVERSITY	996,490,102	73,923,721	487,500,000	1,557,913,823	1.20
AMINU SALEH COLLEGE OF EDUCATION, AZARE	1,831,920,098	111,781,450	250,000,000	2,193,701,548	1.69
A.D. RUFAI CLIS, MISAU	1,028,012,412	58,810,000	54,500,000	1,141,322,412	0.88
A.T.A. POLYTECHNIC, BAUCHI	1,443,637,783	123,850,000	318,500,000	1,885,987,783	1.45
STATE LIBRARY BOARD	196,774,767	9,260,400	63,200,000	269,235,167	0.21
BAUCHI STATE AGENCY FOR MASS EDUCATION (BASAME)	113,516,910	19,550,000	133,434,458	266,501,367	0.21
ADAMU TAFAWA BALEWA COLLEGE OF EDUCATION KANGERE	449,902,484	52,125,000	561,500,000	1,063,527,484	0.82
SUB-TOTAL	11,314,533,905	2,182,436,998	6,679,876,838	20,176,847,741	15.54

BAUCHI STATE OF NIGERIA APPROVED REVISED ESTIMATE 2020 SUMMARY OF EXPENDITURE BY SECTOR SOCIAL SECTOR

NAME OF MDA	PERSONNEL COST	OVERHEAD COST	CAPITAL COST	TOTAL COST	PERC.
	N	N	Ħ	N	%
MINISTRY OF HEALTH	869,796,484	792,699,009	5,196,474,157	6,858,969,651	5.28
PRIMARY HEALTH CARE DEVELOPMENT AGENCY	793,451,008	256,708,050	6,060,661,203	7,110,820,261	5.48
HOSPITALS MANAGEMENT BOARD	4,040,238,122	206,323,125	311,150,000	4,557,711,247	3.51
COLLEGE OF NURSING AND MIDWIFERY	94,580,591	42,022,420	239,961,770	376,564,781	0.29
COLLEGE OF HEALTH TECHNOLOGY NINGI	176,950,199	55,310,000	383,500,000	615,760,199	0.47
DRUGS AND MEDICAL CONSUMABLES MANAGEMENT AGENCY	16,002,746	275,377,000	429,078,750	720,458,496	0.55
SPECIALIST HOSPITAL BAUCHI	353,140,125	214,105,375	191,318,750	758,564,250	0.58
ВАСАТМА	106,752,637	8,498,000	282,858,912	398,109,549	0.31
HEALTH CONTRIBUTARY MANAGEMENT AGENCY	0	14,512,000	956,080,500	970,592,500	0.75
BAUCHI STATE HEALTH TRUST FUND	0	15,201,100	330,340,000	345,541,100	0.27
MINISTRY OF YOUTH AND SPORTS DEVELOPMENT	173,183,564	56,969,023	437,250,000	667,402,587	0.51
BAUCHI STATE COMMISSION FOR YOUTH AND WOMEN REHAB AND DEVELOPMENT	28,418,402	213,626,170	1,451,819,837	1,693,864,409	1.30
STATE SPORTS COUNCIL	251,961,114	70,875,000	4,500,000	327,336,114	0.25
WIKKI TOURISTS FOOTBALL CLUB, BAUCHI	0	111,890,600	10,000,000	121,890,600	0.09
SUB-TOTAL	6,904,474,991	2,334,116,872	16,284,993,879	25,523,585,742	1.40
TOTAL	18,219,008,897	4,516,553,870	22,964,870,717	45,700,433,483	19.66
GRAND TOTAL	29,229,087,030	24,653,636,745	61,006,458,845	114,889,182,620	72.54

BAUCHI STATE OF NIGERIA APPROVED REVISED ESTIMATE 2020 CONSOLIDATED REVENUE FUND CHARGES

NAME OF MDA AND TYPE OF EXPENDITURE	PERSONNEL COST	OVERHEAD COST	CAPITAL COST	TOTAL COST	PERC.
	N	N	N	N	%
GOVERNOR'S OFFICE (<i>Public Officers Salaries</i>)	228,639,989	0	0	228,639,989	0.18
STATE HOUSE OF ASSEMBLY (Public Officers Salaries)	280,477,307	0	0	280,477,307	0.22
OFFICE OF THE HEAD OF CIVIL SERVICE (Public Officers Salaries)	190,329,533	0	0	190,329,533	0.15
JUDICIAL SERVICE COMMISSION (<i>Public Officers Salaries</i>)	30,961,274	0		30,961,274	0.02
STATE PENSION BOARD:					
Gratuity		1,516,216,896	0	1,516,216,896	1.17
Pension		5,183,574,723	0	5,183,574,723	3.99
MINISTRY OF FINANCE (Internal Loans Repayment)		6,721,527,240	0	6,721,527,240	5.18
MINISTRY OF FINANCE (External Loans Repayment)		581,072,757		581,072,757	0.45
SUB-TOTAL	730,408,103	14,002,391,615	0	14,732,799,718	11.35
OTHERS					
OFFICE OF THE HEAD OF CIVIL SERVICE (Employees Compensation Fund)		15,000,000	0	15,000,000	0.01
OFFICE OF THE HEAD OF CIVIL SERVICE (Gratuity)		40,000,000	0	40,000,000	0.03
STATE HOUSE OF ASSEMBLY (Gratuity)		124,563,043		124,563,043	0.10
HOUSE OF ASSEMBLY SERVICE COMM. (Gratuity)		50,000,000		50,000,000	0.04
SUB-TOTAL	0	229,563,043	0	229,563,043	0.18
TOTAL	730,408,103	14,231,954,658	0	14,962,362,761	0.35
GRAND TOTAL EXPENDITURES	29,959,495,133	38,885,591,402	61,006,458,845	129,851,545,380	100.00

BAUCHI STATE OF NIGERIA APPROVED REVISED ESTIMATES 2020 RECURRENT EXPENDITURE

GOVERNMENT HOUSE MDA: ADMIN CODE 011100100100 Actual **Approved** Economic Fund **Approved COVID-Responsive Details of Expenditure** Expenditure Revised Code Code Estimates 2020 Jan - May 2020 Estimates 2020 or Not 2 Ħ Ħ Ħ 21 PERSONNEL COST 2101 SALARIES AND WAGES 210101 SALARIES AND WAGES 21010101 | 02101 | BASIC SALARY 43,247,716 22,774,167 57,027,507 Non COVID Response Meal Subsidy 894,788 540,840 1,096,163 Non COVID Response 16,466,627 Non COVID Response Rent Subsidy 12,118,815 5,976,751 4,880,635 Non COVID Response Trans. Allow. 3,556,507 1,713,887 2,323,652 Non COVID Response Utility Allow. 967,704 1,786,645 Furniture Allow. 2,099,631 1,401,738 2,413,837 Non COVID Response 101,325 Non COVID Response Hardship Allow. 96,660 72,675 Leave Transport Grant 22020102 Yearly Increament/Promotion **PERSONNEL COST TOTAL** 63,800,762 33,447,762 84,309,747 **OVERHEAD COST** 2202 220201 TRAVEL& TRANSPORT - GENERAL 22020102 02101 Local Travel & Transport - Others 180,000,000 20,726,083 126,453,766 Non COVID Response 220202 **UTILITIES - GENERAL** Non COVID Response 22020201 02101 Electricity Charges 5,000,000 2,500,000 Non COVID Response 22020202 02101 Telephone Charges 1,000,000 600,000 Non COVID Response 75,000 22020203 02101 Internet Access Charges 4,506,750 10,174,500 Non COVID Response 15,000,000 22020205 | 02101 | Water Rates 7,000,000 1,632,400 4,852,800 Non COVID Response 220203 **MATERIALS & SUPPLIES - GENERAL** 22020301 02101 Office Stationeries/Computer Consumables 20,000,000 10,000,000 Non COVID Response 1,011,250 22020302 02101 Books 22020303 | 02101 | Newspaper 1,500,000 750,000 Non COVID Response 22020305 02101 Printing of Non Security Documents 500,000 Non COVID Response 1,000,000 22020309 02101 Uniforms & Other Clothing 3,500,000 2,350,000 4,700,000 Non COVID Response 220204 MAINTENANCE SERVICES - GENERAL 22020401 02101 Maintenance of Motor Vehicle/Transport Equipment 50,000,000 6,400,150 55,886,000 Non COVID Response 22020402 02101 Maintenance of Office/Government Quarters Furniture 22020403 02101 Maintenance of Office Building / Resid. Qtrs 122,000,000 120,559,700 170,000,000 Non COVID Response

MDA: **ADMIN CODE** 011100100100 **GOVERNMENT HOUSE** Actual Approved Economic Fund **Approved COVID-Responsive Details of Expenditure** Expenditure Revised Code Code Estimates 2020 Jan - May 2020 Estimates 2020 or Not Ħ Ħ 2 Ħ 22020404 02101 Maintenance of Office / IT Equipments 3,000,000 5,000,000 Non COVID Response 15,000,000 25,000,000 Non COVID Response 22020405 02101 Maintenance of Plants/Generators 2,949,000 72,000,000 71,353,071 120,000,000 Non COVID Response 22020406 02101 Other Maintenance Services 220205 TRAINING - GENERAL 22020501 02101 Local Training 5,000,000 OTHER SERVICES - GENERAL 220206 22020601 | 02101 | Security Services 40,000,000 Non COVID Response 20,000,000 14,510,000 22020604 02101 Security Vote (Including Operations) 22020605 02101 Cleaning & Fumigation Services 10,495,200 Non COVID Response 10,000,000 556,200 220208 FUEL & LUBRICANTS - GENERAL 22020801 02101 Motor Vehicle fuel Cost 45,000,000 Non COVID Response 12,000,000 10,127,969 22020803 02101 Plant / Generator Fuel Cost 70,000,000 70,000,000 Non COVID Response 30,138,850 220209 FINANCIAL CHARGES - GENERAL 22020901 | 02101 | bank charges (other than interest) 861,996 Non COVID Response 1,000,000 361,996 220210 MISCELLANEOUS EXPENSES GENERAL 22021001 | 02101 | Refreshment & Meals 75,649,765 Non COVID Response 100,000,000 33,459,365 22021002 02101 Honorarium & Sitting Allowance 104,641,300 Non COVID Response 150,000,000 66,290,220 22021003 02101 Publicity & Advertisements 136,418,750 240,000,000 Non COVID Response 200,000,000 22021004 02101 Medical Expenses 10,000,000 5,040,000 8,040,000 Non COVID Response 22021006 02101 Postages & Courier Services 2,000,000 1,120,500 2,120,500 Non COVID Response 22021007 | 02101 | Welfare Packages 100,000,000 Non COVID Response 100,000,000 22021009 02101 Sporting Activities 2204 **GRANTS AND CONTRIBUTIONS GENERAL** LOCAL GRANTS AND CONTRIBUTIONS 220401 22040106 02101 Settlement of Hotel Accommodations 50,000,000 70,000,000 Non COVID Response 39,588,629 569,175,883 1,303,225,827 **OVERHEAD COST TOTAL** 1,226,000,000 1,289,800,762 602,623,645 1,387,535,574 RECURRENT EXPENDITURE TOTAL

011100200100 MDA: **DEPUTY GOVERNOR'S OFFICE** ADMIN CODE Actual **Approved** Economic Fund **Approved COVID-Responsive** Expenditure Revised **Details of Expenditure** Code Code Estimates 2020 Jan - May 2020 **Estimates 2020** or Not 2 Ħ Ħ Ħ 21 PERSONNEL COST 2101 SALARIES AND WAGES 210101 SALARIES AND WAGES 21010101 | 02101 | Basic Salary 8,787,795 Non COVID Response 8,584,221 3,835,152 02101 Meal Subsidy 208,623 70,557 199,636 Non COVID Response 2,977,092 02101 Rent Subsidy 1,149,574 2,937,114 Non COVID Response 02101 Transport Allowance 790,188 344,872 803,929 Non COVID Response 357,305 Non COVID Response 02101 Utility Allowance 351,198 153,277 02101 Furniture Allow 295,821 105,109 286,546 Non COVID Response 02101 Leave Transport Grant 02101 Yearly Increment/Promotion **PERSONNEL COST TOTAL** 13,207,143 5,658,541 13,372,325 2202 **OVERHEAD COST** 220201 TRAVEL& TRANSPORT - GENERAL 22020102 | 02101 | Local Travel & Transport - Others 70,000,000 4,628,750 44,503,750 Non COVID Response 220202 **UTILITIES - GENERAL** 2,446,000 Non COVID Response 22020202 | 02101 | Telephone Charges 3,000,000 53,000 22020203 02101 Internet Access Charges 22020204 02101 satellite broadcasting access charges 600,000 22,000 322,000 Non COVID Response 22020205 02101 Water Rates 500,000 250,000 Non COVID Response 220203 MATERIALS & SUPPLIES - GENERAL 22020301 02101 Office Stationeries/Computer Consumables 2,500,000 205,505 2,643,280 Non COVID Response 22020303 | 02101 | newspapers 600,000 Non COVID Response 500,000 200,000 22020304 02101 magazines & periodicals 50,000 Non COVID Response 50,000 22020305 02101 printing of non security documents 500,000 665,000 Non COVID Response 205,000 22020311 02101 food stuff / catering materials supplies 40,000,000 28,197,000 54,020,000 Non COVID Response

011100200100 MDA: ADMIN CODE **DEPUTY GOVERNOR'S OFFICE** Actual **Approved** Economic Fund **Approved Details of Expenditure Expenditure** Revised **COVID-Responsive** Code Code **Estimates 2020** Jan - May 2020 Estimates 2020 or Not 2 Ħ Ħ Ħ 220204 **MAINTENANCE SERVICES - GENERAL** 1,355,200 22020401 02101 maintenance of motor vehicle / transport equipment 9,000,000 10,007,700 Non COVID Response 02101 Maintenance of Office/Government Quarters Furniture 22020402 500,000 86,000 586,000 Non COVID Response 22020403 02101 Maintenance of Office Building / Residential Otrs 1,669,300 6,669,300 Non COVID Response 5,000,000 22020404 02101 Maintenance of Office / IT Equipments 1,000,000 1,008,500 Non COVID Response 22,000 22020405 02101 maintenance of plants/generators 642,500 1,543,000 Non COVID Response 1,500,000 22020406 | 02101 | Other Maintenance Services 11,000,000 2,922,200 13,247,200 Non COVID Response 22020411 02101 maintenance of communication equipments 200,000 200,000 Non COVID Response 220205 TRAINING - GENERAL 22020501 | 02101 | Local Training 4,198,750 Non COVID Response 3,500,000 698,750 220206 OTHER SERVICES - GENERAL Security Serv. (Enforcement of COVID 19 22020601 02101 Lockdown/Cordination) & Others 1,000,000 32,600 430,000,000 COVID Response 22020605 02101 cleaning & fumigation services 3,700,000 3,679,000 6,000,000 Non COVID Response 220208 FUEL & LUBRICANTS - GENERAL 22020801 02101 Motor Vehicle fuel Cost 9,000,000 3,088,602 10,414,427 Non COVID Response 22020803 | 02101 | Plant / Generator Fuel Cost 3,500,000 3,677,500 Non COVID Response 517,000 220209 FINANCIAL CHARGES - GENERAL 22020901 02101 bank charges (other than interest) 600,000 600,000 Non COVID Response 220210 MISCELLANEOUS EXPENSES GENERAL 22021001 02101 Refreshment & Meals 20,000,000 10,180,093 25,000,093 Non COVID Response 22021002 02101 Honorarium & Sitting Allowance 50,000,000 64,294,500 Non COVID Response 28,659,000 22021003 02101 Publicity & Advertisements 1,000,000 1,064,000 Non COVID Response 64,000 22021004 02101 medical expenses-local 5,000,000 6,640,000 Non COVID Response 3,310,000 22021006 02101 postages & courier services 50,000 Non COVID Response 50,000 22021007 | 02101 | Welfare Packages 77,928,500 Non COVID Response 80,000,000 16,085,000 **OVERHEAD COST TOTAL** 323,200,000 106,522,500 768,629,500 RECURRENT EXPENDITURE TOTAL 336,407,143 112,181,041 782,001,825

MDA: STATE BOUNDARY COMMISSION **ADMIN CODE** 011100300100 Actual **Approved Economic** Fund **Approved** Expenditure Revised **COVID-Responsive Details of Expenditure Estimates 2020** Code Code Jan - May 2020 Estimates 2020 or Not # 2 Ħ Ħ 21 PERSONNEL COST SALARIES AND WAGES 2101 210101 SALARIES AND WAGES 21010101 | 02101 | Basic Salary 0 0 0 **PERSONNEL COST TOTAL** 2202 **OVERHEAD COST** 220201 TRAVEL& TRANSPORT - GENERAL 22020101 | 02101 | local travel & transport: training 1,000,000 500,000 Non COVID Response 22020102 02101 local travel & transport: others 3,500,000 4,048,750 Non COVID Response 2,298,750 22020103 02101 international travel & transport: training 22020104 02101 international travel & transport: others 220202 UTILITIES - GENERAL 22020201 02101 electricity charges 22020203 02101 internet access charges 0 22020205 | 02101 | water rates 0 220203 MATERIALS & SUPPLIES - GENERAL 22020301 02101 office stationeries / computer consumables 2,500,000 1,280,000 Non COVID Response 152,000 22020302 02101 books 22020303 | 02101 | newspapers 0 22020304 02101 magazines & periodicals 0 22020305 02101 printing of non security documents 22020308 | 02101 | field & camping materials supplies 1,000,000 500,000 Non COVID Response 22020309 02101 uniforms & other clothing

MDA: STATE BOUNDARY COMMISSION ADMIN CODE 011100300100

MDA:		STATE BOUNDARY COMMISSION		ADMIN CODE	011100300100	
Economic Code	Fund Code	Details of Expenditure	Approved Estimates 2020	Actual Expenditure Jan - May 2020	Approved Revised Estimates 2020	COVID-Responsive or Not
2			Ħ	*	Ħ	
220204		MAINTENANCE SERVICES - GENERAL				
22020401	02101	maintenance of motor vehicle / transport equipment	1,500,000		1,000,000	Non COVID Response
22020402	02101	maintenance of office furniture	0		0	
22020403	02101	maintenance of office building / residential qtrs	0		0	
22020404	02101	maintenance of office / IT equipments	0		0	
22020405	02101	maintenance of plants/generators	1,000,000		500,000	Non COVID Response
22020406	02101	other maintenance services	5,000,000	1,550,000	4,050,000	Non COVID Response
220205		TRAINING - GENERAL			0	
22020501	02101	Local Training	1,000,000		500,000	Non COVID Response
22020502	02101	international training			0	
220207		GENERAL			0	
22020703	02101	legal services	0		0	
22020704	02101	engineering services	0		0	
22020706	02101	surveying services	1,500,000		750,000	Non COVID Response
220208		FUEL & LUBRICANTS - GENERAL			0	
22020801	02101	motor vehicle fuel cost	2,000,000	752,250	2,752,250	Non COVID Response
	02101	plant / generator fuel cost	1,000,000		500,000	Non COVID Response
220209		FINANCIAL CHARGES - GENERAL			0	
22020901		bank charges (other than interest)	500,000		250,000	Non COVID Response
220210		MISCELLANEOUS EXPENSES GENERAL			0	
		refreshment & meals	500,000	280,000	•	Non COVID Response
		honorarium & sitting allowance	1,000,000	703,000	3,703,000	Non COVID Response
		publicity & advertisements	60,000	50,000	250,000	Non COVID Response
		postages & courier services	0	0	0	
		welfare packages	1,500,000	1,500,000	3,500,000	Non COVID Response
22021008	02101	subscription to professional bodies	0		0	
		OVERHEAD COST TOTAL	24,560,000	7,286,000	24,614,000	
		RECURRENT EXPENDITURE TOTAL	24,560,000	7,286,000	24,614,000	

BUDGET MONITORING, PRICE INTELLIGENCE AND PUBLIC PROCURE. UNIT MDA: **ADMIN CODE** 011101000100 Actual Approved Economic Fund Approved **COVID-Responsive Details of Expenditure** Expenditure Revised Code Estimates 2020 Code Jan - May 2020 or Not Estimates 2020 # # Ħ 21 PERSONNEL COST 2101 SALARIES AND WAGES 210101 SALARIES AND WAGES 21010101 | 02101 | Salary 21020101 02101 Non Regular Allowance 21020115 02101 Domestic Staff Allow. 21020121 02101 Entertain, Allow 21020127 02101 Funiture Allowance 21020136 02101 LTG 21020139 02101 Meal Subsidy 21020151 02101 Rent Subsidy 21020166 02101 Transport Allow. 0 **PERSONNEL COST TOTAL** 2202 **OVERHEAD COST** 220201 TRAVEL& TRANSPORT - GENERAL 22020101 02101 local travel & transport: training 3,000,000 1,500,000 Non COVID Response 22020102 | 02101 | Local Travel & Transport - Others 1,500,000 Non COVID Response 3,000,000 220202 **UTILITIES - GENERAL** Telephone Charges 22020203 02101 Internet Access Charges 1,000,000 Non COVID Response 500,000 22020208 | 02101 | software charges/ license renewal 1,000,000 750,000 Non COVID Response 220203 MATERIALS & SUPPLIES - GENERAL 22020301 02101 OFFICE STATIONERIES/COMPUTER CONSUMABLES 2,000,000 2,500,000 Non COVID Response 22020303 02101 PRINTING OF NON SECURITY DOCUMENTS 1,000,000 1,000,000 Non COVID Response 5,000,000 5,000,000 Non COVID Response 22020304 02101 PRINTING OF SECURITY DOCUMENTS 22020305 02101 Printing of Non Security Documents 0 22020306 02101 Printing of Security Documents 0

MDA:	BUDGE	T MONITORING, PRICE INTELLIGENCE AND PUBLIC	PROCURE. UNIT	ADMIN CODE	011101000100	
Economic Code	Fund Code	Details of Expenditure	Approved Estimates 2020	Actual Expenditure Jan - May 2020	Approved Revised Estimates 2020	COVID-Responsive or Not
2			N	Ħ	Ħ	
220204		MAINTENANCE SERVICES - GENERAL				
22020401	02101	Maintenance of Motor Vehicle/Transport Equipment	1,000,000	991,500	500,000	Non COVID Response
22020403	02101	Maintenance of Office Building / Residential Qtrs	0		0	
22020405	02101	maintenance of plants/generators	500,000		500,000	Non COVID Response
22020404	02101	Maintenance of Office/IT Equipment	500,000		1,500,000	Non COVID Response
22020406	02101	Other Maintenance Services	500,000		2,000,000	Non COVID Response
220205		TRAINING - GENERAL			0	
22020501	02101	Local Training	3,000,000		5,000,000	Non COVID Response
22020502		international training	0		0	
		CONSULTING & PROFESSIONAL SERVICES -			_	
220207		GENERAL			0	
		INFORMATION TECHNOLOGY CONSULTING	1,500,000		750,000	Non COVID Response
		ENGINEERING SERVICES	0		0	
		SURVEYING SERVICES	0		0	
220208		fuel & lubricants - general			0	
		motor vehicle fuel cost	1,000,000		1,500,000	Non COVID Response
		Other Transport Equipment Fuel Cost	0		0	
	02101	Other Transport Equipment fuel cost	0		0	
220210		MISCELLANEOUS EXPENSES GENERAL				
		Refreshment and Meals	0		0	
		Honorarium & Sitting Allowance	0		0	
		publicity & advertisements	1,000,000			Non COVID Response
22021007	02101	Welfare Packages	3,500,000		5,000,000	Non COVID Response
		OVERHEAD COST TOTAL	28,000,000	3,486,650	35,150,000	
		RECURRENT EXPENDITURE TOTAL	28,000,000	3,486,650	35,150,000	

MDA: **GOVERNOR'S OFFICE ADMIN CODE** 011101300100 Actual Approved **Approved** Fund **Economic COVID-Responsive Details of Expenditure** Expenditure Revised Code Code Estimates 2020 Jan - May 2020 Estimates 2020 or Not 2 Ħ Ħ # 21 PERSONNEL COST 2101 SALARIES AND WAGES 210101 SALARIES AND WAGES 21010101 02101 BASIC SALARY 84,614,884 50,591,739 84,614,884 Non COVID Response 02101 Transp. Allow. 1,471,581 Non COVID Response 1,471,581 191,513 02101 Rent Subsidy Allow. 27,407,347 16,089,131 27,407,347 Non COVID Response 02101 Utility Allow. 6,655,650 3,465,154 6,655,650 Non COVID Response 02101 Meal Subsidy 359,938 228,669 359,938 Non COVID Response 02101 Hazard Allow. 1,103,100 686,199 1,103,100 Non COVID Response 02101 Furnit, Allow 6,120,000 2,870,523 6,120,000 Non COVID Response 668,383 804,501 Non COVID Response 02101 Induce. Allow 804,501 02101 Shift Duty Allow. 1,692,795 1,692,795 Non COVID Response 907,310 02101 Leave Transport Grant 02101 Yearly Increment/Promotion **PERSONNEL COST TOTAL** 130,229,796 75,698,621 130,229,796 21010103 02101 Consolidated Revene Fund Charges - Salaries 02101 Monthly Sal. 223,354,008 100,551,539 228,639,989 Non COVID Response 02101 Accomm 02101 Const. Allow. 02101 Domestic Staff Allow. 02101 Dressing Allow. 02101 Entertain. Allow 02101 Furnit, Allow. 02101 Hardship Allow.

MDA: **GOVERNOR'S OFFICE ADMIN CODE** 011101300100 Actual **Approved Economic** Fund **Approved Details of Expenditure** Revised **COVID-Responsive** Expenditure **Estimates 2020** Code Code Jan - May 2020 Estimates 2020 or Not 2 Ħ N Ħ 02101 Medical Allow. 02101 Newspa./Med. Allow. 02101 PA Allow. 02101 Rent Subsidy 02101 Utility Allow. 02101 Veh. Maint. Allow. 02101 Leave Transport Grant **CRF CHARGES SALARIES TOTAL** 223,354,008 100,551,539 228,639,989 2201 SOCIAL BENEFITS 220101 SOCIAL BENEFITS 22010101 | 02101 | Gratuity 50,000,000 13,121,750 27,121,750 Non COVID Response 2202 **OVERHEAD COST** 220201 TRAVEL& TRANSPORT - GENERAL 22020102 | 02101 | Local Travel & Transport - Others 10,000,000 4,104,750 8,752,750 Non COVID Response 22020104 02101 International Travel - Others 500,000,000 298,908,393 536,968,568 Non COVID Response 220202 **UTILITIES - GENERAL** 22020203 02101 Internet Access Charges 500,000 500,000 Non COVID Response 220203 **MATERIALS & SUPPLIES - GENERAL** 22020301 02101 Office Stationeries/Computer Consumables 50,000,000 Non COVID Response 31,500,000 31,243,200 22020305 02101 Printing of Non Security Documents 1,000,000 3,000,000 Non COVID Response 220204 MAINTENANCE SERVICES - GENERAL 22020401 02101 Maintenance of Motor Vehicle/Transport Equipment 15,500,000 14,811,500 25,000,000 Non COVID Response 1,500,000 1,450,000 Non COVID Response 22020402 02101 Maintenance of Office/Government Quarters Furniture 700,000 22020403 02101 Maintenance of Office Building / Residential Qtrs 10,000,000 2,000,000 15,000,000 Non COVID Response 22020404 02101 Maintenance of Office / IT Equipments 820,000 6,800,000 Non COVID Response 800,000

MDA: **GOVERNOR'S OFFICE ADMIN CODE** 011101300100 Actual **Approved** Economic Fund **Approved COVID-Responsive Details of Expenditure** Expenditure Revised Code Code Estimates 2020 Jan - May 2020 Estimates 2020 or Not 2 Ħ N Ħ 22020406 02101 Other Maintenance Services (Liaison Offices) 75,000,000 36,725,000 135,600,000 Non COVID Response 22020407 02101 Maintenance of Aircrafts 220205 TRAINING - GENERAL 22020501 | 02101 | Local Training 10,000,000 Non COVID Response 20,000,000 220206 OTHER SERVICES - GENERAL 22020604 02101 Security Vote (Including Operations) 3,245,000,000 3,225,044,533 4,500,000,000 Non COVID Response 22020605 02101 Cleaning & Fumigation Services 5,000,000 10,000,000 Non COVID Response 1,500,000 220207 **GENERAL** 22020701 02101 Financial Consulting 22020704 02101 Engineering Services 22,000,000 74,000,000 Non COVID Response 21,073,875 220208 FUEL & LUBRICANTS - GENERAL 22020801 02101 Motor Vehicle fuel Cost 600,000 316,000 Non COVID Response 42,000 22020803 | 02101 | Plant / Generator Fuel Cost 300,000 150,000 Non COVID Response 220209 FINANCIAL CHARGES - GENERAL 22020904 02101 Other CRF Bank Charges 15,000,000 1,995,956 16,995,956 Non COVID Response 220210 MISCELLANEOUS EXPENSES GENERAL 22021002 02101 Honorarium & Sitting Allowance 154,251,250 Non COVID Response 150,000,000 42,507,183 22021003 02101 Publicity & Advertisements 10,000 100,000 Non COVID Response 02101 | Welfare Packages 196,000,000 450,000,000 Non COVID Response 22021007 195,033,173 22021021 02101 Special Days/Celebrations 500,000 1,000,000 Non COVID Response 2204 **GRANTS AND CONTRIBUTIONS GENERAL** 220401 LOCAL GRANTS AND CONTRIBUTIONS 22040109 02101 Grants to Communities/NGOs 25,000,000 Non COVID Response 50,000,000 3,876,489,563 **OVERHEAD COST TOTAL** 4,350,230,000 6,024,884,524 RECURRENT EXPENDITURE TOTAL 4,753,813,804 4,065,861,473 6,410,876,059

MDA: **SEMA** ADMIN CODE 011101300200 Actual **Approved** Economic Fund **Approved COVID-Responsive Details of Expenditure** Expenditure Revised Code Code **Estimates 2020** Jan - May 2020 Estimates 2020 or Not 2 Ħ Ħ Ħ 21 PERSONNEL COST 2101 SALARIES AND WAGES 210101 SALARIES AND WAGES 21010101 02101 BASIC SAL. 10,078,052 8,376,214 Non COVID Response 817,675 02101 Meal Subsidy 744,879 569,113 Non COVID Response 10,454 02101 Rent Subsidy 174,380 3,933,723 Non COVID Response 5,012,457 02101 Transport Allow. 52,314 792,308 Non COVID Response 986,659 938,632 23,251 727,225 Non COVID Response 02101 Utility Allow 02101 Hazard Allow. 1,938,049 308,715 1,762,251 Non COVID Response 02101 Leave Transport Grant 0 02101 | Yearly Increament/Promotion **PERSONNEL COST TOTAL** 19,698,728 1,386,789 16,160,835 **OVERHEAD COST** 2202 TRAVEL& TRANSPORT - GENERAL 220201 22020102 | 02101 | Local Travel & Transport - Others 1,216,375 608,188 Non COVID Response 220202 **UTILITIES - GENERAL** 22020202 | 02101 | Telephone Charges 0 220203 **MATERIALS & SUPPLIES - GENERAL** 22020301 02101 Office Stationeries/Computer Consumables 1,200,000 600,000 Non COVID Response 02101 Drugs/Laboratory/Medical Supplies 500,000 250,000 Non COVID Response 22020307 22020311 02101 Food Stuff/Catering Materials Supplies 235,000,000 COVID Response 156,000,000 130,417,750 220204 **MAINTENANCE SERVICES - GENERAL** 22020401 02101 Maintenance of Motor Vehicle/Transport Equipment 3,500,000 Non COVID Response 1,700,000 50,000 22020402 02101 Maintenance of Office/Govt. Quarters Furniture 60,000 500,000 Non COVID Response 87,000 22020404 02101 Maintenance of Office / IT Equipments 50,000 Non COVID Response 100,000

MDA:		SEMA		ADMIN CODE	011101300200	
Economic Code	Fund Code	Details of Expenditure	Approved Estimates 2020	Actual Expenditure Jan - May 2020	Approved Revised Estimates 2020	COVID-Responsive or Not
2			N	#	Ħ	
220205		TRAINING - GENERAL				
22020501	02101	Local Training	1,350,000		675,000	Non COVID Response
220206		OTHER SERVICES - GENERAL			0	
22020603	02101	Residential Rent	0		0	
220208		FUEL & LUBRICANTS - GENERAL			0	
22020801	02101	Motor Vehicle fuel Cost	1,000,000	120,000	650,000	Non COVID Response
22020803	02101	Plant / Generator Fuel Cost	300,000	28,000	200,000	Non COVID Response
220209		FINANCIAL CHARGES - GENERAL			0	
22020901	02101	bank charges (other than interest)	500,000		250,000	Non COVID Response
220210		MISCELLANEOUS EXPENSES GENERAL			0	
22021001	02101	Refrement and Meals	0		0	
22021002	02101	Honorarium & Sitting Allowance	0		5,000,000	Non COVID Response
22021003	02101	Publicity and Adverts	0		200,000	Non COVID Response
22021006	02101	Postages & Courier Services	0		10,000	Non COVID Response
22021007	02101	Welfare Packages (Financial Assistance)	35,000,000	34,559,078	150,000,000	COVID Response
		OVERHEAD COST TOTAL	198,926,375	165,261,828	397,493,188	
		RECURRENT EXPENDITURE TOTAL	218,625,103	166,648,617	413,654,023	

MDA: **BAUCHI STATE SOCIAL INVESTMENT OFFICE ADMIN CODE** 011101300400 Actual Approved Fund Economic **Approved** Revised **COVID-Responsive Details of Expenditure** Expenditure **Estimates 2020** Code Code Jan - May 2020 Estimates 2020 or Not 2 Ħ Ħ N 21 PERSONNEL COST 2101 SALARIES AND WAGES 210101 SALARIES AND WAGES 02101 Basic Salary 0 0 **PERSONNEL COST TOTAL** 2202 **OVERHEAD COST** TRAVEL& TRANSPORT - GENERAL 220201 22020102 02101 Local Travel & Transport - Others 5,000,000 4,000,000 Non COVID Response 220202 **UTILITIES - GENERAL** 0 Non COVID Response 22020201 02101 Electricity Charges 360,000 180,000 Non COVID Response 1,000,000 Non COVID Response 22020203 02101 Internent Access Charges 2,000,000 MATERIALS & SUPPLIES - GENERAL 220203 22020301 02101 Office Stationeries/Computer Consumables 1,250,000 Non COVID Response 2,500,000 5,000,000 Non COVID Response 22020305 02101 Printing of Non security Documents 5,000,000 220204 MAINTENANCE SERVICES - GENERAL 22020401 02101 Maintenance of Motor vehicles/Transport Equipment 1,000,000 500,000 Non COVID Response 22020404 02101 Maintenance of Office /IT Equipments 22020405 02101 Maintenance of Plants/Generators 250,000 Non COVID Response 500,000 220205 TRAINING - GENERAL 22020501 | 02101 | Local Training 2,000,000 1,000,000 Non COVID Response 220206 OTHER SERVICES - GENERAL 22020605 02101 Cleaning & Fumigation Services 0 200,000 Non COVID Response 220208 FUEL & LUBRICANTS - GENERAL 22020801 02101 Motor Vehicle fuel Cost 1,000,000 500,000 Non COVID Response 22020803 | 02101 | Plant / Generator Fuel Cost 500,000 250,000 Non COVID Response 220209 FINANCIAL CHARGES - GENERAL 22020904 02101 Other CRF Bank Charges 250,000 Non COVID Response 500,000 220210 MISCELLANEOUS EXPENSES GENERAL 22021001 | 02101 | Refreshment & Meals 500,000 Non COVID Response 1000000 22021002 02101 Honorarium & Sitting Allowance 2,500,000 Non COVID Response 5000000 22021003 02101 Publicity & Advertisements 2,500,000 Non COVID Response 5000000 22021007 02101 Welfare Packages 5000000 2,500,000 Non COVID Response 36,360,000 22,380,000 **OVERHEAD COST TOTAL** 22,380,000 RECURRENT EXPENDITURE TOTAL 36,360,000

MDA: CIVIL SERVICE COMMISSION ADMIN CODE 011101300500 Actual Approved Economic Fund **Approved COVID-Responsive** Expenditure Revised **Details of Expenditure Estimates 2020** Code Code Jan - May 2020 **Estimates 2020** or Not 2 Ħ Ħ 21 PERSONNEL COST 2101 SALARIES AND WAGES 210101 SALARIES AND WAGES 10,181,887 9,866,038 Non COVID Response 21010101 | 02101 | Basic Salary 3,652,270 02101 Meal Subsidy 372,581 65,182 318,769 Non COVID Response 02101 Rent Subsidy 3,207,665 Non COVID Response 3,413,363 1,074,437 02101 Transport Allow 910,331 322,331 877,041 Non COVID Response 02101 Utility Allow 395,234 382,778 Non COVID Response 143,258 02101 CSC Allow 1,286,448 505,097 1,269,385 Non COVID Response 02101 Furn. Allow 103,578 576,340 Non COVID Response 685,729 02101 Sec. Allow. 12,000 Non COVID Response 12,000 5,000 02101 Shift Allow. 470,794 86,112 405,734 Non COVID Response 02101 Leave Transport Grant 02101 Yearly Increment/Promotion 17,728,367 5,957,266 PERSONNEL COST TOTAL 16,915,750 2202 **OVERHEAD COST** 220201 TRAVEL& TRANSPORT - GENERAL 22020102 02101 Local Travel & Transport - Others 2,000,000 1,084,250 Non COVID Response 144,250 220202 **UTILITIES - GENERAL** 22020204 | 02101 | satellite broadcasting access charges 170,000 51,200 122,700 Non COVID Response 220203 MATERIALS & SUPPLIES - GENERAL 22020301 02101 Office Stationeries/Computer Consumables 1,484,900 Non COVID Response 2,500,000 324,900 22020302 02101 books 22020303 02101 newspapers 470,000 313,000 Non COVID Response 78,000 22020304 02101 Magazines & Periodicals 0 22020305 02101 Printing of Non Security Documents 500,000 250,000 Non COVID Response 50,000 22020309 02101 uniforms & other clothing

MDA: **ADMIN CODE** CIVIL SERVICE COMMISSION 011101300500 Actual Approved **Approved** Economic Fund **COVID-Responsive Details of Expenditure Expenditure** Revised Code Code Estimates 2020 or Not Jan - May 2020 Estimates 2020 Ħ Ħ Ħ 2 220204 MAINTENANCE SERVICES - GENERAL 22020401 02101 Maintenance of Motor Vehicle/Transport Equipment 1,000,000 700,000 Non COVID Response 324,200 22020404 02101 Maintenance of Office / IT Equipments 500,000 399,650 1,000,000 Non COVID Response 22020405 02101 Maintenance of Plants/Generators 250,000 150,000 Non COVID Response 22020406 02101 Other Maintenance Services 100,000 49,500 65,000 Non COVID Response 220205 TRAINING - GENERAL 22020501 | 02101 | Local Training 1,000,000 1,000,000 Non COVID Response 220206 OTHER SERVICES - GENERAL 22020601 02101 Security Services 50,000 25,000 Non COVID Response 22020605 02101 cleaning & fumigation services 94,300 Non COVID Response 100,000 54,300 220208 FUEL & LUBRICANTS - GENERAL 560,000 Non COVID Response 22020801 02101 Motor Vehicle fuel Cost 1,000,000 135,000 22020803 02101 Plant / Generator Fuel Cost 1,000,000 643,000 Non COVID Response 173,000 220210 MISCELLANEOUS EXPENSES GENERAL 22021001 02101 Refreshment & Meals 2,000,000 1,540,000 Non COVID Response 730,000 22021002 02101 Honorarium & Sitting Allowance 10,000,000 2,526,000 6,612,000 Non COVID Response 22021003 02101 Publicity & Advertisements 250,000 Non COVID Response 500,000 22021006 02101 Postages & Courier Services 50,000 25,000 Non COVID Response 23,190,000 5,040,000 15,919,150 **OVERHEAD COST TOTAL** RECURRENT EXPENDITURE TOTAL 40,918,367 10,997,266 32,834,900

MDA: LOCAL GOVERNMENT SERVICE COMMISSION ADMIN CODE 011101300600

1DA.		LOCAL GOVERNMENT SERVICE COMMISSION		ADMIN CODE	011101300000	
Economic Code	Fund Code	Details of Expenditure	Approved Estimates 2020	Actual Expenditure Jan - May 2020	Approved Revised Estimates 2020	COVID-Responsiv or Not
2			N	Ħ	N	
21		PERSONNEL COST				
2101		SALARIES AND WAGES				
210101		SALARIES AND WAGES				
21010101	02101	BASIC SAL.	7,581,945	4,237,221	8,199,274	Non COVID Response
	02101	Meal Subsidy	360,722	67,622		Non COVID Response
	02101	Rent Subsidy	3,970,374	1,162,540	3,672,253	Non COVID Response
	02101	Transport Allow.	959,888	348,762	928,258	Non COVID Response
	02101	Utility Allow	590,061	155,005	535,142	Non COVID Response
	02101	Furniture Allow	480,812	134,737	461,216	Non COVID Response
	02101	Secretarial Allowances	132,634	11,332	105,142	Non COVID Response
	02101	Shift Duty Allow	345,636	49,237	288,769	Non COVID Response
	02101	Leave Transport Grant	0		0	
	02101	Yearly Increment/Promotion	0		0	
		PERSONNEL COST TOTAL	14,422,071	6,166,457	14,500,975	
2202		OVERHEAD COST				
220201		TRAVEL& TRANSPORT - GENERAL				
22020102	02101	Local Travel & Transport - Others	2,000,000	6,000	1,000,000	Non COVID Response
220202		UTILITIES - GENERAL			0	
		Telephone Charges	0		0	
	02101	Water Rates	50,000		25,000	Non COVID Response
220203		MATERIALS & SUPPLIES - GENERAL			0	
		Office Stationeries/Computer Consumables	2,500,000	20,500	1,250,000	Non COVID Response
		newspapers	500,000		250,000	Non COVID Response
		Printing of Non Security Documents	1,000,000		500,000	Non COVID Response
22020305	02101	Production, Publication and Circulation of Annual	500,000		250,000	Non COVID Response

MDA: LOCAL GOVERNMENT SERVICE COMMISSION ADMIN CODE 011101300600

MDA:		LUCAL GOVERNMENT SERVICE COMMISSION		ADMIN CODE	011101300600	
Economic Code	Fund Code	Details of Expenditure	Approved Estimates 2020	Actual Expenditure Jan - May 2020	Approved Revised Estimates 2020	COVID-Responsive
2			Ħ	N	Ħ	
220204		MAINTENANCE SERVICES - GENERAL				
		Maintenance of Motor Vehicle/Transport Equipment	1,500,000		350,000	Non COVID Response
		Maintenance of Office/Government Quarters Furniture	0		0	
		Maintenance of Office Building/Residential Quarters	900,000		450,000	Non COVID Response
22020405	02101	Maintenance of Plants/Generators	500,000			Non COVID Response
22020407	02101	other maintenance services	850,000		425,000	Non COVID Response
22020406	02101	Maintenance of Communication Equipment	0		0	
220205		TRAINING - GENERAL			0	
	02101	Local Training	10,000,000		5,000,000	Non COVID Response
220206		OTHER SERVICES - GENERAL			0	
		cleaning & fumigation services	200,000			Non COVID Response
	02101	Security Services	1,700,000		850,000	Non COVID Response
<i>220207</i>		CONSULTING & PROFESSIONAL SERVICES -			0	
	02101	Financial Consulting	0		0	
220208		FUEL & LUBRICANTS - GENERAL			0	
		motor vehicle fuel cost	1,000,000		250,000	Non COVID Response
220209		financial charges - general				
	02101	bank charges (other than interest)	50,000	234	25,104	Non COVID Response
220210		MISCELLANEOUS EXPENSES GENERAL			0	
		Refreshment & Meals	4,000,000			Non COVID Response
		Honorarium & Sitting Allowance	5,000,000	,		Non COVID Response
		Publicity & Advertisements	100,000		50,000	Non COVID Response
		medical expenses-local	0		0	
		Welfare Packages	500,000			Non COVID Response
		Subscription to Professional Bodies	300,000			Non COVID Response
22021014	02101	Annual Budget Expenses and Administration	300,000		·	Non COVID Response
		OVERHEAD COST TOTAL	33,450,000			
		RECURRENT EXPENDITURE TOTAL	47,872,071	6,221,691	31,226,079	

MDA: STATE INDEPENDENT ELECTORAL COMMISSION ADMIN CODE 011101300700

MUA		STATE INDEPENDENT ELECTORAL COMMISSION		ADMIN CODE	011101300700	
Economic Code	Fund Code	Details of Expenditure	Approved Estimates 2020	Actual Expenditure Jan - May 2020	Approved Revised Estimates 2020	COVID-Responsive or Not
2			N	N	N	
21		PERSONNEL COST				
2101		SALARIES AND WAGES				
210101		SALARIES AND WAGES				
21010101	02101	BASIC SALARY	22,868,200	6,283,941	20,908,089	Non COVID Response
	02101	Meal Subsidy	528,258	113,360	464,210	Non COVID Response
	02101	Rent Subsidy	6,860,468	1,883,682	6,273,524	Non COVID Response
		Trans. Allow.	2,058,134	565,105	1,882,053	Non COVID Response
	02101	Utility Allow.	914,726	251,157	836,468	Non COVID Response
		Furniture Allow.	608,915	227,511	593,027	Non COVID Response
	02101	Leave Transport Grant	0		0	
	02101	Yearly Increment/Promotion	0		0	
		PERSONNEL COST TOTAL	33,838,702	9,324,756	30,957,370	
2202		OVERHEAD COST				
220201		TRAVEL& TRANSPORT - GENERAL				
	02101	Local Travel & Transport - Others	2,000,000	791,361	1,356,361	Non COVID Response
220202		UTILITIES - GENERAL			0	
		telephone charges	0		0	
220203		MATERIALS & SUPPLIES - GENERAL				
		Office Stationeries/Computer Consumables	2,000,000	165,300	1,053,500	Non COVID Response
		newspapers	0		0	
		Printing of Non Security Documents	500,000		250,000	Non COVID Response
		Printing of Security Documents	500,000		250,000	Non COVID Response
		Magazines & Periodicals	0		0	
	02101	field & camping materials supplies	0		0	
220204		MAINTENANCE SERVICES - GENERAL			0	
22020401	02101	Maintenance of Motor Vehicle/Transport Equipment	3,500,000	104,000	1,803,000	Non COVID Response
		Maintenance of Office/Government Quarters Furniture	500,000	15,000		Non COVID Response
		Maintenance of Office Building / Residential Qtrs	500,000	105,300	314,300	Non COVID Response
22020404	02101	Maintenance of Office / IT Equipments	250,000	8,000	125,000	Non COVID Response
22020405	02101	Maintenance of Plants/Generators	500,000		250,000	Non COVID Response

MDA: STATE INDEPENDENT ELECTORAL COMMISSION ADMIN CODE 011101300700 Actual Approved **Economic** Fund **Approved COVID-Responsive** Revised **Details of Expenditure** Expenditure **Estimates 2020** Code Code Jan - May 2020 or Not Estimates 2020 Ħ N 220205 TRAINING - GENERAL 22020501 02101 Local Training 1,000,000 500,000 Non COVID Response 220206 **OTHER SERVICES - GENERAL** 22020601 | 02101 | Security Services 500,000 151,700 305,500 Non COVID Response 22020602 02101 Office Rent 3,000,000 1,500,000 Non COVID Response **GENERAL** 220207 22020701 02101 Financial Consulting 0 22020703 | 02101 | Legal Services 0 220208 FUEL & LUBRICANTS - GENERAL 22020801 02101 Motor Vehicle fuel Cost 1,200,000 3,000,000 Non COVID Response 1,106,700 22020803 | 02101 | Plant / Generator Fuel Cost 500,000 250,000 Non COVID Response 220209 financial charges - general 22020901 | 02101 | bank charges (other than interest) 50,000 Non COVID Response 100,000 220210 MISCELLANEOUS EXPENSES GENERAL 1,000,000 Non COVID Response 22021001 02101 Refreshment & Meals 3,500,000 502,600 22021002 02101 honorarium & sitting allowance 2,000,000 1,230,000 Non COVID Response 240,000 22021003 02101 Publicity & Advertisements 500,000 250,000 Non COVID Response 22021006 | 02101 | Postages and Courier Services 100,000 50,000 Non COVID Response 22021007 | 02101 | Welfare Packages 1,000,000 510,000 Non COVID Response 25,000 22021020 02101 Election Logistics Support 220401 LOCAL GRANTS AND CONTRIBUTIONS 22040109 02101 Grants to Communities/NGOs 3,214,961 14,312,661 **OVERHEAD COST TOTAL** 23,650,000 12,539,717 RECURRENT EXPENDITURE TOTAL 57,488,702 45,270,031

MDA: AGENCY FOR ORPHANS AND VULNERABLE CHILDREN ADMIN CODE 011101300800 Actual Approved **Economic** Fund **Approved COVID-Responsive Expenditure** Revised **Details of Expenditure** Estimates 2020 Code Code Jan - May 2020 **Estimates 2020** or Not 2 Ħ Ħ Ħ PERSONNEL COST 21 2101 SALARIES AND WAGES 210101 SALARIES AND WAGES 21010101 | 02101 | Salary **PERSONNEL COST TOTAL** 2202 **OVERHEAD COST** 220201 TRAVEL& TRANSPORT - GENERAL 22020102 02101 Local Travel & Transport - Others 1,500,000 3,500,000 Non COVID Response 22020104 08306 International Travel and Transport - Others 220202 **UTILITIES - GENERAL** 22020203 02101 internet access charges 0 MATERIALS & SUPPLIES - GENERAL 220203 22020301 02101 Office Stationeries/Computer Consumables 3,000,000 6,000,000 Non COVID Response 22020302 02101 Books 6,000,000 Non COVID Response 6,500,000 22020303 02101 Newspapers 22020304 02101 Magazines & Periodicals 22020305 02101 Printing of Non-Security Documents 3,000,000 1,500,000 Non COVID Response 22020306 02101 Printing of Security Documents 1,000,000 500,000 Non COVID Response 22020307 02101 Drugs/Laboratory/Medical Supplies 2,000,000 8,000,000 Non COVID Response 22020309 02101 Uniform and Other Clothing 2,000,000 Non COVID Response 22020311 02101 Food Stuff/Catering Materials Supplies 15,000,000 Non COVID Response 13,000,000 220204 MAINTENANCE SERVICES - GENERAL 22020401 02101 Maintenance of Motor Vehicle/Transport Equipment 3,500,000 Non COVID Response 3,000,000 22020402 02101 Maintenance of Office/Government Quarters Furniture 0 22020404 08306 Maintenance of Office / IT Equipments 22020405 02101 Maintenance of Plants/Generators 1,500,000 Non COVID Response 3,000,000 22020406 02101 Other Maintenance Services 5,000,000 10,000,000 Non COVID Response 220205 TRAINING - GENERAL 22020501 02101 Local Training 2,000,000 Non COVID Response 4,000,000

MDA: AGENCY FOR ORPHANS AND VULNERABLE CHILDREN ADMIN CODE 011101300800

MDA:	AGENC	Y FOR ORPHANS AND VULNERABLE CHILDREN		ADMIN CODE	011101300800	
Economic Code	Fund Code	Details of Expenditure	Approved Estimates 2020	Actual Expenditure Jan - May 2020	Approved Revised Estimates 2020	COVID-Responsive or Not
2			Ħ	N	N	
220206		OTHER SERVICES - GENERAL				
22020601	02101	Security Services	0		1,000,000	Non COVID Response
22020602	02101	Office rent	0		0	
22020603	02101	Residential Rent	0		0	
22020605	02101	Cleaning and Fumigation Services	1,000,000		500,000	Non COVID Response
220207		CONSULTING & PROFESSIONAL SERVICES - GEN			0	
22020701	02101	Financial Consulting	0		3,000,000	Non COVID Response
22020703	02101	Legal Services	0		0	
220208		FUEL & LUBRICANTS - GENERAL			0	
22020801	02101	Motor Vehichle Fuel Cost	3,000,000		3,500,000	Non COVID Response
22020803	02101	Plant/Generator Fuel Cost	1,000,000		500,000	Non COVID Response
220209		FINANCIAL CHARGES - GENERAL			0	
22020901	02101	Bank Charges (Other than Interest)	200,000		1,000,000	Non COVID Response
220210		MISCELLANEOUS EXPENSES GEN.			0	
22021002	08306	Honorarium & Sitting Allowance	4,000,000		4,000,000	Non COVID Response
22021003	02101	Publicity & Advertisements	0		6,000,000	Non COVID Response
22021004	02101	Medical Expenses - Local	0		0	
22021006	02101	Postages & Courier Services Welfare Packages (OVC 7 Thematics	300,000		150,000	Non COVID Response
		Interventions General) Public Officers/Civil Servants				
		Contriubution to OVC (Trust Funds)	280,000,000		300,000,000	Non COVID Response
		Sporting Activities	0		0	
	02101	Special Days/Celebrations	0		0	
220401		LOCAL GRANTS AND CONTR.			0	
	08306	Grants to Communities/NGOs	0		0	
220501		SUBSIDY TO PUBLIC/PUBLIC INSTIT.			0	
22050102	08306	Meal Subsidy	1,500,000		, ,	Non COVID Response
		OVERHEAD COST TOTAL	336,000,000		, , ,	
		RECURRENT EXPENDITURE TOTAL	336,000,000	0	380,150,000	

MDA:		MINISTRY OF SPECIAL DUTIES		ADMIN CODE	011101900100	
Economic Code	Fund Code	Details of Expenditure	Approved Estimates 2020	Actual Expenditure Jan - May 2020	Approved Revised Estimates 2020	COVID-Responsive or Not
2			Pł.	Ħ	74	1
21		PERSONNEL COST				
2101 210101		SALARIES AND WAGES SALARIES AND WAGES				
210101	2101	Basic Salary	0	0	0	
21010101	2101	PERSONNEL COST	0	0	_	1
2202		OVERHEAD COST				1
220201		TRAVEL& TRANSPORT - GENERAL				
	02101	Local Travel & Transport - Others	3,000,000	277,750	2,777,750	Non COVID Response
220202		UTILITIES - GENERAL	, ,	,	, ,	·
	02101	Internet Access Charges	0		0	
220203		MATERIALS & SUPPLIES - GENERAL				
22020301	02101	Office Stationeries/Computer Consumables	2,000,000	170,000	1,030,000	Non COVID Response
22020305	02101	Printing of Non Security Documents	1,000,000	105,000		Non COVID Response
220204		MAINTENANCE SERVICES - GENERAL	, ,	,	•	•
22020401	02101	Maintenance of Motor Vehicle/Transport Equipment	1,000,000		500,000	Non COVID Response
22020402	02101	Maintenance of Office/Government Quarters Furniture			0	-
22020403	02101	Maintenance of Office Building / Residential Qtrs	10,000,000	175,000	5,000,000	Non COVID Response
22020404	02101	Maintenance of Office / IT Equipments	0		100,000	Non COVID Response
	02101	Other Maintenance Services	0		500,000	Non COVID Response
220205		TRAINING - GENERAL				
22020501	02101	Local Training	5,000,000		2,500,000	Non COVID Response
220206		OTHER SERVICES - GENERAL			0	
	02101	Cleaning & Fumigation Services	1,000,000		500,000	Non COVID Response
220208		FUEL & LUBRICANTS - GENERAL			0	
		Motor Vehicle fuel Cost	500,000			Non COVID Response
	02101	Plant / Generator Fuel Cost	400,000	40,000	1,200,000	Non COVID Response
220210		MISCELLANEOUS EXPENSES GENERAL				
		Refreshment & Meals	0	0		Non COVID Response
		Honorarium & Sitting Allowance	100,000			Non COVID Response
		Publicity & Advertisements	1,500,000			Non COVID Response
		Welfare Packages	5,000,000			Non COVID Response
	02101	Special Days/Celebrations	5,000,000		1,000,000	Non COVID Response
220401		LOCAL GRANTS AND CONTRIBUTIONS	_		0	
22040109	02101	Grants to Communities/NGOs	0	4 040 000		Non COVID Response
		OVERHEAD COST TOTAL	35,500,000			
		RECURRENT EXPENDITURE TOTAL	35,500,000	1,013,000	23,742,750	

MDA: OFFICE OF THE CHIEF OF STAFF

ADMIN CODE 011110500100

Economic Code	Fund Code	Details of Expenditure	Approved Estimates 2020	Actual Expenditure Jan - May 2020	Approved Revised Estimates 2020	COVID-Responsive or Not
2			N	N	N	
21		PERSONNEL COST				
2101		SALARIES AND WAGES				
210101		SALARIES AND WAGES				
21010101	02101	Salary	0		0	
		PERSONNEL COST TOTAL	0	0	0	
2202		OVERHEAD COST				
220201		TRAVEL& TRANSPORT - GENERAL				
22020101	02101	Local Travel & Transport - Training	4,000,000	60,000	2,060,000	Non COVID Response
22020102	02101	Local Travel & Transport - Others	20,000,000	189,000	10,189,000	Non COVID Response
22020104	02101	International Travel - Others	20,000,000		0	
220202		UTILITIES - GENERAL			0	
22020203	02101	Internet Access Charges	200,000		100,000	Non COVID Response
220203		MATERIALS & SUPPLIES - GENERAL			0	
22020301	02101	Office Stationeries/Computer Consumables	1,500,000	405,000	1,155,000	Non COVID Response
22020302	02101	Books	0		0	
22020303	02101	Newspapers	0		0	
22020305	02101	Printing of Non Security Documents	500,000		250,000	Non COVID Response
220204		MAINTENANCE SERVICES - GENERAL			0	
22020401	02101	Maintenance of Motor Vehicle/Transport Equipment	2,000,000		1,000,000	Non COVID Response
22020403	02101	Maintenance of Office Building/Residential Quarters	500,000		250,000	Non COVID Response
22020404	02101	Maintenance of Office / IT Equipments	1,000,000		500,000	Non COVID Response
22020406	02101	Other Maintenance Services	26,500,000	26,000,000	27,000,000	Non COVID Response
220205		TRAINING - GENERAL		,	0	
22020501	02101	Local Training	3,000,000	170,000	1,670,000	Non COVID Response
22020502	02101	International Training	5,000,000		0	

MDA: OFFICE OF THE CHIEF OF STAFF ADMIN CODE 011110500100

MDA:		OFFICE OF THE CHIEF OF STAFF		ADMIN CODE	011110300100	1
Economic Code	Fund Code	Details of Expenditure	Approved Estimates 2020	Actual Expenditure Jan - May 2020	Approved Revised Estimates 2020	COVID-Responsive or Not
2			Ħ	Ħ	Ħ	
220206		OTHER SERVICES - GENERAL				
22020601	02101	Security Services	15,000,000		7,500,000	Non COVID Response
22020605	02101	Cleaning & Fumigation Services CONSULTING & PROFESSIONAL SERVICES -	0		0	
220207		GENERAL			0	
		Financial Consulting	0		0	
22020709	02101	Auditing of Accounts	0		0	
220208		FUEL & LUBRICANTS - GENERAL			0	
22020801	02101	Motor Vehicle fuel Cost	3,500,000		1,750,000	Non COVID Response
22020803	02101	Plant / Generator Fuel Cost	1,000,000		500,000	Non COVID Response
220209		FINANCIAL CHARGES - GENERAL			0	
22020904	02101	Other CRF Bank Charges	500,000		250,000	Non COVID Response
220210		MISCELLANEOUS EXPENSES GENERAL			0	
22021001	02101	Refreshment & Meals	2,000,000		1,000,000	Non COVID Response
		Honorarium & Sitting Allowance	10,000,000	150,000	5,150,000	Non COVID Response
22021003	02101	Publicity & advertisements	30,000,000	0	15,000,000	Non COVID Response
22021004	02101	Medical Expenses	5,000,000	3,680,000	6,180,000	Non COVID Response
22021006	02101	Postages and Courier Services	100,000	0	50,000	Non COVID Response
22021007	02101	Welfare Packages	200,000,000	210,000	50,210,000	Non COVID Response
22021021	02101	Special Days/Celebrations	30,000,000		15,000,000	Non COVID Response
2204		GRANTS AND CONTRIBUTIONS GENERAL			0	
220401		LOCAL GRANTS AND CONTRIBUTIONS			0	
22040106	02101	Settlement of Hotel Accommodations	20,000,000	9,334,356	19,334,356	Non COVID Response
		OVERHEAD COST TOTAL	351,300,000	30,864,000	131,764,000	
		RECURRENT EXPENDITURE TOTAL	351,300,000	30,864,000	131,764,000	

MDA: MINISTRY OF RELIGIOUS AFFAIRS AND SOCIAL WELFARE ADMIN CODE 015400100100 Actual **Approved** Economic Fund **Approved COVID-Responsive Details of Expenditure** Expenditure Revised Estimates 2020 Code Code or Not Jan - May 2020 Estimates 2020 2 # Ħ # 21 PERSONNEL COST 2101 SALARIES AND WAGES 210101 SALARIES AND WAGES 21010101 | 02101 | Basic Salary 307,883,808 4,122,466 234,005,750 Non COVID Response 02101 Transport Allowance 831,901 87,279 711,205 Non COVID Response 02101 Rent Subsidy 8,675,279 1,067,725 7,317,192 Non COVID Response 7,572,921 Non COVID Response 02101 Hazard Allowance 9,723,856 373,372 02101 Shift duty allowance 5,375,220 4,031,415 Non COVID Response 02101 Exam allowance 3,294,159 34,047 2,496,154 Non COVID Response 02101 SIWES IT allowance 338,240 Non COVID Response 450,987 02101 Academic allowance 690,406 Non COVID Response 920,541 2,997,707 Non COVID Response 02101 Transport allowance 3,767,719 259,202 02101 Utility allowance 1,376,994 Non COVID Response 1,682,391 153,991 02101 Entertainment allowance 7,480 39,270 Non COVID Response 44,880 407,058 Non COVID Response 465,209 77,535 02101 Domestic allowance 596,880 Non COVID Response 02101 Furniture allowance 612,880 182,996 PERSONNEL COST TOTAL 6,105,562 337,155,753 257,163,285 2202 **OVERHEAD COST** 220201 TRAVEL& TRANSPORT - GENERAL 22020102 | 02101 | Local Travel & Transport - Others 5,000,000 393,000 2,893,000 Non COVID Response 22020104 02101 International Travel - Others 220202 **UTILITIES - GENERAL** 22020203 02101 Internet access and telephone charges 0 22020205 | 02101 | Water rates n 220203 MATERIALS & SUPPLIES - GENERAL 22020301 02101 Office Stationeries/Computer Consumables 1,500,000 305,000 1,055,000 Non COVID Response 22020302 02101 Books 22020304 02101 Magazines and periodicals 02101 Printing of non-security documents 500,000 22020305 250,000 Non COVID Response 22020309 02101 Uniforms and other clothing 02101 Teaching Aid/Instruction materials 500,000 Non COVID Response 22020310 1,000,000 220204 MAINTENANCE SERVICES - GENERAL 22020401 02101 Maintenance of Motor Vehicle/Transport Equipment 5,000,000 2,500,000 Non COVID Response 22020402 02101 Maintenance of Office/Government Quarters Furniture 288,000 Non COVID Response 500,000 38,000

MDA: MINISTRY OF RELIGIOUS AFFAIRS AND SOCIAL WELFARE ADMIN CODE 015400100100

MDA.	IJIIII	TRY OF RELIGIOUS AFFAIRS AND SOCIAL WELFARE		ADMIN CODE	013400100100	
Economic Code	Fund Code	Details of Expenditure	Approved Estimates 2020	Actual Expenditure Jan - May 2020	Approved Revised Estimates 2020	COVID-Responsive or Not
2			N	N	N	
22020403	02101	Maintenance of Office Building / Residential Qtrs	0		0	
22020404	02101	Maintenance of Office / IT Equipments	1,000,000		500,000	Non COVID Response
22020405	02101	Maintenance of Plants/Generators	500,000		250,000	Non COVID Response
22020406	02101	Other Maintenance Services	1,000,000	44,850	544,850	Non COVID Response
220205		TRAINING - GENERAL			0	
		Local Training	10,000,000		5,000,000	Non COVID Response
22020502	02101	International Training	0		0	
220206		Other Services – General			0	
	02101	Security Services	1,000,000		500,000	Non COVID Response
220208		FUEL & LUBRICANTS - GENERAL			0	
		Motor Vehicle fuel Cost	1,000,000		500,000	Non COVID Response
	02101	Plant / Generator Fuel Cost	500,000	10,000	260,000	Non COVID Response
220209		Financial Charges – General			0	
	02101	Bank charges (other than interest)	500,000		250,000	Non COVID Response
220210		MISCELLANEOUS EXPENSES GENERAL			0	
		Refreshment & Meals	80,000,000	, ,		Non COVID Response
		Honorarium & Sitting Allowance	50,000,000			Non COVID Response
		Publicity & Advertisements	80,000,000	8,500,000	47,000,000	Non COVID Response
		Medical Expenses Local	0	0	0	
		Postages & Courier Services	0	0	0	
		Welfare Packages	80,000,000			Non COVID Response
	02101	Special days/celebrations	20,000,000		10,000,000	Non COVID Response
220401		LOCAL GRANTS AND CONTRIBUTIONS				
22040109	02101	Grants to Communities/NGOs	0			Non COVID Response
		OVERHEAD COST TOTAL	339,000,000			*
		RECURRENT EXPENDITURE TOTAL	676,155,753	18,320,084	419,569,135	

MDA: **BAUCHI STATE SHARIA COMMISSION** ADMIN CODE 015400200100 Actual Approved Economic Fund **Approved COVID-Responsive Details of Expenditure Expenditure** Revised **Estimates 2020** Code Code Jan - May 2020 **Estimates 2020** or Not 2 Ħ Ħ Ħ 21 PERSONNEL COST 2101 SALARIES AND WAGES SALARIES AND WAGES 210101 21010101 | 02101 | Basic Salary 61,585,365 26,823,852 62,429,947 Non COVID Response 02101 Meal Subsidy 1,551,777 375,746 1,389,465 Non COVID Response 02101 Rent Subsidy 16,872,291 7,944,584 17,423,923 Non COVID Response 02101 Transport Allowance 2,383,375 3,356,760 Non COVID Response 2,567,797 02101 Utility Allowance 1,069,353 1,059,278 975,225 Non COVID Response 02101 | Shifting Allowance (Entertainment) 120,435 38,980 129,306 Non COVID Response 02101 | Secretarial Allowance 24,000 7,500 22,500 Non COVID Response 02101 Furniture Allowance 1,646,287 1,708,803 Non COVID Response 1,626,380 200,000 Non COVID Response 02101 Hazard Allowance 106,644 92,935 02101 Entertainment Allowance 131,509 14,300 107,212 Non COVID Response 02101 Domestic staff Allowance 290,756 500,000 Non COVID Response 301,856 02101 LTG **PERSONNEL COST TOTAL** 85,543,949 40,352,629 87,635,929 2202 **OVERHEAD COST** 220201 TRAVEL& TRANSPORT - GENERAL 22020102 02101 Local Travel & Transport - Others 1,000,000 354,000 1,002,000 Non COVID Response 22020104 02101 International Travel - Others 2,000,000 220202 **UTILITIES - GENERAL** 22020202 02101 Telephone Charges 22020203 02101 Internet Access Charges 0 22020205 02101 Water Rates **MATERIALS & SUPPLIES - GENERAL** 220203 22020301 02101 Office Stationeries/Computer Consumables 1,000,000 74,000 543,000 Non COVID Response 22020305 02101 Printing of Non Security Documents 500,000 8,000 250,000 Non COVID Response 22020309 02101 Uniform & Other Clothing 0 22020311 02101 Food Stuff/Catering Materials Supplies 0 220204 **MAINTENANCE SERVICES - GENERAL** 22020401 02101 Maintenance of Motor Vehicle/Transport Equipment 2,000,000 79,000 1,070,000 Non COVID Response 22020402 02101 Maintenance of Office/Government Quarters Furniture

MDA: BAUCHI STATE SHARIA COMMISSION ADMIN CODE 015400200100

MDA.		BACCHI STATE SHARIA COMMISSION		ADMIN CODE	013400200100	
Economic Code	Fund Code	Details of Expenditure	Approved Estimates 2020	Actual Expenditure Jan - May 2020	Approved Revised Estimates 2020	COVID-Responsive or Not
2			Ħ	N	N	1
22020403	02101	Maintenance of Office Building / Residential Qtrs	0		0	
22020404	02101	Maintenance of Office / IT Equipments	0		0	
22020405	02101	Maintenance of Plants/Generators	500,000		250,000	Non COVID Response
22020406	02101	Other Maintenance Services	500,000	5,000	250,000	Non COVID Response
220205		TRAINING - GENERAL			0	
22020501	02101	Local Training	1,500,000		1,000,000	Non COVID Response
220207		CONSULTING & PROFESSIONAL SERVICES - GEN			0	
22020701	02101	Financial Consulting	0		0	
22020703	02101	Legal Services	0		0	
220208		FUEL & LUBRICANTS - GENERAL			0	
22020801	02101	Motor Vehicle fuel Cost	2,000,000	438,500	1,186,000	Non COVID Response
22020803	02101	Plant / Generator Fuel Cost	500,000	35,000	255,000	Non COVID Response
220209		FINANCIAL CHARGES - GENERAL			0	
22020901	02101	Bank Charges (Other Than Interest)			0	
22020902	02101	Insurance Premium			0	
220210		MISCELLANEOUS EXPENSES GENERAL			0	
22021001	02101	Refreshment & Meals	500,000	280,000	500,000	Non COVID Response
		Honorarium & Sitting Allowance	1,000,000	408,500	993,000	Non COVID Response
		Publicity & Advertisement	250,000	40,000	125,000	Non COVID Response
		Postages and courier Services	0	0	0	
22021006	02101	Welfare packages	1,000,000	778,000	1,000,000	Non COVID Response
220401		LOCAL GRANTS AND CONTRIBUTIONS			0	
22040109	02101	Grants to Communities/NGOs	0		0	_
		OVERHEAD COST TOTAL	14,250,000	2,500,000	8,424,000	
		RECURRENT EXPENDITURE TOTAL	99,793,949	42,852,629	96,059,929	

MDA: MUSLIMS PILGRIMS WELFARE BOARD ADMIN CODE 015400300100

IDA:	•	MUSLIMS PILGRIMS WELFARE BUARD		ADMIN CODE	015400300100	1
Economic Code	Fund Code	Details of Expenditure	Approved Estimates 2020	Actual Expenditure Jan - May 2020	Approved Revised Estimates 2020	COVID-Responsiv
2			N	N	N	
21		PERSONNEL COST				
2101		SALARIES AND WAGES				
210101		SALARIES AND WAGES				
21010101	02101	BASIC SALARY	3,897,827	2,117,630	4,192,773	Non COVID Response
	02101	Meal Subsidy	95,316	39,715	95,316	Non COVID Response
	02101	Rent Subsidy	1,169,348	635,289	1,257,832	Non COVID Response
	02101	Trans. Allow.	350,804	190,587	377,350	Non COVID Response
	02101	Utility Allow.	155,697	84,705	167,549	Non COVID Response
	02101	Furniture Allow.	105,680	44,342	105,783	Non COVID Response
	02101	Shif Duty Allow.	62,209	10,368	57,025	Non COVID Response
	02101	Leave Transport Grant	0		0	
	02101	Yearly Increament/ Promotion	0		0	
		PERSONNEL COST TOTAL	5,836,882	3,122,636	6,253,628	
2202		OVERHEAD COST				
220201		TRAVEL& TRANSPORT - GENERAL				
22020102	02101	Local Travel & Transport - Others	5,000,000	777,500	3,252,500	Non COVID Response
22020104	02101	International Travel - Others	5,000,000		2,500,000	Non COVID Response
220203		MATERIALS & SUPPLIES - GENERAL			0	
22020301	02101	Office Stationeries/Computer Consumables	4,000,000	235,000	2,040,000	Non COVID Response
22020305	02101	printing of non security documents	2,000,000		1,000,000	Non COVID Response
22020307	02101	drugs/laboratory/medical supplies	1,500,000		1,000,000	Non COVID Response
22020309	02101	uniforms & other clothing	15,000,000		10,000,000	Non COVID Response

MDA: MUSLIMS PILGRIMS WELFARE BOARD ADMIN CODE 015400300100

MDA:		MUSLIMS PILGRIMS WELFARE BOARD		ADMIN CODE	015400300100	
Economic Code	Fund Code	Details of Expenditure	Approved Estimates 2020	Actual Expenditure Jan - May 2020	Approved Revised Estimates 2020	COVID-Responsive or Not
2			N	N	N	1
220204		MAINTENANCE SERVICES - GENERAL				
22020401	02101	Maintenance of Motor Vehicle/Transport Equipment	3,500,000	252,500	1,857,500	Non COVID Response
22020404	02101	Maintenance of Office / IT Equipments	500,000	424,000	698,000	Non COVID Response
22020405	02101	maintenance of plants/generators	0		500,000	Non COVID Response
220205		TRAINING - GENERAL			0	
22020501	02101	Local Training	5,000,000		2,500,000	Non COVID Response
220206		OTHER SERVICES - GENERAL			0	
22020601	02101	security services	1,000,000		500,000	Non COVID Response
<i>220207</i>		CONSULTING & PROFESSIONAL SERVICES - GEN			0	
22020701	02101	Financial Consulting	0		0	
220208		FUEL & LUBRICANTS - GENERAL			0	
22020801	02101	Motor Vehicle fuel Cost	1,000,000	325,000	1,825,000	Non COVID Response
22020803	02101	plant / generator fuel cost	3,000,000		500,000	Non COVID Response
220210		MISCELLANEOUS EXPENSES GENERAL			0	
22021001	02101	Refreshment & Meals	3,000,000	17,000	1,517,000	Non COVID Response
22021002	02101	Honorarium & Sitting Allowance	4,500,000	1,317,600	3,270,000	Non COVID Response
		Publicity & Advertisements	3,000,000	215,000	1,715,000	Non COVID Response
22021007	02101	Welfare Packages	3,000,000	60,000	1,560,000	Non COVID Response
		OVERHEAD COST TOTAL	60,000,000	3,623,600	36,235,000	
		RECURRENT EXPENDITURE TOTAL	65,836,882	6,746,236	42,488,628	

MDA: CHRISTIAN PILGRIMS WELFARE BOARD ADMIN CODE 015400400100

I'IDA.	•	CHRISTIAN FIEGRINS WEELAKE BOARD		ADMIN CODE	013400400100	
Economic Code	Fund Code	Details of Expenditure	Approved Estimates 2020	Actual Expenditure Jan - May 2020	Approved Revised Estimates 2020	COVID-Responsive or Not
2			N	N	N	
21		PERSONNEL COST				
2101		SALARIES AND WAGES				
210101		SALARIES AND WAGES				
21010101	02101	Basic Salary	4,241,277	1,913,437	4,355,101	Non COVID Response
	02101	Utility Allow	2,174,451	76,538	1,677,804	Non COVID Response
	02101	Meal Subsidy Allow.	88,783	35,689	88,449	Non COVID Response
	02101	Transport Allow.	381,705	172,209	391,952	Non COVID Response
	02101	Shifting Allow.	31,489	13,123	31,490	Non COVID Response
	02101	Furniture Allow.	194,561	81,371	194,743	Non COVID Response
	02101	Rent Subsidy Allow.	1,272,348	574,031	1,306,504	Non COVID Response
	02101	Leave Transp. Grant	0	,	0	
	02101	Yearly Increament/Promotions	0		0	
		PERSONNEL COST TOTAL	8,384,613	2,866,399	8,046,044	
2202		OVERHEAD COST				
220201		TRAVEL& TRANSPORT - GENERAL				
22020101	02101	Local Travel & Transport - Training	1,000,000	27,000	1,127,000	Non COVID Response
22020102	02101	Local Travel & Transport - Others	2,300,000		2,150,000	Non COVID Response
22020104	02101	international travel and transport -others	3,753,986		1,876,993	Non COVID Response
220202		UTILITIES - GENERAL			0	
22020201	02101	Electricity Charges	100,000		50,000	Non COVID Response
22020203	02101	Internet Access Charges	0		0	
22020205	02101	Water Rates	50,000		25,000	Non COVID Response
22020605	02101	Cleaning and Fumigation	0		0	
220203		MATERIALS & SUPPLIES - GENERAL			0	
22020301	02101	Office Stationeries/Computer Consumables	500,000	36,000	1,015,500	Non COVID Response
22020302	02101	Books	0		0	
22020303	02101	Newspapers	200,000		100,000	Non COVID Response
22020305	02101	Printing of Non Security Documents	750,000		1,375,000	Non COVID Response
22020306	02101	Printing of Security Documents	200,000	12,000	112,000	Non COVID Response
	02101	Drugs/Laboratory and Medical Supplies	2,000,000		1 500 000	Non COVID Response
22020307	02101	Drugs/Laboratory and Medical Supplies	2,000,000		1,300,000	INOIT COVID RESPONSE

MDA: CHRISTIAN PILGRIMS WELFARE BOARD ADMIN CODE 015400400100

MDA:		CHRISTIAN PILGRIMS WELFARE BUARD		ADMIN CODE	015400400100	1
Economic Code	Fund Code	Details of Expenditure	Approved Estimates 2020	Actual Expenditure Jan - May 2020	Approved Revised Estimates 2020	COVID-Responsive or Not
2			N	N	N	1
220204		MAINTENANCE SERVICES - GENERAL				
22020401	02101	Maintenance of Motor Vehicle/Transport Equipment	500,000		1,000,000	Non COVID Response
22020403	02101	Maintenance of Office Building/Residential Quarters	250,000		125,000	Non COVID Response
22020404	02101	Maintenance of Office / IT Equipments	200,000		500,000	Non COVID Response
22020405	02101	Maintenance of Plants/Generators	300,000		450,000	Non COVID Response
220205		TRAINING - GENERAL			0	
22020501	02101	Local Training	2,500,000		2,250,000	Non COVID Response
220206		OTHER SERVICES - GENERAL			0	
22020605	02101	Cleaning and Fumigation Services	0		0	
220207		GENERAL			0	
22020701	02101	Financial Consulting	0		0	
22020709	02101	Auditing of Accounts	0		0	
220208		FUEL & LUBRICANTS - GENERAL			0	
22020801	02101	Motor Vehicle fuel Cost	1,000,000		1,500,000	Non COVID Response
22020803	02101	Plant / Generator Fuel Cost	250,000	10,000	310,000	Non COVID Response
220209		FINANCIAL CHARGES - GENERAL			0	
22020904	02101	Other CRF Bank Charges	350,000		175,000	Non COVID Response
220210		MISCELLANEOUS EXPENSES GENERAL			0	
22021001	02101	Refreshment & Meals	2,000,000	37,000	2,010,000	Non COVID Response
22021002	02101	Honorarium & Sitting Allowance	1,000,000		1,000,000	Non COVID Response
22021003	02101	Publicity & advertisements	1,000,000		700,000	Non COVID Response
22021006	02101	Postages and Courier Services	0		0	
22021007	02101	Welfare Packages	2,000,000		2,000,000	Non COVID Response
220501		SUBSIDY TO PUBLIC/PUBLIC INSTITUTIONS			0	
		Annual Budget Expenses	0		0	
22050108	02101	Religious Pilgrimage Subsidy	0		0	
		OVERHEAD COST TOTAL	24,203,986	122,000	22,851,493	
		RECURRENT EXPENDITURE TOTAL	32,588,599	2,988,399	30,897,537	

MDA:		BAUCHI STATE HOUSE OF ASSEMBLY		ADMIN CODE	011200300100	
Economic Code	Fund Code	Details of Expenditure	Approved Estimates 2020	Actual Expenditure Jan - May 2020	Approved Revised Estimates 2020	COVID-Responsive or Not
2			*	Ħ	Ħ	
21 2101 210101		PERSONNEL COST SALARIES AND WAGES SALARIES AND WAGES				
21010101		Basic Salary	52,682,031	18,109,819		Non COVID Response
	02101		16,311,853			Non COVID Response
		TRANSPORT ALLOW	4,631,508	1,693,784	4,500,277	Non COVID Response
		MEAL ALLOW	1,697,160	281,685	1,442,907	Non COVID Response
		UTILITY ALLOW	2,289,043	1,414,643		Non COVID Response
		FUNITURE ALLOW.	3,952,221	2,276,502		Non COVID Response
		LEGISLATIVE ALLOW	18,448,156			Non COVID Response
	02101	OUTFIT ALLOW	16,231,961		15,637,056	Non COVID Response
		ENTERTAIN ALLOW	712,792		, ,	Non COVID Response
		DOMESTIC ALLOW	2,331,510			Non COVID Response
	02101		7,906,355			Non COVID Response
		VEHICLE MAINT. ALLOW	4,635,588	4,539,692		Non COVID Response
	02101	NEWSPAPER/	487,176	204,650	500,000	Non COVID Response
		P. A. ASST. ALLOW	511,961	454,518	1,000,000	Non COVID Response
		Leave Grant	0		0	
	02101	Yearly Increament/Promotion	0		0	
		PERSONNEL COST TOTAL	132,829,315			
21010103		Basic Salary	41,865,384			Non COVID Response
		Basic Salary Legislative Aids	26,222,853			Non COVID Response
	02101		29,637,768			Non COVID Response
		Word drop	10,466,345			Non COVID Response
		Motor Veh.Maint. Allow	33,492,308			Non COVID Response
		Enter. Allow	12,559,616			Non COVID Response
		Const. Allow	20,932,366			Non COVID Response
		Respon Allow	294,189			Non COVID Response
		P.A. Allow	10,466,365			Non COVID Response
		Utility Allow	12,559,614			Non COVID Response
		House Maint. Allow	2,093,268			Non COVID Response
	02101	Newspaper Allow	7,279,807	7,256,370	15,000,000	Non COVID Response

MDA: **BAUCHI STATE HOUSE OF ASSEMBLY** ADMIN CODE 011200300100 Actual **Approved** Economic Fund **Approved COVID-Responsive Details of Expenditure** Expenditure Revised Code Code **Estimates 2020** or Not Jan - May 2020 Estimates 2020 14 14 2 25,285,075 Non COVID Response 02101 Furniture Allow 33,713,433 0 02101 Recess Allow 4,186,538 4,219,969 Non COVID Response 1,800,108 02101 Domestic Allow 31,399,039 13,082,933 31,399,039 Non COVID Response 110,281,501 **CRF CHARGES SALARIES TOTAL** 277,168,893 280,477,307 220101 SOCIAL BENEFITS 22010101 | 02101 | Gratuity 124,563,043 Non COVID Response 124,563,043 **SOCIAL BENEFITS TOTAL** 124,563,043 0 124,563,043 2202 OVERHEAD COST TRAVEL& TRANSPORT - GENERAL 220201 22020101 | 02101 | Local Travel & Transport: Training 30,000,000 2,097,750 11,128,250 Non COVID Response 22020102 02101 Local Travel & Transport - Others 50,000,000 10,584,335 30,000,000 Non COVID Response 22020103 | 02101 | International Travel & Transport: Training 50,000,000 250,000,000 220202 **UTILITIES - GENERAL** 22020201 02101 Electricity Charges 594,255 Non COVID Response 2,000,000 184,255 22020202 02101 Telephone Charges 200,000 Non COVID Response 1,000,000 500,000 Non COVID Response 22020203 02101 Internet Access Charges 2,000,000 22020205 02101 Water Rates 190,000 Non COVID Response 500,000 80,000 22020204 02101 Setallite Broadcasting Acces Charges 500,000 63,900 100,000 Non COVID Response 220203 MATERIALS & SUPPLIES - GENERAL 5,000,000 Non COVID Response 22020301 02101 Office Stationeries/Computer Consumables 10,000,000 462,550 22020302 02101 Books 5,000,000 92,500 1,000,000 Non COVID Response 1,000,000 297,500 1,205,000 Non COVID Response 22020302 02101 Newspaper 22020304 02101 Magazines & Periodicals 2,000,000 700,000 Non COVID Response 22020305 02101 Printing of Non Security Documents 10,000,000 10,000,000 Non COVID Response 2,845,000 22020306 02101 Printing of Security Documents 30,000,000 20,000,000 Non COVID Response 22020309 02101 Uniforms & Other Clothing 1,500,000 Non COVID Response 3,000,000 176,000 220204 MAINTENANCE SERVICES - GENERAL 22020401 02101 Maintenance of Motor Vehicle/Transport Equipment 15,000,000 10,000,000 Non COVID Response 4,071,500 22020402 02101 Maintenance of Office/Government Quarters Furniture 7,000,000 2,000,000 Non COVID Response 22020403 02101 Maintenance of Office Building / Residential Qtrs 20,000,000 3,504,100 10,000,000 Non COVID Response 22020404 02101 Maintenance of Office / IT Equipments 500,000 Non COVID Response 2,000,000 22020405 02101 Maintenance of Plants/Generators 5,000,000 5,000,000 Non COVID Response 10,000,000 Non COVID Response 22020406 02101 Other Maintenance Services 15,000,000 1,761,410

MDA: BAUCHI STATE HOUSE OF ASSEMBLY ADMIN CODE 011200300100

יאטהי		DAUCHI STATE HOUSE OF ASSEMBLE		ADMIN CODE	011200300100	1
Economic Code	Fund Code	Details of Expenditure	Approved Estimates 2020	Actual Expenditure Jan - May 2020	Approved Revised Estimates 2020	COVID-Responsive or Not
2			N	N	Ħ	1
220205		TRAINING - GENERAL				
		Local Training	50,000,000			Non COVID Response
		International Training	150,000,000		20,000,000	
220206		OTHER SERVICES - GENERAL				
		Security Services	10,000,000			Non COVID Response
		Residential Rent	5,000,000			Non COVID Response
	02101	Cleaning & Fumigation Services	15,000,000	1,404,800	5,000,000	Non COVID Response
220207		CONSULTING & PROFESSIONAL SERVICES - GEN				
		Financial Consulting	10,000,000		5,000,000	Non COVID Response
22020702	02101	Information Technology Consulting	10,000,000		5,000,000	Non COVID Response
22020703	02101	Legal Services	10,000,000		5,000,000	Non COVID Response
220208		FUEL & LUBRICANTS - GENERAL				
22020801	02101	Motor Vehicle fuel Cost	10,000,000	1,919,602	8,000,000	Non COVID Response
22020803	02101	Plant / Generator Fuel Cost	10,000,000	800,000	5,000,000	Non COVID Response
220209		FINANCIAL CHARGES - GENERAL				
22020901	02101	Bank Charges (Other Than Interest)	1,000,000	348,935	1,000,000	Non COVID Response
220210		MISCELLANEOUS EXPENSES GENERAL				
22021001	02101	Refreshment & Meals	20,000,000	4,657,000	13,457,000	Non COVID Response
22021002	02101	Honorarium & Sitting Allowance	350,000,000	181,496,000	450,000,000	Non COVID Response
22021003	02101	Publicity & Advertisements	20,000,000	280,000	3,000,000	Non COVID Response
22021007	02101	Welfare Packages	200,000,000	12,634,580	34,684,750	Non COVID Response
22021004	02101	Medical Expenses Local	50,000,000		5,000,000	Non COVID Response
22021008	02101	subscription to professional bodies	5,000,000		2,000,000	Non COVID Response
		Postages & Courier Services	1,000,000	11,326		Non COVID Response
22021014	02101	Annual Budget Expenses	10,000,000		10,000,000	Non COVID Response
		Take off Grant of PAC Committee	10,000,000			Non COVID Response
41030214	02101	Motor Vehicle Advances	20,000,000		0	
2204		GRANTS AND CONTRIBUTIONS GENERAL	,			
22040109	02101	Grant to NGO's	1,000,000,000	309,355,500	1,000,000,000	Non COVID Response
		OVERHEAD COST TOTAL	2,428,000,000			†
		RECURRENT EXPENDITURE TOTAL	2,962,561,251	700,425,869	2,298,777,110	1

MDA: **BAUCHI STATE HOUSE OF ASSEBMLY SERVICE** ADMIN CODE 101200400100 Actual **Approved** Economic Fund **Approved** Revised **COVID-Responsive Details of Expenditure Expenditure** Code Estimates 2020 Code Jan - May 2020 Estimates 2020 or Not 2 Ħ Ħ # 21 **PERSONNEL COST** 2101 SALARIES AND WAGES 210101 SALARIES AND WAGES 21010101 | 02101 | Salary 0 **PERSONNEL COST TOTAL** OTHER RECURRENT COSTS SOCIAL BENEFITS 50,000,000 02101 Gratuity 50,000,000 Non COVID Response 0 **SOCIAL BENEFITS TOTAL** 50,000,000 50,000,000 2202 **OVERHEAD COST** 220201 TRAVEL& TRANSPORT - GENERAL 22020101 02101 Local Travels and Transport: Training 3,000,000 Non COVID Response 5,000,000 200,000 22020102 | 02101 | Local Travel & Transport - Others 1,000,000 299,000 1,000,000 Non COVID Response 22020103 02101 International Travels and Transport: Training 5,000,000 2,500,000 Non COVID Response 22020104 02101 International Travel & Transport - Others 2,500,000 Non COVID Response 5,000,000 220202 **UTILITIES - GENERAL** 22020202 02101 Electricity Charges 22020205 | 02101 | Telephone Charges 500000 80,000 279,000 Non COVID Response 22020205 02101 Internet Access Charges 522,000 Non COVID Response 1,000,000 22,000 Satelite Broadcasting Access Charges 22020205 02101 Water Rates 100,000 50,000 Non COVID Response 220203 **MATERIALS & SUPPLIES - GENERAL** 22020301 02101 Office Stationeries/Computer Consumables 1,000,000 Non COVID Response 1,000,000 112,550 22020302 02101 Books 250,000 Non COVID Response 500,000 22020303 2101 News Papers 200,000 50,000 125,000 Non COVID Response 22020304 02101 Magazines & Periodicals 500,000 132,000 316,000 Non COVID Response 22020305 02101 Printing of Non Security Documents 1,000,000 500,000 Non COVID Response 22020306 02101 Printing of Security Documents 500,000 Non COVID Response 1,000,000 22020307 02101 Drugs/Laboratory / Medical Supplies 250,000 Non COVID Response 500,000 22020312 02101 Prod Publi & Circulation of Annual Statement 0 22020313 02101 Production of Report to Public Account Committee 0 22020309 02101 Uniforms & Other Clothing 250,000 Non COVID Response 500,000

MDA: BAUCHI STATE HOUSE OF ASSEBMLY SERVICE ADMIN CODE 101200400100

MDA:	DAUCI	II STATE HOUSE OF ASSEDMET SERVICE		ADMIN CODE	101200400100	
Economic Code	Fund Code	Details of Expenditure	Approved Estimates 2020	Actual Expenditure Jan - May 2020	Approved Revised Estimates 2020	COVID-Responsive or Not
2			N	N	Ħ	
220204		MAINTENANCE SERVICES - GENERAL				
22020401	02101	Maintenance of Motor Vehicle/Transport Equipment	2,000,000		1,067,000	Non COVID Response
22020402	02101	Maintenance of Office/Govt Quarters Furn.	1,000,000			Non COVID Response
22020403	02101	Maintenance of Office Building/Resid. Qtrs	1,500,000		750,000	Non COVID Response
		Maintenance of Office / IT Equipments	500,000		250,000	Non COVID Response
22020405	02101	Maitenance of Plants/Generators	1,000,000		500,000	Non COVID Response
22020406	02101	Other Maintenance Services	1,000,000		500,000	Non COVID Response
220205		TRAINING - GENERAL				
22020501	02101	Local Training	10,000,000		10,000,000	Non COVID Response
22020502	02101	International Training	5,000,000		2,500,000	Non COVID Response
220206		OTHER SERVICES - GENERAL			0	
22020601	02101	Security Services	500,000		250,000	Non COVID Response
<i>220207</i>		CONSULTING & PROFESSIONAL SERVICES -			0	
22020701	02101	Financial Consulting	0		0	
22020702	02101	Information Technology Consulting	0		0	
22020703	02101	Legal Services	1,600,000		800,000	Non COVID Response
220208		FUEL & LUBRICANTS - GENERAL			0	
22020801	02101	Motor Vehicle fuel Cost	2,000,000	426,000	1,500,000	Non COVID Response
22020803	02101	Plant/Generator Fuel Cost	500,000	28,000	264,000	Non COVID Response
220210		MISCELLANEOUS EXPENSES GENERAL			0	
22021001	02101	Refreshment & Meals	3,000,000	338,000	1,724,000	Non COVID Response
22021002	02101	Honorarium & Sitting Allowance	3,000,000	449,000	1,752,000	Non COVID Response
		Publicity & Advertisements	1,000,000		500,000	Non COVID Response
		Medical Expenses	1,000,000			Non COVID Response
		Postages & Courier Services	200,000		100,000	Non COVID Response
		Welfare Packages	2,500,000	769,000	2,000,000	Non COVID Response
22021014	02101	Annual Budget Expenses & Adminstration	0		0	
		OVERHEAD COST TOTAL	60,100,000			
		RECURRENT EXPENDITURE TOTAL	110,100,000	2,905,550	88,499,000	

MDA:		MINISTRY OF INFORMATION AND COMMUNICATION	Ņ	ADMIN CODE	012300100100	
Economic Code	Fund Code	Details of Expenditure	Approved Estimates 2020	Actual Expenditure Jan - May 2020	Approved Revised Estimates 2020	COVID-Responsive or Not
2			Ħ	N	N	
21		PERSONNEL COST				
2101		SALARIES AND WAGES				
210101		SALARIES AND WAGES				
21010101	02101	BASIC SAL.	78,858,555	78,361,136	168,330,454	Non COVID Response
	02101	Transort Allowance	6,999,588	6,953,503	17,269,711	Non COVID Response
	02101	Rent Allowance	23,302,706	23,078,379	66,270,085	Non COVID Response
	02101	Utility	3,218,423	3,087,904	6,790,353	Non COVID Response
	02101	MEAL SUBSIDY	1,316,218	1,248,846	3,019,992	Non COVID Response
	02101	HAZARD ALLW	10,451,240	10,359,168	36,408,086	Non COVID Response
	02101	FURN ALLW	10,697,650	10,665,561	12,120,601	Non COVID Response
	02101	LTG	0		0	
	02101	Yearly Increment/Promotion	0		0	
		PERSONNEL COST TOTAL	134,844,381	133,754,496	310,209,281	
2202		OVERHEAD COST				
220201		TRAVEL& TRANSPORT - GENERAL				
22020101	2101	LOCAL TRAVEL & TRANSPORT; TRAINING	2,000,000		1,000,000	Non COVID Response
22020102	2101	LOCAL TRAVEL & TRANSPORT; OTHERS	3,000,000	850,000	2,350,000	Non COVID Response
22020104	2101	INTERNATIONAL TRAVEL AND TRANSPORT	0		0	
220202		UTILITIES - GENERAL			0	
22020202	02101	Telephone Charges	0		0	
220203		MATERIALS & SUPPLIES - GENERAL			0	
22020301		Office Stationeries/Computer Consumables	1,000,000		500,000	Non COVID Response
22020304	02101	Magazines & Periodicals	0		0	
22020305	02101	Printing of Non Security Documents	10,000,000		10,000,000	Non COVID Response
22020309	02101	Uniforms & Other Clothing	0		0	

MDA:		MINISTRY OF INFORMATION AND COMMUNICATION	ON	ADMIN CODE	012300100100	
Economic Code	Fund Code	Details of Expenditure	Approved Estimates 2020	Actual Expenditure Jan - May 2020	Approved Revised Estimates 2020	COVID-Responsive or Not
2			N	N	Ħ	
220204		MAINTENANCE SERVICES - GENERAL				
22020401	02101	Maintenance of Motor Vehicle/Transport Equipment	2,000,000		1,000,000	Non COVID Response
22020402	02101	Maintenance of Office/Govt Quarters Furnit.	0		0	
22020403	02101	Maintenance of Office Building / Residential Qtrs	0		0	
22020404	02101	Maintenance of Office / IT Equipments	0		0	
22020406	02101	Other Maintenance Services	2,000,000		1,000,000	Non COVID Response
220205		TRAINING - GENERAL			0	
22020501	02101	Local Training CONSULTING & PROFESSIONAL SERVICES -	2,000,000		1,000,000	Non COVID Response
<i>220207</i>		GENERAL			0	
22020701	02101	Financial Consulting	0		0	
220208		FUEL & LUBRICANTS - GENERAL			0	
22020801	02101	Motor Vehicle fuel Cost	1,000,000	500,000	500,000	Non COVID Response
220210		MISCELLANEOUS EXPENSES GENERAL			0	
		Refreshment & Meals	0		0	
		Honorarium & Sitting Allowance	2,000,000		1,000,000	Non COVID Response
		Publicity & Advertisements	15,000,000		7,500,000	Non COVID Response
		Postages & Courier Services	0		0	
22021021	02101	Special Days/Celebrations	10,000,000			Non COVID Response
		OVERHEAD COST TOTAL	50,000,000	1,350,000		†
		RECURRENT EXPENDITURE TOTAL	184,844,381	135,104,496	341,059,281	

012300200100 MDA: **STATE TELEVISION (BATV)** ADMIN CODE Actual **Approved** Economic Fund **Approved** Expenditure **Details of Expenditure** Revised **COVID-Responsive** Estimates 2020 Code Code Jan - May 2020 Estimates 2020 or Not Ħ 2 Ħ Ħ 21 PERSONNEL COST 2101 SALARIES AND WAGES 210101 SALARIES AND WAGES 21010101 02101 BASIC SAL. 17,228,118 42,802,179 Non COVID Response 43,318,574 02101 Meal Subsidy 561,010 202,250 541,875 Non COVID Response 02101 Rent Subsidy 12,976,876 5,158,866 12,821,088 Non COVID Response 02101 Transport Allow. 4,516,708 1,547,660 4,314,060 Non COVID Response 02101 Utility Allow 1,745,512 687,849 1,720,925 Non COVID Response 02101 Furniture Allow 2,577,720 1,062,764 2,569,341 Non COVID Response 02101 Hazard Allow. 10,831,607 4,002,265 10,520,232 Non COVID Response 02101 Shift Duty Allow 5,178,943 1,923,572 5,035,935 Non COVID Response 02101 Domestic Staff Allow. 664,704 Non COVID Response 653,668 290,756 02101 Leave Transport Grant 0 02101 Yearly Increament/Promotion 82,360,618 32,104,099 80,990,339 **PERSONNEL COST TOTAL** 2202 **OVERHEAD COST** 220201 TRAVEL& TRANSPORT - GENERAL 22020102 02101 Local Travel & Transport - Others 2,350,000 20,000 1,175,000 Non COVID Response 220202 **UTILITIES - GENERAL** 22020205 02101 Water Rates

MDA: **ADMIN CODE** 012300200100 **STATE TELEVISION (BATV) Approved** Actual **Fund** Economic **Approved COVID-Responsive** Expenditure Revised **Details of Expenditure** Estimates 2020 Code Code Jan - May 2020 Estimates 2020 or Not # ¥ 2 N 220203 **MATERIALS & SUPPLIES - GENERAL** 22020301 02101 Office Stationeries/Computer Consumables 2,300,000 87,300 1,150,000 Non COVID Response 22020304 02101 Magazines & Periodicals 150,000 75,000 Non COVID Response 22020305 02101 Printing of Non Security Documents 1,500,000 90,000 750,000 Non COVID Response 220204 MAINTENANCE SERVICES - GENERAL 22020401 02101 Maintenance of Motor Vehicle/Transport Equipment 2,800,000 1,424,000 Non COVID Response 24,000 22020404 02101 Maintenance of Office / IT Equipments 2,500,000 79,400 1,250,000 Non COVID Response 22020405 02101 Maintenance of Plants/Generators 3,000,000 140,800 1,547,700 Non COVID Response 22020406 02101 Other Maintenance Services 2,250,000 136,501 1,052,001 Non COVID Response 220205 TRAINING - GENERAL 22020501 | 02101 | Local Training 1,500,000 750,000 Non COVID Response OTHER SERVICES - GENERAL 220206 22020603 | 02101 | Residential Rent 350,000 175,000 Non COVID Response 220207 **CONSULTING & PROFESSIONAL SERVICES - GEN** 22020703 | 02101 | Legal Services 500,000 350,000 Non COVID Response 220208 FUEL & LUBRICANTS - GENERAL 1,807,650 Non COVID Response 22020801 02101 Motor Vehicle fuel Cost 3,500,000 159,150 22020803 | 02101 | Plant / Generator Fuel Cost 20,000,000 14,752,000 Non COVID Response 5,275,000 220210 MISCELLANEOUS EXPENSES GENERAL 1,750,000 22021001 02101 Refreshment & Meals 910,000 Non COVID Response 10,000 22021002 02101 Honorarium & Sitting Allowance 3,200,000 230,000 1,100,000 Non COVID Response 22021006 02101 Postages & Courier Services 500,000 260,500 Non COVID Response 10,500 22021007 | 02101 | Welfare Packages 5,000,000 1,527,820 Non COVID Response 1,426,460 **OVERHEAD COST TOTAL** 53,150,000 7,689,111 30,056,671 135,510,618 39,793,210 111,047,010 RECURRENT EXPENDITURE TOTAL

MDA: STATE RADIO CORP. (BRC) ADMIN CODE 012300300100 Actual Approved Economic Fund **Approved COVID-Responsive Details of Expenditure** Expenditure Revised Estimates 2020 Code Code Jan - May 2020 Estimates 2020 or Not 2 N N 21 PERSONNEL COST SALARIES AND WAGES 2101 210101 SALARIES AND WAGES 21010101 | 02101 | Basic Salary 61,338,804 25,392,336 61,294,198 Non COVID Response 02101 Rent Subsidy Allowance 18,401,640 7,617,701 18,388,259 Non COVID Response 5,520,492 2,285,309 02101 Transport Allowance 5,516,478 Non COVID Response 02101 Utility Allowance 2,453,556 1,015,693 2,451,771 Non COVID Response 15,169,536 15,055,880 Non COVID Response 02101 Hazard Allowance Across MDAs 6,111,448 02101 Entertainment Allowance 84,480 30,800 82,280 Non COVID Response 465,204 193,837 465,205 Non COVID Response 02101 Domestic Staff Allowance 727,595 Non COVID Response 02101 Meal Subsidy 734,472 293,110 6,786,816 02101 Shift Duty Allowance Across MDAs 2,730,196 6,733,464 Non COVID Response 3,967,272 Non COVID Response 02101 Furniture Allowance 3,991,764 1,620,682 02101 Yesso Allowance 840,000 Non COVID Response 840,000 350,000 02101 Leave Grant 115,522,401 PERSONNEL COST TOTAL 115,786,764 47,641,113 2202 **OVERHEAD COST** 220201 TRAVEL& TRANSPORT - GENERAL 22020101 02101 local travel & transport: training 1,600,000 800,000 Non COVID Response 22020102 02101 Local Travel & Transport - Others 3,000,000 1,500,000 Non COVID Response 220202 **UTILITIES - GENERAL** 22020201 02101 Electricity Charges 100,000 50,000 Non COVID Response 22020202 | 02101 | Telephone Charges 750,000 Non COVID Response 1,500,000 22020203 02101 Internet Access Charges 1,000,000 500,000 Non COVID Response 22020204 02101 satellite broadcasting access charges 250,000 Non COVID Response 500,000 150,000 22020205 | 02101 | Water Rates 75,000 Non COVID Response 22020206 | 02101 | sewerage Charges 100,000 50,000 Non COVID Response MATERIALS & SUPPLIES - GENERAL 220203 22020301 02101 Office Stationeries/Computer Consumables 2,500,000 1,250,000 Non COVID Response 22020302 02101 Books 100,000 50,000 Non COVID Response 22020303 | 02101 | newspapers 200,000 100,000 Non COVID Response 22020304 02101 Magazines & Periodicals 200,000 100,000 Non COVID Response 22020305 02101 Printing of Non Security Documents 800,000 400,000 Non COVID Response 22020306 02101 Printing of Security Documents 500,000 250,000 Non COVID Response

MDA: STATE RADIO CORP. (BRC) ADMIN CODE 012300300100 Actual **Approved Approved** Economic Fund **COVID-Responsive** Expenditure Revised **Details of Expenditure** Estimates 2020 Code Code or Not Jan - May 2020 Estimates 2020 2 # # # 220204 MAINTENANCE SERVICES - GENERAL 22020401 | 02101 | Maintenance of Motor Vehicle/Transport Equipment 2,200,000 1,100,000 Non COVID Response 22020402 02101 Maintenance of Office/Government Quarters Furniture 250,000 125,000 Non COVID Response 22020403 02101 Maintenance of Office Building / Residential Otrs 250,000 125,000 Non COVID Response 22020404 02101 Maintenance of Office / IT Equipments 3,000,000 1,500,000 Non COVID Response 22020405 02101 Maintenance of Plants/Generators 3,500,000 1,750,000 Non COVID Response 10,000,000 25,000,000 Non COVID Response 22020406 02101 Other Maintenance Services 220205 TRAINING-GENERAL 22020501 | 02101 | local training 2,000,000 1,000,000 Non COVID Response 22020502 | 02101 | international training 220206 OTHER SERVICES - GENERAL 22020601 | 02101 | Security Services 1,000,000 Non COVID Response 2,000,000 22020603 | 02101 | Residential Rent 250,000 125,000 Non COVID Response 22020605 02101 Cleaning & Fumigation Services 500,000 250,000 Non COVID Response 220207 CONSULTING & PROFESSIONAL SERVICES - GEN 22020701 02101 Financial Consulting 500,000 Non COVID Response 1,000,000 220208 FUEL & LUBRICANTS - GENERAL 3,250,000 Non COVID Response 22020801 02101 Motor Vehicle fuel Cost 6,500,000 22020803 | 02101 | Plant / Generator Fuel Cost 62,000,000 Non COVID Response 60,000,000 5,000,000 220209 FINANCIAL CHARGES - GENERAL 22020901 02101 Bank Charges (Other Than Interest) 200,000 Non COVID Response 400,000 220210 MISCELLANEOUS EXPENSES GENERAL 22021001 02101 Refreshment & Meals 1,350,000 Non COVID Response 2,700,000 22021002 02101 Honorarium & Sitting Allowance 4,500,000 2,250,000 Non COVID Response 22021003 02101 Publicity & Advertisements 3,500,000 1,750,000 Non COVID Response 22021006 02101 Postages & Courier Services 200,000 100,000 Non COVID Response 22021007 02101 Welfare Packages 5,000,000 2,500,000 Non COVID Response 22021008 02101 subscription to professional bodies 3,000,000 1,500,000 Non COVID Response 22021009 02101 Sporting Activities 250,000 Non COVID Response 500,000 123,500,000 **OVERHEAD COST TOTAL** 5,000,000 113,750,000 RECURRENT EXPENDITURE TOTAL 239,286,764 52,641,113 229,272,401

ADMIN CODE

012300400100

500,000 Non COVID Response

1,250,000 Non COVID Response

1,500,000 Non COVID Response

BUREAU FOR INFORMATION TECHNOLOGY

UTILITIES - GENERAL

22020301 02101 Office Stationeries/Computer Consumables

22020305 02101 Printing of Non Security Documents

MATERIALS & SUPPLIES - GENERAL

22020202 02101 Internet Access Charges

22020206 02101 Soft ware License Renewal

22020309 02101 uniforms & other clothing

22020205 02101 Electricity Charges

22020303 02101 newspapers

MDA:

220202

220203

Actual **Approved** Economic Fund **Approved COVID-Responsive Details of Expenditure** Expenditure Revised Estimates 2020 Code Code Jan - May 2020 Estimates 2020 or Not # # 2 # 21 PERSONNEL COST 2101 SALARIES AND WAGES 210101 SALARIES AND WAGES 21010101 | 02101 | BASIC SALARY 0 02101 Meal Subsidy 02101 Rent Subsidy 02101 Trans. Allow. 02101 Utility Allow. 02101 Warm Clothing Allowance 02101 Harzard Allowance 02101 Call Duty 02101 Furniture Allow. **PERSONNEL COST TOTAL** 0 2202 **OVERHEAD COST** 220201 TRAVEL& TRANSPORT - GENERAL 22020102 | 02101 | Local Travel & Transport - Others 1,000,000 1,000,000 Non COVID Response

2,000,000

2,500,000

3,000,000

10,000

0

0

22,500

5,000

MDA: **BUREAU FOR INFORMATION TECHNOLOGY** ADMIN CODE 012300400100 Actual Approved Economic Fund **Approved COVID-Responsive Details of Expenditure** Expenditure Revised **Estimates 2020** Code Code Jan - May 2020 or Not Estimates 2020 Ħ # Ħ 2 220204 MAINTENANCE SERVICES - GENERAL 22020401 02101 Maintenance of Motor Vehicle/Transport Equipment 500,000 1,000,000 Non COVID Response 22020402 02101 Maintenance of Office/Government Quarters Furniture 300,000 Non COVID Response 22020404 02101 Maintenance of Office / IT Equipments 2,000,000 1,000 300,000 Non COVID Response 22020405 02101 maintenance of plants/generators 500,000 250,000 Non COVID Response 1,000,000 72,500 22020406 02101 Other Maintenance Services 500,000 Non COVID Response 220205 TRAINING - GENERAL 1,500,000 Non COVID Response 22020501 02101 Local Training 3,000,000 770,000 CONSULTING & PROFESSIONAL SERVICES - GEN. 220207 22020605 02101 Information Technology Consulting 0 220208 FUEL & LUBRICANTS - GENERAL 22020801 02101 Motor Vehicle fuel Cost 250,000 125,000 Non COVID Response 250,000 Non COVID Response 22020803 02101 Plant / Generator Fuel Cost 500,000 220210 MISCELLANEOUS EXPENSES GENERAL 22021001 02101 Refreshment & Meals 0 22021002 02101 Honorarium & Sitting Allowance 0 22021003 02101 Publicity & Advertisements 22021007 | 02101 | Welfare Packages **OVERHEAD COST TOTAL** 16,260,000 871,000 8,475,000 16,260,000 8,475,000 RECURRENT EXPENDITURE TOTAL 871,000

MDA: MINISTRY OF TOURISM AND CULTURE ADMIN CODE: 013600100100

MDA: N	111/121	RY OF TOURISM AND CULTURE	1	ADMIN CODE:	013600100100	1
Economic Code	Fund Code	Details of Expenditure	Approved Estimates 2020	Actual Expenditure Jan - May 2020	Approved Revised Estimates 2020	COVID-Responsive or Not
2			N	N	N	
21		PERSONNEL COST				
2101		SALARIES AND WAGES				
210101		SALARIES AND WAGES				
21010101	02101	BASIC SALARY	107,471,025.20		0	Non COVID Response
	02101	Transport Allowance	12,440,077.60		0	Non COVID Response
	02101	Rent Allowance	54,000,075.08		0	Non COVID Response
	02101	Utility	4,752,439.84		0	Non COVID Response
	02101	MEAL SUBSIDY	1,708,229.85		0	Non COVID Response
	02101	HAZARD ALLW	29,198,202.72		0	Non COVID Response
	02101	FURN ALLW	5,120,837.08		0	Non COVID Response
	02101	LTG	0.00		0	
		PERSONNEL COST TOTAL	214,690,887	0	0	
2202		OVERHEAD COST				
220201		TRAVEL & TRANSPORT - GENERAL				
22020101	02101	LOCAL TRAVEL & TRANSPORT; TRAINING	2,000,000	151,460	1,151,460	Non COVID Response
22020102	02101	LOCAL TRAVEL & TRANSPORT; OTHERS	3,000,000	648,750	2,148,750	Non COVID Response
22020104	02101	INTERNATIONAL TRAVEL AND TRANSPORT	0		0	
220202		UTILITIES -GENERAL				
22020201	02101	ELECTRICITY CHARGES	0		0	
220203		MATERIALS & SUPPLIES - GENERAL			0	
22020301	02101	OFFICE STATIONERIES/COMPUTER CONSUMABLES	1,000,000	144,100	500,000	Non COVID Response
		PRINTING OF NON SECURITY DOCUMENTS	5,000,000	50,000	2,550,000	Non COVID Response
22020309	02101	UNIFORMS & OTHER CLOTHING & COSTUME	5,000,000	146,500	2,646,500	Non COVID Response

MDA: MINISTRY OF TOURISM AND CULTURE ADMIN CODE: 013600100100

MDA: M	ITIATOLI	RY OF TOURISM AND CULTURE		ADMIN CODE:	013600100100	
Economic Code	Fund Code	Details of Expenditure	Approved Estimates 2020	Actual Expenditure Jan - May 2020	Approved Revised Estimates 2020	COVID-Responsive or Not
2			N	N	*	
220204		MAINTENANCE SERVICE - GENERAL MAINTENANCE OF MOTOR VEHICLE/TRANSPORT				
22020401	02101	EQUIPMENTS	3,000,000	142,000	1,628,540	Non COVID Response
22020403	02101	MAINTENANCE OF OFFICE BUILDING/ RESIDENCE	2,000,000	177,440	1,000,000	Non COVID Response
22020404	02101	MAINTENANCE OF OFFICE / IT EQUIPMENTS	0	0	0	
22020405	02101	MAINTENANCE OF PLANT/GENERATORS	1,000,000	0	3,060,000	Non COVID Response
22020406	02101	OTHER MAINTENANCE SERVICES	7,500,000	3,760,000	5,000,000	Non COVID Response
220207		CONSULTING & PROFESSIONAL SERVICES - GENERA	AL .		0	
22020701	02101	FINANCIAL CONSULTING	0		0	
2202080		FUEL & LUBRICANTS - GENERAL			0	
22020803	02101	MOTOR VEHICLE FUEL COST	2,000,000	81,250	1,016,250	Non COVID Response
22020801	02101	PLANT/GENERATOR FUEL COST	5,000,000	110,000	2,610,000	Non COVID Response
220210		MISCELLANEOUS EXPENSES - GENERAL			0	
22021001	02101	REFRESHMENT AND MEALS (Sumu & Yankari)	2,000,000	108,000	1,108,000	Non COVID Response
		HONOURARIUM AND STTING ALLOWANCE (Yankari &	_			
		Headquarters)	0	0	0	
		PUBLICITY & ADVERTISEMENT	5,000,000	635,500	3,135,500	Non COVID Response
22021008	02101	SUPPORT TO PROFESSIONAL BODIES	0	0	0	
22040203	02101	CONTRIBUTION TO INTERNATIONAL ORGANISATION	5,000,000	0	2,500,000	Non COVID Response
		OVERHEAD COST TOTAL	48,500,000	6,155,000	30,055,000	
		RECURRENT EXPENDITURE TOTAL	263,190,887	6,155,000	30,055,000	

MDA: OFFICE OF THE HEAD OF CIVIL SERVICE ADMIN CODE 012500100100 Actual **Approved** Economic Fund **Approved** Revised **COVID-Responsive Details of Expenditure Expenditure** Estimates 2020 Code Code Jan - May 2020 **Estimates 2020** or Not 2 Ħ Ħ Ħ 21 PERSONNEL COST 2101 SALARIES AND WAGES 210101 SALARIES AND WAGES 21010101 | 02101 | Basic Salary 603,732,804 240,471,775 528,609,008 Non COVID Response 02101 Rent Subsidy 150,165,988 75,936,824 158,302,914 Non COVID Response 02101 Meal Subsidy 6,465,995 Non COVID Response 6,513,446 2,627,353 46,029,993 46,660,139 Non COVID Response 02101 Transport Allw 20,164,680 23,364,222 Non COVID Response 02101 Utility Allw 20,457,764 13,319,511 02101 Ent. Allw. 5,376,200 4,656,311 6,841,495 Non COVID Response 2,819,310 Non COVID Response 02101 Inducement Allw 2,449,105 1,654,274 02101 Shifting Allw 631,410 115,283 588,841 Non COVID Response 02101 Hazard Allw 8,362,403 4,027,362 8,712,914 Non COVID Response 02101 | Secretarial Allw 1,889,200 762,665 1,874,899 Non COVID Response 1,437,257 Non COVID Response 02101 Outfit Allw 1,544,501 371,914 02101 TP/SIWES Allw 103,121 Non COVID Response 137,495 02101 Warm Clothing/T Allw 155,150 Non COVID Response 91,272 93,171 02101 Capacity Building Allw 5,362,470 Non COVID Response 4,696,638 2,759,988 02101 Lagislative Allw 1,743,577 650,925 1,698,116 Non COVID Response 02101 Domestic Allw 36,143,580 Non COVID Response 35,815,110 15,289,193 02101 CSC Allw 3,761,789 Non COVID Response 3,427,611 1,600,928 02101 Furniture Allw 64,120,366 Non COVID Response 65,349,908 25,085,085 5,621,043 02101 Hardship Allw 8,340,000 9,657,254 Non COVID Response 52,613 Non COVID Response 02101 Project Allw 70,150 6,162,540 Non COVID Response 02101 Field Allw 8,216,721 0 02101 le-Governance Allw 8,118,841 6,089,131 Non COVID Response 02101 SEPIP ACAD 285,107 0 Non COVID Response 8,149,752 02101 YESSO Allw 0 Non COVID Response 6,668,592 1,680,000 02101 LTG 0 Non COVID Response 4,603,929 Non COVID Response 02101 ICT Allowance 5,040,657 823,436 02101 Exam Sup Allowance 167,654 77,277 173,128 Non COVID Response 955,432 730,462 Non COVID Response 02101 Research Journal Allowance 26,500 02101 | Salary Underpayment 1,232,313 924,235 Non COVID Response 02101 TSS 993,124 Non COVID Response 1,324,165

997,980,381

335,969

918,983,124

PERSONNEL COST TOTAL

MDA: ADMIN CODE OFFICE OF THE HEAD OF CIVIL SERVICE 012500100100 Actual Approved Economic Fund **Approved COVID-Responsive Details of Expenditure** Revised Expenditure Code Code **Estimates 2020** Jan - May 2020 Estimates 2020 or Not 21010103 02101 Basic Salary 61,008,222 24,271 35,756,167 Non COVID Response 02101 Rent Subsidy 36,056,112 17,042,084 Non COVID Response 02101 Transport Allw 487,540 Non COVID Response 650,053 15,953,584 02101 Utility Allw 11,965,188 Non COVID Response 02101 Ent. Allw. 10,092,653 Non COVID Response 13,456,871 02101 Inducement Allw 3,078,288 2,308,716 Non COVID Response 02101 Call Duty Allw 2,685,867 2,014,400 Non COVID Response 02101 Hazard Allw 2,876,601 Non COVID Response 3,835,468 19,912,970 Non COVID Response 02101 Domestic Allw 39,883,960 02101 Newspaper/Medical Allw 7,976,794 7,311,809 Non COVID Response 2,204,956 37,023,243 Non COVID Response 02101 Vehicle Maintenance Allw 40,391,470 11,164,073 02101 Capacity Building Allw 6,248,527 Non COVID Response 7,104,708 1,839,992 02101 Furniture Allw 37,326,531 17,994,898 Non COVID Response 12,030,359 Non COVID Response 13,294,651 3,414,953 02101 Personal Asst Allw 02101 Hardship Allw 2,614,544 1,960,908 Non COVID Response 02101 HIPrfNonClinical Allw 2,635,416 1,976,562 Non COVID Response 02101 Robe Allw 7,102,544 3,326,908 Non COVID Response 0 Non COVID Response 02101 YESSO Allw 2,400,000 829,848 02101 CSC Allowance 287,180 215,385 Non COVID Response 02101 outfit Allowance 1,044,390 93,033 783,293 Non COVID Response 297,455,083 **CRF CHARGES SALARIES TOTAL** 19,478,093 190,329,533 210202 SOCIAL CONTRIBUTIONS 21020204 02101 Employees Compensation Fund 15,000,000 15,000,000 Non COVID Response 22010101 | 02101 | Gratuity 80,000,000 40,000,000 Non COVID Response **SOCIAL CONTRIBUTIONS TOTAL** 95,000,000 55,000,000 2202 OVERHEAD COST 220201 TRAVEL& TRANSPORT - GENERAL 22020101 02101 local travel & transport: training 10,000,000 7,438,513 Non COVID Response 2,133,513 3,333,905 Non COVID Response 22020102 | 02101 | Local Travel & Transport - Others 5,000,000 833,905 22020103 02101 international travel & transport: training 0 22020104 02101 International Travel - Others 0 220202 UTILITIES - GENERAL

0

0

0

22020202 | 02101 | Telephone Charges

22020205 | 02101 | Water Rates

22020203 02101 internet access charges

MDA: ADMIN CODE OFFICE OF THE HEAD OF CIVIL SERVICE 012500100100 Actual **Approved Economic** Fund **Approved COVID-Responsive** Revised **Details of Expenditure** Expenditure Estimates 2020 Code Code Jan - May 2020 or Not **Estimates 2020** 2 # Ħ 220203 MATERIALS & SUPPLIES - GENERAL 22020301 02101 Office Stationeries/Computer Consumables 3,000,000 3,000,000 Non COVID Response 699,000 22020302 02101 books 2,000,000 1,000,000 Non COVID Response 350,000 Non COVID Response 22020303 | 02101 | newspapers 500,000 100,000 22020304 02101 Magazines & Periodicals 250,000 Non COVID Response 500,000 22020305 02101 Printing of Non Security Documents 150,000 Non COVID Response 300,000 22020309 02101 uniforms & other clothing 220204 **MAINTENANCE SERVICES - GENERAL** 4,900,890 Non COVID Response 22020401 02101 Maintenance of Motor Vehicle/Transport Equipment 3,000,000 78,000 6,000,000 22020403 02101 Maintenance of Office Building / Residential Otrs 10,000,000 Non COVID Response 5,300,890 22020404 02101 Maintenance of Office / IT Equipments 2,000,000 Non COVID Response 2,000,000 999,000 22020405 02101 Maintenance of Plants/Generators 1,000,000 1,700,000 Non COVID Response 22020406 02101 Other Maintenance Services 15,000,000 10,000,000 Non COVID Response 2,538,000 220205 TRAINING - GENERAL 22020501 02101 Local Training 27,500,000 27,142,000 45,000,000 Non COVID Response 22020502 02101 International Training 220206 OTHER SERVICES - GENERAL 22020605 02101 cleaning & fumigation services 24,200,000 Non COVID Response 30,000,000 14,400,000 220207 CONSULTING & PROFESSIONAL SERVICES -22020701 02101 Financial Consulting 0 220208 FUEL & LUBRICANTS - GENERAL 947,000 3,000,000 Non COVID Response 22020801 02101 Motor Vehicle fuel Cost 4,000,000 2,000,000 Non COVID Response 22020803 02101 Plant / Generator Fuel Cost 1,500,000 800,000 220210 MISCELLANEOUS EXPENSES GENERAL 1,300,000 Non COVID Response 22021001 02101 Refreshment & Meals 2,000,000 858,000 22021002 02101 Honorarium & Sitting Allowance 50,000,000 41,699,000 70,000,000 Non COVID Response 22021003 02101 publicity & advertisements 1,000,000 500,000 Non COVID Response 22021006 02101 Postages & Courier Services 250,000 Non COVID Response 500,000 22021007 | 02101 | Welfare Packages 400,000 200,000 Non COVID Response 22021011 02101 Recruitment and Appointment (service wide) 40,000,000 7,772,872 27,923,622 Non COVID Response 22021013 02101 Promotion (service wide) 5,000,000 Non COVID Response 10,000,000 **OVERHEAD COST TOTAL** 106,301,180 215,200,000 223,496,930 RECURRENT EXPENDITURE TOTAL 126,115,242 1,387,809,587 1,605,635,465

BAUCHI STATE PENSION BOARD MDA: ADMIN CODE 012500200100 Actual Approved Economic Fund **Approved COVID-Responsive Details of Expenditure** Expenditure Revised Code Code Estimates 2020 or Not Jan - May 2020 Estimates 2020 2 # Ħ 14 21 **PERSONNEL COST** 2101 SALARIES AND WAGES 210101 **SALARIES AND WAGES** 6,796,358 Non COVID Response 21010101 02101 BASIC SALARY 6,159,406 3,549,537 444,493 368,443 Non COVID Response 02101 | Meal Subsidy 57,491 02101 Rent Subsidy 1,479,352 1,731,550 Non COVID Response 1,021,483 313,212 421,520 Non COVID Response 02101 Trans. Allow. 306,445 02101 Utility Allow. 237,972 136,198 261,417 Non COVID Response 02101 Furniture Allow. 3,500,000 22,744 200,000 02101 Leave Grant 02101 | Yearly Increment/Promotion PERSONNEL COST TOTAL 12,134,435 5,093,897 9,779,288 OTHER RECURRENT COSTS 22 2201 SOCIAL BENEFITS 220101 SOCIAL BENEFITS 22010101 | 02101 | Gratuity 3,000,000,000 409,088,608 1,516,216,896 Non COVID Response 22010102 | 02101 | Pension 5,500,000,000 2,298,041,477 5,183,574,723 Non COVID Response **SOCIAL BENEFITS TOTAL** 8,500,000,000 2,707,130,084 6,699,791,618 2202 **OVERHEAD COST** 220201 TRAVEL& TRANSPORT - GENERAL 22020102 02101 Local Travel & Transport - Others 2,000,000 12,000 1,012,000 Non COVID Response 220202 **UTILITIES - GENERAL** 22020202 | 02101 | Telephone Charges 0 MATERIALS & SUPPLIES - GENERAL 220203 3,000,000 22020301 | 02101 | Office Stationeries/Computer Consumables 7,000 1,507,000 Non COVID Response 22020303 02101 newspapers 0 22020305 02101 Printing of Non Security Documents 0 0 22020309 02101 uniforms & other clothing 0

BAUCHI STATE PENSION BOARD MDA: ADMIN CODE 012500200100 **Approved** Actual Economic Fund **Approved COVID-Responsive** Revised **Details of Expenditure** Expenditure Code Estimates 2020 Code Jan - May 2020 or Not **Estimates 2020** Ħ ¥ 220204 MAINTENANCE SERVICES - GENERAL 22020401 02101 Maintenance of Motor Vehicle/Transport Equipment 500,000 20,000 270,000 Non COVID Response 22020402 02101 Maintenance of Office/Government Quarters Furniture 22020404 02101 Maintenance of Office / IT Equipments 22020405 02101 maintenance of plants/generators 200,000 Non COVID Response 400,000 22020406 02101 Other Maintenance Services 1,000,000 52,000 552,000 Non COVID Response 220205 TRAINING - GENERAL 22020501 02101 Local Training 600,000 Non COVID Response 1,200,000 220206 other services - general 22020605 02101 cleaning & fumigation services 50,000 Non COVID Response 100,000 220208 FUEL & LUBRICANTS - GENERAL 800,000 405,000 Non COVID Response 22020801 02101 Motor Vehicle fuel Cost 5,000 22020803 02101 Plant / Generator Fuel Cost 210,000 Non COVID Response 400,000 10,000 220210 MISCELLANEOUS EXPENSES GENERAL 1,000,000 500,000 Non COVID Response 22021001 02101 Refreshment & Meals 22021002 02101 Honorarium & Sitting Allowance 2,000,000 1,029,000 Non COVID Response 29,000 22021003 02101 Publicity & Advertisements 50,000 Non COVID Response 100,000 22021006 02101 Postages & Courier Services 22021007 02101 Welfare Packages 800,000 400,000 Non COVID Response 22021014 02101 Annual Budget Expenses And Administration **OVERHEAD COST TOTAL** 13,300,000 135,000 6,785,000 RECURRENT EXPENDITURE TOTAL 2,712,358,981 8.525.434.435 6.716.355.906

MDA: OFFICE OF STATE AUDITOR GENERAL ADMIN CODE 014000100100 Actual Approved Fund **Approved** Economic **COVID-Responsive Details of Expenditure Expenditure** Revised Estimates 2020 Code Code Jan - May 2020 Estimates 2020 or Not 2 # # # 21 PERSONNEL COST 2101 SALARIES AND WAGES 210101 SALARIES AND WAGES 21010101 02101 BASIC SALARY 89,137,878 Non COVID Response 85,237,942 44,935,081 02101 MEAL SUBSIDY 25,571,383 415,139 19,429,489 Non COVID Response 10,671,415 10,303,445 17,000,000 Non COVID Response 02101 RENT SUBSIDY 02101 TRANSPORT ALLOWANCE 3,409,518 3,163,724 4,471,412 Non COVID Response 02101 UTILITY ALLOWANCES 29,833,280 1,406,100 23,225,748 Non COVID Response 02101 INDUCEMENT ALLOWANCE 42,618,971 12,110,859 39,223,632 Non COVID Response 02101 HAZARD ALLOWANCE 29,833,280 17,310,417 32,743,983 Non COVID Response 02101 OUTFIT CLOTHING ALLOWANCE 5,185,840 5,012,200 5,151,581 Non COVID Response 02101 SHIFTING ALLOWANCE 1,440,000 41,026 1,121,026 Non COVID Response 02101 CAPACITY ALLOWANCE 8,533,794 600,000 6,760,346 Non COVID Response 02101 L.T.G. 0 Non COVID Response 22,440 02101 SECRETARIAT ALLOWANCE 5,000 19,830 Non COVID Response 232,604 3,850 02101 ENTERTAINMENT ALLOWANCE 176,763 Non COVID Response 5,692,670 02101 DOMESTIC ALLOWANCES 96,919 4,327,654 Non COVID Response PERSONNEL COST TOTAL 248,283,136 95,403,760 242,789,341 2202 **OVERHEAD COST** 220201 TRAVEL& TRANSPORT - GENERAL 22020102 02101 Local Travel & Transport - Others 2,000,000 6,385,000 Non COVID Response 2,387,697 220202 **UTILITIES - GENERAL** 22020203 | 02101 | internet access charges 100,000 22020205 | 02101 | Water Rates 100,000 Non COVID Response 22020208 02101 software charges/ license renewal 0

MDA:OFFICE OF STATE AUDITOR GENERALADMIN CODE014000100100

MDA:		OFFICE OF STATE AUDITOR GENERAL		ADMIN CODE	014000100100	
Economic Code	Fund Code	Details of Expenditure	Approved Estimates 2020	Actual Expenditure Jan - May 2020	Approved Revised Estimates 2020	COVID-Responsive
2			N	Ħ	Ħ	
220203		MATERIALS & SUPPLIES - GENERAL				
22020301	02101	Office Stationeries/Computer Consumables Production of Report to Public Accounts Committee	2,000,000	399,000	3,363,000	Non COVID Response
22020313	02101	(PAC)	10,000,000	8,000,000	10,000,000	Non COVID Response
22020309	02101	Uniforms & Other Clothing	0		0	
220204		MAINTENANCE SERVICES - GENERAL			0	
22020401	02101	Maintenance of Motor Vehicle/Transport Equipment	2,000,000	124,000	1,089,000	Non COVID Response
22020402	02101	Maintenance of Office/Government Quarters Furniture	1,000,000	105,000	2,095,000	Non COVID Response
22020404	02101	Maintenance of Office / IT Equipments	500,000	194,000	428,000	Non COVID Response
220205		TRAINING - GENERAL			0	
22020501	02101	Local Training	3,000,000		1,500,000	Non COVID Response
	02101	International Training CONSULTING & PROFESSIONAL SERVICES -	0		0	
<i>220207</i>		GENERAL			0	
22020701	02101	Financial Consulting	10,000,000	7,812,500	31,275,000	Non COVID Response
220208		FUEL & LUBRICANTS - GENERAL			0	
22020801	02101	Motor Vehicle fuel Cost	1,500,000	430,000	1,930,000	Non COVID Response
22020803	02101	Plant / Generator Fuel Cost	400,000		200,000	Non COVID Response
220210		MISCELLANEOUS EXPENSES GENERAL			0	
22021001	02101	Refreshment & Meals	500,000	22,000	260,000	Non COVID Response
22021002	02101	Honorarium & Sitting Allowance	250,000	1,032,000	2,524,000	Non COVID Response
22021004	02101	Medical Expenses	0	0	0	
22021007	02101	Welfare Packages	500,000	45,000	545,000	Non COVID Response
		OVERHEAD COST TOTAL	33,750,000	20,551,197	61,694,000	
		RECURRENT EXPENDITURE TOTAL	282,033,136	115,954,957	304,483,341	

MDA: OFFICE OF AUDITOR GENERAL FOR LOCAL GOVERNMENT ADMIN CODE 014000200100 Actual Approved **Economic** Fund **Approved COVID-Responsive Details of Expenditure Expenditure** Revised Estimates 2020 Code Code Jan - May 2020 Estimates 2020 or Not 2 Ħ Ħ Ħ 21 **PERSONNEL COST** 2101 SALARIES AND WAGES 210101 SALARIES AND WAGES 56,119,584 55,965,364 Non COVID Response 21010101 02101 BASIC SALARY 13,875,676 590,611 Non COVID Response 02101 MEAL SUBSIDY 592,921 145,921 16,835,986 4,162,703 16,789,692 Non COVID Response 02101 RENT SUBSIDY 02101 TRANSPORT ALLOWANCE 5,050,796 1,248,811 5,036,908 Non COVID Response 2,244,796 2,238,624 Non COVID Response 02101 UTILITY ALLOWANCE 555,027 02101 FURNITURE ALLOWANCE 957,775 3,893,559 3,877,944 Non COVID Response 28,059,795 27,868,342 Non COVID Response 02101 HAZARD ALLOWANCE 6,823,496 4,776,455 19,507,848 Non COVID Response 02101 INDUCEMENT ALLOWANCE 19,641,857 02101 CLOTHING ALLOWANCE 19,641,857 4,856,487 19,587,879 Non COVID Response 32,780 Non COVID Response 02101 ENTERTAIMENT ALLOWANCE 35,640 6,050 02101 DOMESTIC ALLOWANCE 174,453 Non COVID Response 232,604 02101 SHIFTING ALLOWANCE 14,929 Non COVID Response 16,286 2,714 02101 LEAVE TRANSPORT GRANT 02101 Yearly Increment/Promotion **PERSONNEL COST TOTAL** 152,349,395 37,408,399 151,670,445 2202 **OVERHEAD COST** 220201 TRAVEL& TRANSPORT - GENERAL 22020102 02101 Local Travel & Transport - Others 2,000,000 10,000,000 Non COVID Response 220202 **UTILITIES - GENERAL** 22020202 02101 Telephone Charges 0 22020203 02101 internet access charges 0 22020205 02101 water rates 0 220203 **MATERIALS & SUPPLIES - GENERAL** 22020301 02101 Office Stationeries/Computer Consumables 2,000,000 33,300 1,000,000 Non COVID Response 22020302 02101 Books 22020304 02101 Magazines & Periodicals 0 22020305 02101 Printing of Non Security Documents 500,000 250,000 Non COVID Response 22020309 02101 Uniforms & Other Clothing

MDA: OFFICE OF AUDITOR GENERAL FOR LOCAL GOVERNMENT ADMIN CODE 014000200100

MDA.	OIIIC	E OF AUDITOR GENERAL FOR LOCAL GOVERNMENT		ADMIN CODE	014000200100	
Economic Code	Fund Code	Details of Expenditure	Approved Estimates 2020	Actual Expenditure Jan - May 2020	Approved Revised Estimates 2020	COVID-Responsive or Not
2			N	*	*	
220204		MAINTENANCE SERVICES - GENERAL				
22020401	02101	Maintenance of Motor Vehicle/Transport Equipment	1,000,000	9,000	10,000,000	Non COVID Response
22020402	02101	Maintenance of Office/Government Quarters Furniture	0		0	
22020403	02101	maintenance of office building / residential qtrs	0		0	
22020404	02101	Maintenance of Office / IT Equipments	0		0	
22020406	02101	Other Maintenance Services	500,000		250,000	Non COVID Response
220205		TRAINING - GENERAL			0	
22020501	02101	Local Training	3,000,000		2,000,000	Non COVID Response
22020502	02101	international training	0		0	
220206		OTHER SERVICES - GENERAL			0	
22020601	02101	security services	150,000		75,000	Non COVID Response
22020605	02101	cleaning & fumigation services	400,000		200,000	Non COVID Response
<i>220207</i>		CONSULTING & PROFESSIONAL SERVICES - GEN			0	
22020701	02101	financial consulting	0		0	
220208		FUEL & LUBRICANTS - GENERAL			0	
22020801	02101	Motor Vehicle fuel Cost	1,000,000	20,000	500,000	Non COVID Response
220210		MISCELLANEOUS EXPENSES GENERAL				
22021001	02101	refreshment & meals	600,000		300,000	Non COVID Response
22021002	02101	Honorarium & Sitting Allowance	800,000		400,000	Non COVID Response
22021006	02101	Postages & Courier Services	300,000		150,000	Non COVID Response
22021007	02101	Welfare Packages	1,000,000		500,000	Non COVID Response
22021008	02101	subscription to professional bodies	500,000		0	Non COVID Response
220301		STAFF LOANS & ADVANCES			0	
22030102	02101	Bicycle Advances	0		0	
		OVERHEAD COST TOTAL	13,750,000	62,300	25,625,000	
		RECURRENT EXPENDITURE TOTAL	166,099,395	37,470,699	177,295,445	

1DA:		MINISTRY OF LOCAL GOVERNMENT AFFAIRS		ADMIN CODE	015500100100	
Economic Code	Fund Code	Details of Expenditure	Approved Estimates 2020	Actual Expenditure Jan - May 2020	Approved Revised Estimates 2020	COVID-Responsive or Not
2			N	N	N	
21		PERSONNEL COST				
2101		SALARIES AND WAGES				
210101		SALARIES AND WAGES				
21010101	02101	Basic Salary	33,276,299	7,728,144	32,685,368	Non COVID Response
	02101	Meal Subsidy	409,374	96,212	403,242	Non COVID Response
	02101	Rent Subsidy	8,912,303	2,273,991	8,958,218	Non COVID Response
	02101	Transp. Allow.	2,919,081	688,991	2,878,302	Non COVID Response
	02101	Utility Allow.	1,211,052	306,218	1,214,507	Non COVID Response
	02101	Entert. Allow.	47,520	10,230	45,870	Non COVID Response
	02101	Induce. Allow.	4,255,356	1,018,350		Non COVID Response
	02101	Domestic Staff Allow.	697,812	174,453	697,812	Non COVID Response
	02101	Furnit. Allow.	1,818,342	425,246	1,789,003	Non COVID Response
	02101	Hazard Allow.	6,548,268	1,373,220	6,284,421	Non COVID Response
	02101	Hardship Allow.	5,904,840	1,261,746	5,690,376	Non COVID Response
		PERSONNEL COST TOTAL	66,000,247	15,356,802	64,856,987	
2202		OVERHEAD COST				
220201		TRAVEL& TRANSPORT - GENERAL				
22020102	02101	Local Travel & Transport - Others	10,000,000		5,000,000	Non COVID Response
22020104	02101	international travel & transport- others	6,000,000		3,000,000	Non COVID Response
220202		UTILITIES - GENERAL			0	
22020202	02101	Telephone Charges	500,000		250,000	Non COVID Response
22020203	02101	internet access charges	1,000,000		500,000	Non COVID Response
		Water Rates	0		0	·
220203		MATERIALS & SUPPLIES - GENERAL			0	
22020301	02101	Office Stationeries/Computer Consumables	8,000,000		4,000,000	Non COVID Response
22020302		· ·	0		0	,
		Printing of Non Security Documents	3,500,000		1,750,000	Non COVID Response
		uniforms & other clothing	500,000			Non COVID Response
220204		MAINTENANCE SERVICES - GENERAL	,		0	,
22020401	02101	Maintenance of Motor Vehicle/Transport Equipment	5,000,000		2,500,000	Non COVID Response
		Maintenance of Office/Government Quarters Furniture	3,000,000			Non COVID Response

MDA: **MINISTRY OF LOCAL GOVERNMENT AFFAIRS** ADMIN CODE 015500100100 Actual **Approved** Economic Fund **Approved** Expenditure Revised **COVID-Responsive Details of Expenditure** Estimates 2020 Code Code Jan - May 2020 Estimates 2020 or Not 2 Ħ N Ħ 22020403 02101 maintenance of office building / residential gtrs 2,000,000 1,000,000 Non COVID Response 22020404 02101 maintenance of office / it equipments 5,000,000 Non COVID Response 22020406 02101 Other Maintenance Services 10,000,000 220205 TRAINING - GENERAL 25,000,000 Non COVID Response 22020501 | 02101 | Local Training 10,500,000 220207 CONSULTING & PROFESSIONAL SERVICES - GEN 22020701 02101 Financial Consulting 0 220208 fuel & lubricants - general 22020801 02101 motor vehicle fuel cost 5,000,000 7,500,000 Non COVID Response 22020803 | 02101 | plant / generator fuel cost 500,000 Non COVID Response 1,000,000 220209 FINANCIAL CHARGES - GENERAL 22020901 | 02101 | bank charges (other than interest) 1,000,000 500,000 Non COVID Response 22020902 | 02101 | Insurance Premium 220210 MISCELLANEOUS EXPENSES GENERAL 22021001 02101 Refreshment and Meals 5,000,000 2,500,000 Non COVID Response 22021002 02101 Honorarium & Sitting Allowance 5,000,000 2,500,000 Non COVID Response 1,000,000 Non COVID Response 22021003 | 02101 | publicity & advertisements 2,000,000 22021004 02101 Welfare Packages 20,000,000 250,000,000 COVID Response 22021006 02101 subscription to professional bodies 2,000,000 1,000,000 Non COVID Response 22021007 02101 special days/celebrations 0 220401 LOCAL GRANTS AND CONTRIBUTIONS 22040109 02101 grants to communities/ngos 5,000,000 2,500,000 Non COVID Response **OVERHEAD COST TOTAL** 106,000,000 317,750,000 172,000,247 RECURRENT EXPENDITURE TOTAL 15,356,802 382,606,987

MDA: MIN. OF AGRICULTURE AND RURAL DEVELOPMENT ADMIN CODE 021500100100 Actual Approved Economic Fund **Approved COVID-Responsive Expenditure Details of Expenditure** Revised Code Code Estimates 2020 Jan - May 2020 or Not Estimates 2020 14 2 Ħ 21 PERSONNEL COST 2101 SALARIES AND WAGES 210101 SALARIES AND WAGES 21010101 | 02101 | Basic Salary 706,697,333 374,939,120 758,368,789 Non COVID Response 02101 Meal Subsidy 135,704,274 1,546,674 20,714,431 Non COVID Response 02101 Rent Subsidy 70,176,890 30,356,067 71,052,136 Non COVID Response 02101 Transport Allowances 24,115,221 Non COVID Response 25,480,359 8,251,965 02101 Utility Allowances 8,892,495 3,589,239 8,845,649 Non COVID Response 02101 Furniture Allowances 11,270,542 11,257,097 Non COVID Response 4,621,053 02101 LTG Allowances 0 Non COVID Response 1,947,649 Non COVID Response 02101 Field Visit Allowances 1,937,746 824,087 26,208,292 26,814,823 Non COVID Response 02101 Hazard Allowances 11,863,325 02101 Teaching Allowances 13,447,556 Non COVID Response 14,620,357 2,482,288 02101 Call Duty Allowances 88,067,690 48,698,322 95,340,066 Non COVID Response 02101 Special Allowances 15,019,034 12,547,088 Non COVID Response 2,148,149 8,534,338 8,726,590 Non COVID Response 02101 Rural Allowances 3,796,423 3,661,249 Non COVID Response 02101 Fxam Allowances 3,519,095 1,684,165 02101 Workshop Allowances 1,354,577 586,700 1,371,280 Non COVID Response 02101 Farm Consultation Allowances 23,853,905 9,832,621 23,925,173 Non COVID Response 02101 Inducement Allowances 4,928,505 2,077,207 4,968,815 Non COVID Response 1,009,357 869,108 Non COVID Response 02101 Journal/Research Allowances 183,025 5,000 Non COVID Response 02101 Secreteriate Allowances 6,000 500 02101 Shifting Duty Allowances 8,891,782 Non COVID Response 11,855,709 02101 Clothing Allowances 169,776 Non COVID Response 154,826 94,174 02101 Uniform Allowances 13,988 Non COVID Response 15,984 4,000 02101 Entertaiment Allowances 515,554 41,470 411,635 Non COVID Response 02101 | Conhence 20% **PERSONNEL COST TOTAL** 1,159,822,861 507,620,574 1,097,464,902 2202 **OVERHEAD COST** 220201 TRAVEL& TRANSPORT - GENERAL 22020202 02101 Local Travel & Transport-Training 3,000,000 95,000 1,500,000 Non COVID Response 2,794,750 Non COVID Response 22020205 | 02101 | Local Travel & Transport - others 5,000,000 294,750 220203 **UTILITIES-GENERAL** 22020305 02101 Telephone charges 0 22020204 02101 Internet Access Charges 0

MDA:	MIN. C	OF AGRICULTURE AND RURAL DEVELOPMENT		ADMIN CODE	021500100100	
Economic Code	Fund Code	Details of Expenditure	Approved Estimates 2020	Actual Expenditure Jan - May 2020	Approved Revised Estimates 2020	COVID-Responsive or Not
2			N	Ħ	Ħ	
220203		MATERIALS & SUPPLIES-GENERAL				
22020301	02101	Office stationeries/computer consumables	4,000,000	36,500	2,018,500	Non COVID Response
		Newspapers	0	0	0	
22020304	02101	Magazines & periodicals	0	0	0	
		Printing of Non security Documents	2,000,000	230,000	1,000,000	Non COVID Response
22020307	02101	Drugs and Medical Supplies	3,000,000	2,250,000	3,650,000	Non COVID Response
		Food stuff/catering material supplies (Buffer Stock				
22020311	02101	Scheme)	55,000,000	54,000,000	350,000,000	COVID Response
220204		MAINTENANCE SERVICES -GENERAL			0	
22020401	02101	Maintenance of motor vehicle/Transport equipment	2,000,000	1,040,000	1,300,000	Non COVID Response
		Maintenance of office/Government quarters furniture	1,250,000	96,500	721,500	Non COVID Response
22020403	02101	Maintenance of office Building/Residential quarters	0	0	0	
22020404	02101	Maintenance of Office/IT Equipment	5,000,000	1,580,000	2,500,000	Non COVID Response
		Other Maintenance Services	6,000,000	3,701,500	5,530,500	Non COVID Response
220205		TRAINING GENERAL			0	
22020501	02101	Local Training	3,000,000	30,000	1,530,000	Non COVID Response
220206		OTHER SERVICES - GENERAL			0	
22020605	02101	Cleaning & fumigation Services	0		0	
<i>220207</i>		CONSULTING & PROFESSIONAL SERVICES- GENERA	Å L		0	
22020703	02101	Legal services	0		0	
		Surveying Services	0		0	
220208		FUEL & LUBRICANTS-GENERAL			0	
22020801	02101	Motor Vehicle Fuel Cost	2,000,000	31,200	1,031,200	Non COVID Response
		Plant/Generator Fuel Cost	1,000,000		500,000	Non COVID Response
220210		MISCELLENEOUS EXPENSESGENERAL	, ,		0	
22021001	02101	Refreshment & Meals	0		0	
22021002	02101	Honorarium & Sitting allowances	0		0	
22021003	02101	Publicity & advertisement	0		0	
22021007	02101	Special days/celebrations	0		0	
22021008	02101	Welfare Packages	0		0	
220401		LOCAL GRANTS AND CONTRIBUIONS			0	
22040109	02101	Grants to communities/NGOs	0		0	
		OVERHEAD COST TOTAL	92,250,000			
		RECURRENT EXPENDITURE TOTAL	1,252,072,861	571,006,024	1,471,541,352	

MDA: **COLLEGE OF AGRICULTURE** ADMIN CODE 021500700100 Actual Approved Economic Fund Approved **COVID-Responsive Details of Expenditure** Expenditure Revised Estimates 2020 Code Code Jan - May 2020 Estimates 2020 or Not Ħ 2 Ħ Ħ 21 PERSONNEL COST 2101 SALARIES AND WAGES 210101 SALARIES AND WAGES 21010101 | 02101 | SALARY (BASIC SAALRY) 330,670,665 126,013,532 324,477,047 Non COVID Response 02101 | Call duty allowance 8,335,000 3,641,200 8,435,970 Non COVID Response 02101 Contract addition allowance 7,812,366 5,859,274 Non COVID Response 02101 Field visit allowance 8,918,940 1,268,867 7,462,038 Non COVID Response 02101 Project allowance 7,281,477 Non COVID Response 8,678,192 1,268,867 02101 Rent subsidy 26,809,301 25,984,595 20,157,344 Non COVID Response 02101 Shift duty allowance 3,079,447 1,405,322 3,212,743 Non COVID Response 02101 Teaching Practice/SIWES 1,302,713 1,297,960 2,030,128 Non COVID Response 02101 Yearly Increment/Promotion 395,606,624 378,916,022 **PERSONNEL COST TOTAL** 160,880,343 2202 OVERHEAD COST TRAVEL& TRANSPORT - GENERAL 220201 22020102 02101 Local Travel & Transport - Others 4,200,000 2,100,000 Non COVID Response UTILITIES - GENERAL 220202 22020201 02101 Electricity Charges 22020205 | 02101 | water rates 220203 MATERIALS & SUPPLIES - GENERAL 22020301 02101 Office Stationeries/Computer Consumables 1,920,000 960,000 Non COVID Response 22020302 | 02101 | Books 165,600 82,800 Non COVID Response 22020303 | 02101 | Newspapers 22020304 02101 Magazines & Periodicals 110,400 Non COVID Response 220,800 22020305 02101 Printing of Non Security Document 22020306 02101 Printing of Security Document 22020307 | 02101 | Drugs & Medical Supplies 741,600 Non COVID Response 1,483,200 22020309 02101 Uniforms & Other Clothing 22020310 02101 Teaching Aid/Instruction Materials 1,400,000 Non COVID Response 2,800,000 220204 **MAINTENANCE SERVICES - GENERAL** 2101 Maintenance of Motor Vehicle/Transport Equipment 474,000 Non COVID Response 22020401 948,000 Maintenance of Office/Government Quarters Furniture 864,000 Non COVID Response 22020402 2101 1,728,000 2101 | Maintenance of Office Building / Residential Qtrs 2,400,000 1,200,000 Non COVID Response 22020403 324,000 Non COVID Response 22020404 2101 | Maintenance of Office / IT Equipments 648,000

MDA: COLLEGE OF AGRICULTURE ADMIN CODE 021500700100

MDA:	1	COLLEGE OF AGRICULTURE		ADMIN CODE	021500700100	
Economic Code	Fund Code	Details of Expenditure	Approved Estimates 2020	Actual Expenditure Jan - May 2020	Approved Revised Estimates 2020	COVID-Responsive or Not
2			N	N	N	
22020405		Maintenance of Plants/Generators	331,200			Non COVID Response
22020406		Other Maintenance Services	648,000		324,000	Non COVID Response
22020413	2101	Minor Road Maintenance			0	
220205		TRAINING - GENERAL			0	
	02101	Local Training	1,600,000		800,000	Non COVID Response
220206	00404	OTHER SERVICES - GENERAL	2 222 222		0	
		Security Services	2,020,000			Non COVID Response
	02101	cleaning & fumigation services	1,008,000		504,000	Non COVID Response
220207	00404	CONSULTING & PROFESSIONAL SERVICES -			0	
		Financial Consulting	0		0	
	02101	information technology consulting	0		0	
220208	00404	FUEL & LUBRICANTS - GENERAL	6.40.000		0	
		Motor Vehicle fuel Cost	648,000			Non COVID Response
	02101	Plant / Generator Fuel Cost	648,000		324,000	Non COVID Response
220209	00404	FINANCIAL CHARGES - GENERAL	205 400		102.200	
22020901	02101	Bank Charges (Other Than Interest)	206,400		103,200	Non COVID Response
	02101	insurance premium	0		0	
220210	00404	MISCELLANEOUS EXPENSES GENERAL	264.000		0	
		Refreshment & Meals	364,800			Non COVID Response
		Honorarium & Sitting Allowance	2,880,000			Non COVID Response
		Publicity & Advertisements	100,000			Non COVID Response
		Medical Expenses- Local	648,000		324,000	Non COVID Response
		Postages & Courier Services	1 600 000		000.000	
		Welfare Packages	1,600,000		800,000	Non COVID Response
		subscription to professional bodies	205 400		102.200	N 60) (TD D
		Sporting Activities	206,400			Non COVID Response
		Direct Teaching & Laboratory Cost	469,858		234,929	Non COVID Response
	02101	Annual Budget Expenses & Administration	0		0	
220401	02101	LOCAL GRANTS AND CONTRIBUTIONS			0	
22040109	02101	Grants to Communities/NGOs	20,002,250		14.046.430	
		OVERHEAD COST TOTAL	29,892,258		= 1/5 10/==5	-
		RECURRENT EXPENDITURE TOTAL	425,498,882	160,880,343	295,848,597	

BSADP MDA: ADMIN CODE 021500300100 Actual Approved Fund **Approved** Economic **COVID-Responsive Details of Expenditure** Expenditure Revised Estimates 2020 Code Code Jan - May 2020 **Estimates 2020** or Not 2 # # # 21 PERSONNEL COST 2101 SALARIES AND WAGES 210101 SALARIES AND WAGES 21010101 | 02101 | BASIC SALARY 316,367,946 129,588,054 316,063,149 Non COVID Response Meal Subsidy 3,292,899 Non COVID Response 3,547,042 1,167,108 Rent Subsidy 59,474,869 21,440,334 57,672,124 Non COVID Response 17,644,353 Non COVID Response Trans. Allow. 18,299,414 6,432,101 2,858,711 7,868,060 Non COVID Response Utility Allow. 8,167,907 Furniture Allow. 10,824,300 3,675,461 10,362,311 Non COVID Response Hardship Allow. 6,858,898 1,117,392 6,261,566 Non COVID Response Call Duty Allow. 3,528,416 3,113,685 Non COVID Response 467,373 949,024 329,523 886,221 Non COVID Response Domestic Allow. 93,455 Non COVID Response Entertainment Allow. 90,433 44,440 Farm Consultation Allow. 19,963,601 8,036,369 19,949,430 Non COVID Response Field Visit Allow. 8,592,747 1,930,444 7,607,274 Non COVID Response 4,885,669 Non COVID Response Inducement staff Allow. 4,927,844 1,571,042 920,748 Non COVID Response Journal/ Research 855,698 453,645 5,167,107 Non COVID Response Motorcycle Allow. 6,776,809 134,500 Rural Postina 3,407,693 6,607,291 Non COVID Response 6,047,628 138,095 Non COVID Response Secretariat Allow. 179,727 5,500 4,675,346 Non COVID Response Shift Duty Allow. 5,381,127 1,056,662 Teaching Allow. 9,668,283 1,730,754 8,325,358 Non COVID Response Workshop Allow. 932,269 340,890 908,291 Non COVID Response Leave Transport Grant **PERSONNEL COST TOTAL** 491,433,982 185,787,997 482,442,431 2202 **OVERHEAD COST** 220201 TRAVEL& TRANSPORT - GENERAL 22020102 02101 local travel & transport: others 2,000,000 1,000,000 Non COVID Response 220202 **UTILITIES - GENERAL** 22020201 02101 electricity charges 500,000 250,000 Non COVID Response 22020202 02101 telephone charges 0 22020205 | 02101 | water rates 0 22020208 02101 software charges/ license renewal 0

BSADP MDA: **ADMIN CODE** 021500300100 Actual Approved Fund **Approved** Economic **COVID-Responsive Details of Expenditure** Expenditure Revised **Estimates 2020** Code Code Jan - May 2020 **Estimates 2020** or Not 2 Ħ Ħ Ħ 220203 MATERIALS & SUPPLIES - GENERAL 22020301 02101 Office Stationeries/Computer Consumables 2,000,000 1,000,000 Non COVID Response 22020305 02101 printing of non security documents 3,000,000 1,500,000 Non COVID Response 22020308 | 02101 | field & camping materials supplies 22020309 02101 uniforms & other clothing 0 220204 MAINTENANCE SERVICES - GENERAL 22020401 02101 Maintenance of Motor Vehicle/Transport Equipment 2,000,000 1,000,000 Non COVID Response 22020402 02101 Maintenance of Office/Government Quarters Furniture 22020405 02101 maintenance of plants/generators 250,000 Non COVID Response 500,000 22020406 02101 other maintenance services 22020411 02101 maintenance of communication equipments 0 22020413 02101 minor road maintenance 220205 TRAINING - GENERAL 22020501 | 02101 | Local Training 3,000,000 150,000 1,650,000 Non COVID Response 220206 OTHER SERVICES - GENERAL 22020601 02101 security services 1,000,000 500,000 Non COVID Response CONSÚLTING & PROFESSIONAL SERVICES -220207 22020701 02101 financial consulting 22020702 02101 information technology consulting 22020703 | 02101 | legal services 22020707 02101 agricultural consulting 22020708 02101 medical consulting 220208 FUEL & LUBRICANTS - GENERAL 22020801 02101 motor vehicle fuel cost 2,000,000 1,000,000 Non COVID Response 22020803 02101 plant / generator fuel cost 1,000,000 500,000 Non COVID Response 220209 FINANCIAL CHARGES - GENERAL 22020901 02101 bank charges (other than interest) 500,000 250,000 Non COVID Response 220210 MISCELLANEOUS EXPENSES GENERAL 22021001 | 02101 | refreshment & meals 22021002 02101 honorarium & sitting allowance 22021003 02101 publicity & advertisements 3,000,000 2,400,000 5,000,000 Non COVID Response 22021006 02101 postages & courier services 22021007 02101 Welfare Packages 22021021 02101 Special days/celebrations **OVERHEAD COST TOTAL** 20,500,000 2,550,000 13,900,000 511,933,982 RECURRENT EXPENDITURE TOTAL 188,337,997 496,342,431

MDA: **BASAC** ADMIN CODE 021500300100 Actual Approved **Economic** Fund **Approved COVID-Responsive Details of Expenditure Expenditure** Revised Code Code Estimates 2020 Jan - May 2020 or Not Estimates 2020 2 ¥ Ħ Ħ PERSONNEL COST 2101 SALARIES AND WAGES 210101 SALARIES AND WAGES 21010101 02101 BASIC SALARY 26,477,164 27,046,464 Non COVID Response 11,827,780 02101 Meal Subsidy 755,115 163,575 665,391 Non COVID Response 02101 Rent Subsidy 12,032,265 10,949,323 Non COVID Response 3,183,750 955,125 3,088,166 Non COVID Response 02101 Trans. Allow. 3,347,505 1,158,119 Non COVID Response 02101 Utility Allow. 1,201,914 424,500 02101 Furniture Allow. 1,332,241 466,376 1,278,834 Non COVID Response 02101 Hardship Allow. 9,021,500 32,939 6,799,064 Non COVID Response 02101 Leave Transport Grant 02101 Yearly Increament/Promotion 54,167,704 17,054,044 50,985,361 **PERSONNEL COST TOTAL** 2202 **OVERHEAD COST** 220201 TRAVEL& TRANSPORT - GENERAL 22020102 | 02101 | Local Travel & Transport - Others 2,000,000 1,043,500 Non COVID Response 477,500 220202 **UTILITIES - GENERAL** 22020201 02101 Electricity Charges 0 22020205 02101 water rates 0 220203 MATERIALS & SUPPLIES - GENERAL 22020301 02101 Office Stationeries/Computer Consumables 500,000 Non COVID Response 300,000 149,000 22020305 02101 Printing of Non Security Documents 500,000 250,000 Non COVID Response 16,000 220204 MAINTENANCE SERVICES - GENERAL 22020401 02101 Maintenance of Motor Vehicle/Transport Equipment 1,500,000 41,930 750,000 Non COVID Response

1,000,000

1,500,000

8,000

62,470

500,000 Non COVID Response

812,470 Non COVID Response

22020404 02101 Maintenance of Office / IT Equipments

22020406 02101 Other Maintenance Services

BASAC MDA: ADMIN CODE 021500300100 Actual Approved Economic Fund **Approved COVID-Responsive Details of Expenditure** Expenditure Revised Estimates 2020 Code Code Jan - May 2020 Estimates 2020 or Not 2 Ħ Ħ Ħ 220205 TRAINING - GENERAL 22020501 02101 Local Training 1,000,000 500,000 Non COVID Response consulting & professional services - general 220207 22020701 02101 | financial consulting 0 22020709 02101 AUDITING OF ACCOUNTS 220208 FUEL & LUBRICANTS - GENERAL 22020801 02101 Motor Vehicle fuel Cost 500,000 41,930 280,930 Non COVID Response 22020803 | 02101 | Plant / Generator Fuel Cost 600,000 8,000 302,000 Non COVID Response 220209 FINANCIAL CHARGES - GENERAL 250,000 Non COVID Response 22020901 | 02101 | Bank Charges (Other Than Interest) 500,000 220210 MISCELLANEOUS EXPENSES GENERAL 22021001 02101 Refreshment & Meals 22021002 02101 Honorarium & Sitting Allowance 22021003 02101 Publicity & Advertisements 22021007 | 02101 | welfare packages 1,181,500 14,100 596,850 Non COVID Response **OVERHEAD COST TOTAL** 10,581,500 818,930 5,785,750 64,749,204 56,771,111 RECURRENT EXPENDITURE TOTAL 17,872,974

MDA: GALAMBI RANCHING COMPANY ADMIN CODE 021500400100

MDA:		GALAMBI RANCHING COMPANY		ADMIN CODE	021500400100	T
Economic Code	Fund Code	Details of Expenditure	Approved Estimates 2020	Actual Expenditure Jan - May 2020	Approved Revised Estimates 2020	COVID-Responsive or Not
2			Ħ	N	N	
21		PERSONNEL COST				
2101		SALARIES AND WAGES				
210101		SALARIES AND WAGES				
21010101	02101	Basic Salary	45,785,694	15,379,860	43,612,989	Non COVID Response
		Call Duty Allowance	1,235,630	416,555	1,176,655	Non COVID Response
		Contract Addition Allowance	25,000		18,750	Non COVID Response
		Exams Supervision Allowance	140,988	75,054	-	Non COVID Response
		Utility allowances	15,000	5,100	-	Non COVID Response
		Hazard Allowance	2,300,000	894,167		Non COVID Response
		Meal Subsidy	30,000	8,500		Non COVID Response
		Rent Subsidy	425,567	225,161		Non COVID Response
		Rural Posting Allowance	4,700,000	0	· · ·	Non COVID Response
		Shift Duty Allowance	526,362	187,407	-	Non COVID Response
		Transport Allowance	73,500	18,700	•	Non COVID Response
		Uniform Allowance	30,000	6,660	26,496	Non COVID Response
	02101	Yearly increment/ promotion	0		0	
		PERSONNEL COST TOTAL	55,287,741	17,217,163	51,860,572	
2202		OVERHEAD COST				
220201		TRAVEL& TRANSPORT - GENERAL				
22020101	02101	Local Travel & Transport - Training	0		0	
22020102	02101	Local Travel & Transport - Others	200,000		100,000	Non COVID Response
220202		UTILITIES - GENERAL			0	
22020202	02101	Telephone Charges	0		0	
22020205	02101	Water Rates	0		0	
220203		MATERIALS & SUPPLIES - GENERAL			0	
22020301	02101	Office Stationeries/Computer Consumables	200,000	7,000	107,000	Non COVID Response
22020306	02101	printing of security documents	0		0	
22020307	02101	Drugs/Laboratory Medical Supplies	0		0	

MDA: **GALAMBI RANCHING COMPANY** ADMIN CODE 021500400100 Actual **Approved** Economic Fund **Approved** Expenditure Revised **COVID-Responsive Details of Expenditure** Code Code Estimates 2020 Jan - May 2020 Estimates 2020 or Not Ħ 2 Ħ Ħ 22020309 02101 Uniforms & Other Clothing 0 220204 **MAINTENANCE SERVICES - GENERAL** 22020401 02101 Maintenance of Motor Vehicle/Transport Equipment 250,000 125,000 Non COVID Response 22020402 02101 Maintenance of Office/Government Quarters Furniture 250,000 125,000 Non COVID Response 22020403 02101 Maintenance of Office Building / Residential Otrs 0 22020404 02101 Maintenance of Office / IT Equipments 22020405 02101 maintenance of plants/generators 0 22020406 02101 Other Maintenance Services 220205 TRAINING - GENERAL 22020501 | 02101 | Local Training 500,000 250,000 Non COVID Response 220207 CONSULTING & PROFESSIONAL SERVICES - GEN. 22020703 02101 LEGAL SERVICES 22020709 02101 AUDITING OF ACCOUNTS 220208 FUEL & LUBRICANTS - GENERAL 22020801 02101 MOTOR VEHICLE FUEL COST 850,000 83,000 463,000 Non COVID Response 22020802 02101 OTHER TRANSPORT EQUIPMENT FUEL COST 22020803 02101 PLANT / GENERATOR FUEL COST 175,000 Non COVID Response 350,000 220209 FINANCIAL CHARGES - GENERAL 22020901 | 02101 | Bank Charges (Other Than Interest) 100,000 256 50,208 Non COVID Response 220210 MISCELLANEOUS EXPENSES GENERAL 22021001 02101 REFRESHMENT & MEALS 22021002 02101 HONORARIUM & SITTING ALLOWANCE 22021003 02101 PUBLICITY & ADVERTISEMENTS 22021004 02101 MEDICAL EXPENSES-LOCAL 22021007 | 02101 | WELFARE PACKAGES 2,700,000 1,395,208 **OVERHEAD COST TOTAL** 90,256 RECURRENT EXPENDITURE TOTAL 57,987,741 17,307,419 53,255,779

MDA: MINISTRY OF FINANCE ADMIN CODE 022000100100 Actual Approved Economic Fund Approved **COVID-Responsive Details of Expenditure** Expenditure Revised Code Code Estimates 2020 Jan - May 2020 Estimates 2020 or Not 2 Ħ Ħ # 21 PERSONNEL COST 2101 SALARIES AND WAGES 210101 SALARIES AND WAGES 21010101 | 02101 | Basic Salary 152,570,031 Non COVID Response 166,047,927 46,023,728 02101 Transport Allowance 11,700,969 Non COVID Response 12,745,228 4,039,264 02101 Rent Allowance 42,464,997 13,566,952 40,046,022 Non COVID Response 02101 Utility Allowance 6,808,448 1,795,229 6,191,691 Non COVID Response 2,384,375 537,937 2,112,875 Non COVID Response 02101 Meal Subsidy 02101 Furniture Allowance 8,370,056 8,106,272 Non COVID Response 3,023,831 02101 Capacity Building Allowance 320,000 100,000 300,000 Non COVID Response 280,480 27,026 226,575 Non COVID Response 02101 CSC Allowance 02101 Hardship Allowance 1,890,062 125,150 1,492,637 Non COVID Response 02101 Harzard Allowance 605,424 590,644 770,955 Non COVID Response 02101 Legislative Allowance 396,732 176,219 403,280 Non COVID Response 02101 Outfit Allowaance 233,192 209,204 187,917 Non COVID Response 02101 Shift Duty Allowance 15,745,302 10,399 11,819,376 Non COVID Response 02101 Leave Transport Grant **PERSONNEL COST TOTAL** 239,421,511 69,113,966 221,254,434 2202 **OVERHEAD COST** 220201 TRAVEL& TRANSPORT - GENERAL 22020102 02101 Local Travel & Transport - Others 10,779,250 Non COVID Response 20,000,000 779,250 220202 **UTILITIES - GENERAL** 02101 Electricity Charges 224,905,900 Non COVID Response 22020201 360,000,000 118,636,400 22020202 02101 Telephone Charges 220203 MATERIALS & SUPPLIES - GENERAL 22020301 02101 Office Stationeries/Computer Consumables 40,000,000 15,162,000 Non COVID Response 270,000 22020305 02101 Printing of Non Security Documents 5,000,000 2,500,000 Non COVID Response 22020306 02101 Printing of Security Documents 55,000,000 Non COVID Response 50,500,000 50,271,946 22020309 02101 Uniforms & Other Clothing 5,000,000 Non COVID Response

MDA: **MINISTRY OF FINANCE** ADMIN CODE 022000100100 Actual **Approved Economic** Fund **Approved COVID-Responsive Details of Expenditure Expenditure** Revised Code Code Estimates 2020 Jan - May 2020 Estimates 2020 or Not # Ħ 2 220204 **MAINTENANCE SERVICES - GENERAL** 5,000,000 22020401 02101 Maintenance of Motor Vehicle/Transport Equipment 323,200 2,632,000 Non COVID Response 22020402 02101 Maintenance of Office/Government Quarters Furniture 1,250,000 Non COVID Response 2,500,000 22020403 02101 maintenance of office building / residential qtrs 2,747,067 Non COVID Response 5,000,000 1,180,267 22020404 02101 Maintenance of Office / IT Equipments 1,561,000 Non COVID Response 22020405 02101 Maintenance of Plants/Generators 3,000,000 61,000 22020406 02101 Other Maintenance Services 5,000,000 1,812,500 3,537,500 Non COVID Response 220205 TRAINING - GENERAL 22020501 | 02101 | Local Training 7,500,000 Non COVID Response 15,000,000 220206 OTHER SERVICES - GENERAL 212,131,389 Non COVID Response 22020603 02101 Residential Rent 300,000,000 91,336,944 22020605 02101 Cleaning & Fumigation Services 2,000,000 Non COVID Response 4,000,000 40,000 CONSULTING & PROFES. SERVICES - GEN. 220207 200,000,000 Non COVID Response 22020701 02101 Financial Consulting 148,000,000 147,705,852 220208 FUEL & LUBRICANTS - GENERAL 4,405,000 Non COVID Response 22020801 02101 Motor Vehicle fuel Cost 8,000,000 778,445 5,000,000 Non COVID Response 22020803 | 02101 | Plant / Generator Fuel Cost 10,000,000 1,053,500 220209 FINANCIAL CHARGES - GENERAL 22020901 02101 Bank Charges (Other Than Interest) 9,959,253 Non COVID Response 7,500,000 7,459,253 22020902 02101 Insurance Premium 10,000,000 5,000,000 Non COVID Response 22020903 148,220,633 150,000,000 Non COVID Response Forex Loss 149,000,000 220210 MISCELLANEOUS EXPENSES GENERAL 6,798,500 Non COVID Response 22021002 02101 Honorarium & Sitting Allowance 5,000,000 4,298,500 22021003 02101 Publicity & Advertisements 3,000,000 48,000 1,548,000 Non COVID Response 22021006 02101 Postages & Courier Services 22021007 02101 Welfare Packages 7,000,000 10,000,000 Non COVID Response 6,934,500 2,000,000 Non COVID Response 22021022 02101 Refund General 2,000,000 1,727,500 220401 LOCAL GRANTS AND CONTRIBUTIONS 22040109 02101 Grants to Communities/NGOs **OVERHEAD COST TOTAL** 1,164,500,000 582,937,690 941,416,858 1,403,921,511 652,051,656 1,162,671,292 RECURRENT EXPENDITURE TOTAL

MDA:	MINIS	TRY OF FINANCE	ADMIN CODE 022000100100			
Economic Code	Fund Code	Details of Expenditure	Approved Estimates 2020	Actual Expenditure Jan - May 2020	Approved Revised Estimates 2020	COVID-Responsive or Not
2			Ħ	N	*	
2206		PUBLIC DEBT CHARGES				
220601		FOREIGN INTEREST / DISCOUNT				
22060102		foreign interest /discount - Long term borrowings (debt service)				
	02101	Bauchi Third National Urban Water Sector Reform	181,300,000	181,015,225	200 000 000	Non COVID Response
		Bauchi State Health Project ADF (6.08%) CHF	1,855,112			Non COVID Response
	02101	Bauchi State Health ADF (6.08%) DEM (EUR)	4,220,407	-	2,813,604	Non COVID Response
	02101	Bauchi State Health Project ADF (6.08%) ESP (EUR)	306,582	-	204,388	Non COVID Response
	02101	Bauchi State Health Project ADF(6.08%) JPK	314,575	-	209,717	Non COVID Response
	02101	Bauchi State Health Project ADF (6.08%) USD	20,117,018	8,846,810.70	22,258,156	Non COVID Response
	02101	Bauchi Health System Dev. IV - ADF	28,832,466	2,705,131.90	21,926,776	Non COVID Response
	02101	Bauchi Health System Dev. IV - ADF	43,671,892	14,267,062.84	43,381,658	Non COVID Response
	02101	Bauchi State-Community Based Urban Dev Project -ID	205,937,044	45,897,416.52	95,000,000	Non COVID Response
	02101	Bauchi State-Local Empowerment & Enviroment-IDA	117,655,302	8,376,478.44	30,000,000	Non COVID Response
	02101	Bauchi State- Health Systems Development -IDA	67,495,857	2,524,008.31	18,000,000	Non COVID Response
	02101	Bauchi State -National Fadama II-IDA	95,981,297	16,828,363.40	60,000,000	Non COVID Response
	02101	Bauchi State-HIV/AIDS Programme-IDA	28,123,611	5,308,811.96	24,057,886	Non COVID Response
	02101	Bauchi State- State Governance and Capacity Building	17,328,093	13,046,436.44	24,598,498	Non COVID Response

MDA: MINISTRY OF FINANCE ADMIN CODE 022000100100 Actual Approved Economic Fund **Approved Details of Expenditure** Expenditure Revised **COVID-Responsive** Code Code Estimates 2020 Jan - May 2020 **Estimates 2020** or Not 2 Ħ Ħ Ħ Bauchi State Malaria control 02101 Booster Project - IDA 32,308,907 19,924,736.94 41,464,008 Non COVID Response 02101 Bauchi State Community and Social Development 14,850,703 10,671,941.08 20,572,410 Non COVID Response Bauchi State Health System 02101 Dev. Proj. (Addtn Financing) 14,182,163 Non COVID Response 10,291,293 7,321,301.45 16,065,330 Non COVID Response 02101 Bauchi State Third National 11,853,361 8,163,089,48 Fadama Develoment Projec Bauchi State - Malaria Control Booster Proj (Addtn Fin.) 15,305,102 Non COVID Response 02101 10,271,266 8,457,591.34 Bauchi State - 2 nd (Second) HIV/AIDS PROGRAMME 02101 10,436,270 3,286,438.31 10,243,952 Non COVID Response Bauchi State - Youth Empowerment & Social Support 02101 37,132,866 14,797,122.99 39,552,367 Non COVID Response Bauchi State- State Education Programme Investment 02101 26,220,484.01 132,637,298 80,000,000 Non COVID Response FOREIGN LOANS REPAYMENT TOTAL 891,621,219 216,643,226 581,072,757 220602 DOMESTIC INTEREST / DISCOUNT domestic interest /discount - short term 22060202 borrowings (debt service) 02101 Commercial and other Bank Loans 7,379,490,277 2,378,488,707 4,566,148,892 Non COVID Response 02101 State Development Bond 3,443,049,107 860,762,277 2,155,378,348 Non COVID Response **DOMESTIC LOANS REPAYMENT TOTAL** 10,822,539,384 3,239,250,984 6,721,527,240 11,714,160,603 3,455,894,210 7.302.599.997 **TOTAL LOANS REPAYMENT**

MDA: **OFFICE OF THE ACCOUNTANT GENERAL** ADMIN CODE 022000700100 Actual Approved Economic Fund **Approved COVID-Responsive Details of Expenditure** Expenditure Revised Code Code **Estimates 2020** or Not Jan - May 2020 Estimates 2020 2 M 21 PERSONNEL COST SALARIES AND WAGES 2101 210101 SALARIES AND WAGES 21010101 | 02101 | Basic Salary 287,418,854 Non COVID Response 276,640,085 126,269,824 02101 Meal Subsidy 35,500,612 27,330,766 Non COVID Response 1,164,512 02101 Rent Subsidy 25,956,590 75,233,890 Non COVID Response 82,992,026 24,897,608 24,703,592 Non COVID Response 02101 Trans. Allow. 9,964,621 02101 Utility Allow. 11,065,603 4,428,721 10,979,375 Non COVID Response 02101 Furniture Allow. 19,364,806 7,460,788 19,040,278 Non COVID Response 02101 Hardship Allow 82,992,026 33,133,632 82,316,024 Non COVID Response 02101 Indus Allow 138,320,043 55,222,722 137,193,375 Non COVID Response 02101 Hazard Allow 110,067,540 Non COVID Response 110,656,034 44,642,718 281,600 Non COVID Response 02101 Ent. Allow. 150,370 254,760 02101 Domes Staff Allow. 2,093,440 1,085,487 2,229,126 Non COVID Response 02101 Leave Transport Grant 02101 | Yearly Increment/Promotions 784,777,042 776,794,419 **PERSONNEL COST TOTAL** 309,479,985 2202 **OVERHEAD COST** TRAVEL& TRANSPORT - GENERAL 220201 29,399,115 Non COVID Response 22020101 | 02101 | local travel & transport: training 50,487,500 7,948,935 45,226,900 Non COVID Response 22020102 | 02101 | Local Travel & Transport - Others 50,000,000 25,629,900 220202 **Utilities - general** 22020201 02101 Electricity Chaeges 22020202 | 02101 | Telephone Charges 200,000 100,000 Non COVID Response 22020203 02101 internet access charges 22020204 02101 satellite broadcasting access charges 50,000 48,000 100,000 22020208 02101 software charges/ license renewal 25,000,000 6,518,875 15,034,875 Non COVID Response 220203 **MATERIALS & SUPPLIES - GENERAL** 22020301 02101 Office Stationeries/Computer Consumables 43,557,383 85,000,000 Non COVID Response 43,600,000 22020302 02101 Books 22020303 02101 newspapers 22020304 02101 Magazines & Periodicals 22020305 02101 Printing of Non Security Documents 255,000,000 254,804,247 355,000,000 Non COVID Response

MDA:OFFICE OF THE ACCOUNTANT GENERALADMIN CODE022000700100

Economic Code	Fund Code	Details of Expenditure	Approved Estimates 2020	Actual Expenditure Jan - May 2020	Approved Revised Estimates 2020	COVID-Responsive or Not
2			N	Ħ	N	
22020306	02101	Printing of Security Documents	7,000,000	6,895,050.00	20,000,000	Non COVID Response
22020309	02101	Uniform and other clothing	0	-	0	
22020310	02101	TEACHING AIDS / INSTRUCTION MATERIALS	0	-	0	
	02101	ANNUAL FINANCIAL STATEMENTS	40,000,000	29,111,900.00	45,000,000	Non COVID Response
220204		MAINTENANCE SERVICES - GENERAL				
22020401	02101	Maintenance of Motor Vehicle/Transport Equipment	6,480,000	2,526,000.00	5,000,000	Non COVID Response
		Maintenance of Office/Government Quarters Furniture	2,311,000	2,064,022.50	10,000,000	Non COVID Response
		Maintenance of office building / residential qtrs	5,650,000	5,619,743.00	13,082,600	Non COVID Response
		Maintenance of Office / IT Equipments	8,926,000	•		Non COVID Response
22020405	02101	Maintenance of Plants/Generators	7,000,000	760,380.00	4,260,380	Non COVID Response
	02101	Other Maintenance Services	32,500,000	32,399,773.70	70,000,000	Non COVID Response
220205		TRAINING - GENERAL				
	02101	Local Training	50,000,000	15,572,230.00	29,569,730	Non COVID Response
220206		Other services - general				
		security services	3,780,000			Non COVID Response
22020605 220207	02101	cleaning & fumigation services Consulting & Professional Services - General	2,000,000	720,000.00	7,000,000	Non COVID Response
22020701	02101	Financial Consulting	0		0	
22020702 220208	02101	INFORMATION TECHNOLOGY CONSULTING FUEL & LUBRICANTS - GENERAL	0		0	
22020801	02101	Motor Vehicle fuel Cost	3,000,000	167,500.00	1,611,000	Non COVID Response
		Plant / Generator Fuel Cost	10,000,000	•		Non COVID Response
220210		Miscellaneous expenses general	, ,	, ,	0	
22021001	02101	refreshment & meals	10,000,000	5,629,650.00	15,000,000	Non COVID Response
		honorarium & sitting allowance	10,000,000	9,894,400.00	30,000,000	Non COVID Response
		Publicity & Advertisements	2,000,000	-	2,000,000	Non COVID Response
		postages & courier services	0	-	0	
		welfare packages	11,500,000	10,942,750.00		Non COVID Response
		subscription to professional bodies	2,000,000	0	1,000,000	Non COVID Response
22021014	02101	ANNUAL BUDGET EXPENSES & ADMINISTRATION	0	0	0	
		OVERHEAD COST TOTAL	638,484,500			
		RECURRENT EXPENDITURE TOTAL	1,423,261,542	775,857,224	1,627,642,019	

MDA:		BOARD OF INTERNAL REVENUE		ADMIN CODE	022000800100	
Economic Code	Fund Code	Details of Expenditure	Approved Estimates 2020	Actual Expenditure Jan - May 2020	Approved Revised Estimates 2020	COVID-Responsive or Not
2			N	N N	N	
21		PERSONNEL COST				
2101		SALARIES AND WAGES				
210101		SALARIES AND WAGES				
21010101		Basic Salary	119,450,387			Non COVID Response
		Hazard Allowance	59,659,194			Non COVID Response
		Outfit Allowance	49,205,752			Non COVID Response
		Entertainment Allowance	1,279,440	329,732.50	1,158,916	Non COVID Response
		Inducement Allowance	38,315,042	16,825,566.19	38,878,919	Non COVID Response
		Meal Subsidy	1,793,364		1,777,894	Non COVID Response
	02101	Rent Subsidy	49,459,251	19,385,200.97	48,779,614	Non COVID Response
		Transport Allowance	10,373,542	3,662,063.75	9,986,200	Non COVID Response
	02101	Utility Allowance	3,418,196	1,110,255.15	3,232,072	Non COVID Response
	02101	Shift Duty Allowance	164,947	94,644.30	218,355	Non COVID Response
	02101	Domestic Staff Allowance	1,606,758	389,959.40	1,439,044	Non COVID Response
	02101	Vehicle Maintainance Allowance	815,903	389,959.40	845,903	Non COVID Response
	02101	Furniture Allowance	11,945,039	363,962.10	9,177,156	Non COVID Response
	02101	Secretarial Allowance	2,585,124	7,500.00	1,943,343	Non COVID Response
		PERSONNEL COST TOTAL	350,071,938	135,872,283	344,957,461	
210202		SOCIAL CONTRIBUTIONS				
21020202	02101	Contributory Pension	5,000,000		20,000,000	Non COVID Response
		SOCIAL CONTRIBUTIONS TOTAL	5,000,000	0	20,000,000	
2202		OVERHEAD COST				
220201		TRAVEL& TRANSPORT - GENERAL				
	02101	Local Travel & Transport - Others	30,000,000	7,007,302	25,517,942	Non COVID Response
220202		UTILITIES - GENERAL			0	
22020202	02101	Telephone Charges	0		0	
22020203	02101	Internet Access Charges	3,000,000	3,057,549	7,013,949	Non COVID Response
		Water Rates			0	
220203		MATERIALS & SUPPLIES - GENERAL			0	
22020301	02101	Office Stationeries/Computer Consumables	10,000,000	7,172,900	14,526,400	Non COVID Response
		Printing of Non Security Documents	8,000,000	8,567,500	28,967,500	Non COVID Response
		Printing of Security Documents	20,000,000	12,561,500	61,784,000	Non COVID Response
22020309	02101	Uniforms & Other Clothing	0		3,000,000	Non COVID Response

MDA: **BOARD OF INTERNAL REVENUE** ADMIN CODE 022000800100 Actual **Approved Approved** Economic Fund **COVID-Responsive** Expenditure Revised **Details of Expenditure** Estimates 2020 Code Code Jan - May 2020 or Not Estimates 2020 Ħ # 2 Ħ 220204 **MAINTENANCE SERVICES - GENERAL** 22020401 02101 Maintenance of Motor Vehicle/Transport Equipment 8,000,000 315,000 7,295,000 Non COVID Response 22020402 02101 Maintenance of Office/Government Quarters Furniture 6,000,000 5,583,200 Non COVID Response 648,400 22020404 02101 Maintenance of Office / IT Equipments 5,802,000 Non COVID Response 7,000,000 317,500 197,900 3,106,200 Non COVID Response 22020405 02101 Maintenance of Plants/Generators 4,000,000 220205 TRAINING - GENERAL 22020501 02101 Local Training 30,078,000 Non COVID Response 25,000,000 22,448,000 22020502 02101 International Training 220206 **Other Service General** 02101 | Security Service 22020601 0 220207 CONSULTING & PROFESSIONAL SERVICES - GEN 22020701 02101 Financial Consulting 201,000,000 Non COVID Response 82,000,000 81,855,877 22020702 02101 Information Technology Consulting 15,000,000 Non COVID Response 22020703 | 02101 | Legal Services 4,000,000 2,000,000 Non COVID Response 220208 FUEL & LUBRICANTS - GENERAL 22020801 02101 Motor Vehicle fuel Cost 10,000,000 7,724,253 19,949,253 Non COVID Response 5,000,000 2,907,000 6,087,000 Non COVID Response 22020803 | 02101 | Plant / Generator Fuel Cost 220209 FINANCIAL CHARGES - GENERAL 22020901 02101 Bank Charges (Other than Interest) 500,000 250,000 Non COVID Response 22020902 02101 Insurance Premium 1,000,000 Non COVID Response MISCELLANEOUS EXPENSES GENERAL 220210 22021001 | 02101 | Refreshment & Meals 4,000,000 4,954,750 12,989,750 Non COVID Response 22021002 02101 Honorarium & Sitting Allowance 12,358,000 Non COVID Response 15,000,000 5,412,500 22021003 02101 Publicity & Advertisements 5,000,000 64,352,828 Non COVID Response 2,397,028 22021006 02101 Postages & Courier Services 200,000 100,000 Non COVID Response 22021007 02101 Welfare Packages 30,000,000 38,462,141 Non COVID Response 18,391,302 LOCAL GRANTS AND CONTRIBUTIONS 220401 15,000,000 Non COVID Response 22040109 02101 Grants to Communities/NGOs 22040105 02101 Grants to Government Owned Companies - Current **OVERHEAD COST TOTAL** 276,700,000 185,936,261 581,223,163 RECURRENT EXPENDITURE TOTAL 631,771,938 321,808,544 946,180,624

MDA: **DEBT MANAGEMENT AGENCY** ADMIN CODE 022000200100 Actual **Approved Economic** Fund **Approved** Expenditure Revised **COVID-Responsive Details of Expenditure** Code Code Estimates 2020 Jan - May 2020 Estimates 2020 or Not Ħ 2 Ħ Ħ 21 PERSONNEL COST 2101 SALARIES AND WAGES 210101 SALARIES AND WAGES 21010101 | 02101 | Basic Salary 13,779,749 7,004,317 14,176,015 Non COVID Response 02101 179,377 Non COVID Response Meal Subsidy 179,383 74,732 5,439,970 5,401,975 Non COVID Response 02101 Rent Subsidy 2,203,329 02101 888,705 Non COVID Response Transport Allowance 888,732 370,260 Utility Allowance 218,402 02101 91,001 218,402 Non COVID Response 4,822,912 1,976,884 02101 Inducement Allowance 4,803,314 Non COVID Response 6,794,349 Non COVID Response 02101 Hazard Allowance 6,799,836 2,824,120 02101 Outfit Allowance 903,718 5,037,643 Non COVID Response 5,511,900 02101 11,220 11,220 Non COVID Response **Entertainment Allowance** 4,675 5,500 Non COVID Response 02101 Secretariat Allowance 6,000 2,000 **PERSONNEL COST TOTAL** 37,658,104 15,455,036 37,516,500 2202 **OVERHEAD COST** 220201 TRAVEL & TRANSPORT- GENERAL 22020102 02101 Local Travel & Transport - Others 3,000,000 1,347,350 4,347,350 Non COVID Response 220202 **UTILITIES - GENERAL** 22020202 02101 Telephone Charges 0 0 22020203 | 02101 | Internet Access Charges 220203 MATERIALS & SUPPLIES - GENERAL 22020301 02101 Office Stationary/Computer Consumables 2,000,000 2,036,000 Non COVID Response 50,000 22020302 02101 Books 0 22020303 | 02101 | Newspapers 0 22020304 02101 Magazine & Periodicals 22020305 02101 Printing of Non Security Documents 200,000 200,000 Non COVID Response

MDA: DEBT MANAGEMENT AGENCY ADMIN CODE 022000200100

MDA		DEDI MANAGEMENI AGENCI	I	ADMIN CODE	022000200100	
Economic Code	Fund Code	Details of Expenditure	Approved Estimates 2020	Actual Expenditure Jan - May 2020	Approved Revised Estimates 2020	COVID-Responsive or Not
2			N	*	N	
		MAINTENANCE SERVICES - GENERAL				
22020401	02101	Maintainance of Motor Vehicle/Transport Equipment	200,000		200,000	Non COVID Response
22020402	02101	Maintainance of Office/Government Quarters Furniture	0		300,000	Non COVID Response
22020404	02101	Maintainance of Office/IT Equipments	0		0	
22020405	02101	Maintainance of Plants/Generators	500,000		500,000	Non COVID Response
220205		TRAINING - GENERAL			0	
22020501	02101	Local Training	5,000,000		5,000,000	Non COVID Response
22020502	02101	International Training			0	
220206		OTHER SERVICES - GENERAL			0	
22020601	02101	Security Services	500,000	135,000	545,000	Non COVID Response
22020605	02101	Cleaning and Fumigation Services	250,000	60,000	290,000	Non COVID Response
220207		CONSULTING & PROFESSIONAL SERVICES - GEN			0	
22020701	02101	Financial Consulting	10,000,000		10,000,000	Non COVID Response
220208		FUEL & LUBRICANTS - GENERAL			0	
22020801	02101	Motor Vehicle fuel Cost	1,000,000		1,000,000	Non COVID Response
	02101	Plant / Generator Fuel Cost	1,000,000		1,000,000	Non COVID Response
220209		FINANCIAL CHARGES - GENERAL			0	
22020901	02101	Bank Charges (Other than Interest)			0	
220210		MISCELLANEOUS EXPENSES GENERAL			0	
22021001	02101	Refreshment & Meals	0		0	
		Honorarium & Sitting Allowance	0		0	
22021003	02101	Publicity & Advertisement	300,000		300,000	Non COVID Response
		Postages & Courier Services	250,000		250,000	Non COVID Response
22021007	02101	Welfare Packages	0		0	
		OVERHEAD COST TOTAL	24,200,000	1,592,350	25,968,350	
		RECURRENT EXPENDITURE TOTAL	61,858,104	17,047,386	63,484,850	

MDA: MINISTRY OF COMMERCE AND INDUSTRY ADMIN CODE 022200100100 Actual **Approved** Economic Fund **Approved COVID-Responsive Details of Expenditure** Expenditure Revised Estimates 2020 Code Code Jan - May 2020 Estimates 2020 or Not ¥ Ħ 2 Ħ 21 PERSONNEL COST 2101 SALARIES AND WAGES 210101 SALARIES AND WAGES 21010101 | 02101 | BASIC SALARY 68,428,107 Non COVID Response 51,082,670 50,902,658 02101 Overtime Allow. 100,000 Non COVID Response 58,500 57,095 19,250 02101 Etertain, Allow, 36,960 39,270 Non COVID Response 755,108 730,952 856,699 Non COVID Response 02101 Meal Subsidy Allow. 02101 Rent Subsidy Allow. 18,408,087 Non COVID Response 15,398,420 15,363,997 02101 Transport Allow. 4,508,568 5,462,900 Non COVID Response 4,660,480 02101 Utility Allow. 2,472,105 Non COVID Response 2,087,524 2,001,585 02101 Domestic Staff Allow. 1,050,420 1,110,803 Non COVID Response 538,313 02101 Furniture Allow. 3,585,518 Non COVID Response 2,916,156 2,860,703 02101 Leave Transport Grant 02101 | Yearly Increment/Promotion **PERSONNEL COST TOTAL** 76,983,121 100,463,488 78,046,238 2202 **OVERHEAD COST** 220201 TRAVEL& TRANSPORT - GENERAL 22020101 02101 Local Travel & Transport - Training 3,000,000 1,500,000 Non COVID Response 5,500,000 Non COVID Response 22020102 | 02101 | Local Travel & Transport - Others 4,200,000 3,345,000 220202 **UTILITIES - GENERAL** 22020203 02101 Internet Access Charges 0 220203 **MATERIALS & SUPPLIES - GENERAL** 22020301 02101 Office Stationeries/Computer Consumables 1,000,000 560,500 Non COVID Response 103,200 22020302 02101 Books 22020303 02101 newspapers 22020304 02101 Magazines & Periodicals 22020305 02101 Printing of Non Security Documents 500,000 250,000 Non COVID Response 220204 **MAINTENANCE SERVICES - GENERAL** 22020401 02101 Maintenance of Motor Vehicle/Transport Equipment 1,500,000 45,000 750,000 Non COVID Response 22020402 02101 Maintenance of Office/Government Quarters Furniture 0 22020404 02101 Maintenance of Office / IT Equipments 0

MDA:	MINIS	TRY OF COMMERCE AND INDUSTRY		ADMIN CODE	022200100100	
Economic Code	Fund Code	Details of Expenditure	Approved Estimates 2020	Actual Expenditure Jan - May 2020	Approved Revised Estimates 2020	COVID-Responsive or Not
2			N	N	N	
22020405	02101	maintenance of plants/generators	30,000		15,000	Non COVID Response
22020406	02101	other maintenance services	1,000,000	158,300	650,000	Non COVID Response
220205		TRAINING - GENERAL			0	
22020501	02101	Local Training	3,500,000		1,750,000	Non COVID Response
22020502	02101	International Training			0	
<i>220207</i>		CONSULTING & PROFESSIONAL SERVICES - GEN			0	
2220701	02101	Finacial Consulting (and related services)	0		50,000,000	
22020706	02101	Surveying Services	0		0	
220208		FUEL & LUBRICANTS - GENERAL			0	
22020801	02101	Motor Vehicle fuel Cost	1,200,000	330,842	607,842	Non COVID Response
22020803	02101	Plant / Generator Fuel Cost	250,000		125,000	Non COVID Response
220209		FINANCIAL CHARGES - GENERAL			0	
22020901	02101	Bank charges (other than interest)	300,000		150,000	Non COVID Response
220210		MISCELLANEOUS EXPENSES GENERAL			0	
22021001	02101	Refreshment & Meals	0		500,000	Non COVID Response
22021002	02101	Honorarium & Sitting Allowance	0		12,500,000	Non COVID Response
22021003	02101	Publicity & Advertisements	500,000	174,000	424,000	Non COVID Response
22021006	02101	postages & courier services	200,000	0	100,000	Non COVID Response
22021007	02101	Welfare Packages	2,000,000	30,000	2,030,000	Non COVID Response
22021021	02101	Special Days/Celebrations	0		0	
220401		LOCAL GRANTS AND CONTRIBUTIONS			0	
22040106	02101	Grants to Government Owned Companies - Capital	25,000,000		5,000,000	Non COVID Response
22040109	02101	Grants to Communities/NGOs	0		0	
		OVERHEAD COST TOTAL	44,180,000	4,186,342	82,412,342	
		RECURRENT EXPENDITURE TOTAL	122,226,238	81,169,463	182,875,830	

MDA: MIN OF COOPERATIVES AND SME DEVELOPMENT ADMIN CODE 022205100100 Actual **Approved** Economic Fund **Approved COVID-Responsive Details of Expenditure** Expenditure Revised Code Code **Estimates 2020** Jan - May 2020 Estimates 2020 or Not Ħ 2 Ħ Ħ 21 PERSONNEL COST 2101 SALARIES AND WAGES 210101 SALARIES AND WAGES 21010101 02101 BASIC SALARY 34,963,096 26,222,322 Non COVID Response 245,143 Non COVID Response 02101 Academic Allowance 326,857 02101 Domestic Staff Allow. 348,907 Non COVID Response 465,209 02101 Entertainment Allowance 18,480 13,860 Non COVID Response 02101 Exams Allowance 258,032 Non COVID Response 344,042 2,120,896 1,590,672 Non COVID Response 02101 Furniture Allow. 02101 | Harzard Allowance 80,000 60,000 Non COVID Response 16,596 Non COVID Response 02101 Inducement Allowance 22,128 02101 Meal Subsidy Allow. 443,745 332,809 Non COVID Response 02101 Rent Subsidy Allow. 12,522,040 9,391,530 Non COVID Response 9,000 Non COVID Response 02101 | Secretarial Allowance 12,000 16,219 Non COVID Response 02101 Shift Duty Allowance 21,625 3,707,292 2,780,469 Non COVID Response 02101 Transport Allow. 1,381,532 02101 Utility Allow. 1,036,149 Non COVID Response **PERSONNEL COST TOTAL** 51,306,493 38,479,870 2202 **OVERHEAD COST** 220201 TRAVEL& TRANSPORT - GENERAL 22020101 | 02101 | Local Travel & Transport - Training 2,000,000 1,000,000 Non COVID Response 22020102 02101 Local Travel & Transport - Others 2,377,500 Non COVID Response 4,000,000 377,500 220202 **UTILITIES - GENERAL** 22020203 02101 Internet Access Charges 0 220203 **MATERIALS & SUPPLIES - GENERAL** 22020301 02101 Office Stationeries/Computer Consumables 1,500,000 750,000 Non COVID Response 22020303 | 02101 | newspapers 0 22020304 02101 Magazines & Periodicals 56,500 100,000 Non COVID Response 100,000 22020305 02101 Printing of Non Security Documents 500,000 250,000 Non COVID Response

MDA: MIN OF COOPERATIVES AND SME DEVELOPMENT ADMIN CODE 022205100100

MDA		MIN OF COOPERATIVES AND SME DEVELOPMENT	1	ADMIN CODE	022203100100	
Economic Code	Fund Code	Details of Expenditure	Approved Estimates 2020	Actual Expenditure Jan - May 2020	Approved Revised Estimates 2020	COVID-Responsive or Not
2			N	Ħ	Ħ	
220204		MAINTENANCE SERVICES - GENERAL				
22020401	02101	Maintenance of Motor Vehicle/Transport Equipment	2,000,000	735,500	1,735,500	Non COVID Response
22020404	02101	Maintenance of Office / IT Equipments	200,000		100,000	Non COVID Response
22020406	02101	Other Maintenance Services	1,000,000		500,000	Non COVID Response
220205		TRAINING - GENERAL			0	
22020501	02101	Local Training	5,000,000		2,500,000	Non COVID Response
22020502	02101	International Training	0		0	
220207		CONSULTING & PROFESSIONAL SERVICES - GEN			0	
2220701	02101	Finacial Consulting (and related services)	5,000,000	150,000	2,650,000	Non COVID Response
220208		FUEL & LUBRICANTS - GENERAL			0	
22020801	02101	Motor Vehicle fuel Cost	1,500,000	482,500	1,232,500	Non COVID Response
22020803	02101	Plant / Generator Fuel Cost	600,000	300,000	600,000	Non COVID Response
220209		FINANCIAL CHARGES - GENERAL			0	
22020901	02101	Bank charges (other than interest)	200,000	5,000	105,000	Non COVID Response
220210		MISCELLANEOUS EXPENSES GENERAL			0	
22021001	02101	Refreshment & Meals	0		0	
		Honorarium & Sitting Allowance	200,000		100,000	Non COVID Response
22021003	02101	Publicity & Advertisements	250,000		125,000	Non COVID Response
22021006	02101	postages & courier services	0		0	
22021007	02101	Welfare Packages	0		0	
22021021		Special Days/Celebrations	1,000,000	1,000,000	1,500,000	Non COVID Response
220401		LOCAL GRANTS AND CONTRIBUTIONS			0	
22040109	02101	Grants to Communities/NGOs	5,000,000		0	
		OVERHEAD COST TOTAL	30,050,000		15,625,500	
		RECURRENT EXPENDITURE TOTAL	81,356,493	3,107,000	54,105,370	

MDA: **MINISTRY OF POWER, SCIENCE & TECHNOLOGY** ADMIN CODE 022800100100 Actual Approved Economic Fund **Approved COVID-Responsive Details of Expenditure** Expenditure Revised Code Code Estimates 2020 Jan - May 2020 Estimates 2020 or Not 2 Ħ Ħ Ħ 21 PERSONNEL COST 2101 SALARIES AND WAGES 210101 SALARIES AND WAGES 21010101 02101 BASIC SALARY 10,873,511 24,530,480 Non COVID Response 23,510,266 1,868,618 Non COVID Response 02101 Transport Allow. 1,702,405 940,595 02101 Rent Subsidy 6,846,664 3,135,315 7,107,711 Non COVID Response 02101 Utility Allow. 960,737 418,042 983,581 Non COVID Response 02101 Meal Subsidy 492,524 183,668 483,559 Non COVID Response 02101 Furniture Allow. 970,736 943,934 Non COVID Response 330,407 02101 Enterta, Allow. 1,854,792 Non COVID Response 2,459,710 12,320 1,731,866 Non COVID Response 02101 TSS ENT DOMESTIC ALLOW 1,951,026 483,481 02101 Leave Transport Grant 02101 Yearly Increment/Promotion 38,894,069 16,377,339 39,504,541 **PERSONNEL COST TOTAL OVERHEAD COST** 2202 220201 TRAVEL& TRANSPORT - GENERAL 22020102 02101 Local Travel & Transport - Others 4,000,000 1,233,250 2,587,000 Non COVID Response 2,000,000 1,000,000 Non COVID Response 22020103 02101 International Travel - Training 220202 **UTILITIES - GENERAL** 22020201 02101 Electricity Charges 22020202 02101 Telephone Charges 22020203 02101 Internet Access Charges 30,000 9,000 12,000 Non COVID Response 22020205 | 02101 | Water Rate 220203 MATERIALS & SUPPLIES - GENERAL 22020301 | 02101 | Office Stationeries/Computer Consumables 1,716,000 Non COVID Response 3,000,000 256,000 22020304 02101 Magazines & Periodicals 22020305 02101 Printing of Non Security Documents 1,000,000 500,000 Non COVID Response 135,000 22020306 02101 Printing of Security Documents 125,000 Non COVID Response 250,000 22020310 02101 Teaching Aid/Instruction Materials 220204 **MAINTENANCE SERVICES - GENERAL** 22020401 02101 Maintenance of Motor Vehicle/Transport Equipment 1,363,750 Non COVID Response 2,500,000 113,750 22020402 02101 Maintenance of Office/Government Quarters Furniture 50,000 10,000 10,000 Non COVID Response

MDA: **MINISTRY OF POWER, SCIENCE & TECHNOLOGY** ADMIN CODE 022800100100

MDA.	HITIATO	TRY OF FOWER, SCIENCE & TECHNOLOGY		ADMIN CODE	022000100100	
Economic Code	Fund Code	Details of Expenditure	Approved Estimates 2020	Actual Expenditure Jan - May 2020	Approved Revised Estimates 2020	COVID-Responsive or Not
2			N	N	N	
22020403	02101	Maintenance of Office Building / Residential Qtrs	0		0	
		Maintenance of Office / IT Equipments	0		0	
22020405	02101	Maintenance of Plants/Generators	1,000,000		500,000	Non COVID Response
22020406	02101	Other Maintenance Services	1,000,000		500,000	Non COVID Response
220204011	02101	Maintenance of Communication Equipments	0		0	
220205		TRAINING - GENERAL			0	
22020501	02101	Local Training	3,000,000		1,500,000	Non COVID Response
220206		OTHER SERVICES - GENERAL			0	
22020601	02101	Security Services	1,000,000	26,000	526,000	Non COVID Response
220207		CONSULTING & PROFESS. SERVICES - GEN			0	
		Financial Consulting	1,000,000		500,000	Non COVID Response
		ICT Consulting	300,000		150,000	Non COVID Response
		Engineering Consulting	3,000,000		1,500,000	Non COVID Response
220208		FUEL & LUBRICANTS - GENERAL			0	
		Motor Vehicle fuel Cost	2,000,000	482,000	1,352,000	Non COVID Response
		Other Transport equipment fuel cost	0		0	
22020803	02101	Plant / Generator Fuel Cost	1,500,000	3,550	753,550	Non COVID Response
220210		MISCELLANEOUS EXPENSES GENERAL			0	
		Refreshment & Meals	0		0	
		Honorarium & Sitting Allowance	500,000	243,000	493,000	Non COVID Response
		Publicity & Advertisements	0		0	
		Postages & Courier Services	0		0	
		Welfare Packages	500,000	261,850	10,000,000	Non COVID Response
22021009	02101	Sporting Activities	0		0	
		OVERHEAD COST TOTAL	27,630,000	2,773,400	25,088,300	
		RECURRENT EXPENDITURE TOTAL	66,524,069	19,150,739	64,592,841	

MDA: MINISTRY OF NATURAL RESOURCES ADMIN CODE 023200100100

MDA:	MIIMI	IRT OF NATURAL RESOURCES		ADMIN CODE	023200100100	1
Economic Code	Fund Code	Details of Expenditure	Approved Estimates 2020	Actual Expenditure Jan - May 2020	Approved Revised Estimates 2020	COVID-Responsive or Not
2			N	N	N	Ī
21		PERSONNEL COST				
2101		SALARIES AND WAGES				
210101		SALARIES AND WAGES				
21010101		Basic Salary	4,171,857		4,171,857	Non COVID Response
21020139		Meal Subsidy	64,195		64,195	Non COVID Response
21020151		Rent Subsidy	1,251,557		1,251,557	Non COVID Response
21020166		Transport Allows.	375,467		375,467	Non COVID Response
21020168		Utility Allowance	166,874		166,874	Non COVID Response
21020127		Furniture Allows.	245,059		245,059	Non COVID Response
21020115		Domestic staff Allow	232,604		232,604	Non COVID Response
21020121		Entertainment Allow	9,240		9,240	Non COVID Response
21020128		Shift Duty Allows.	0		0	
		PERSONNEL COST TOTAL	6,516,853	0	6,516,853	
2202		OVERHEAD COST				
220201		TRAVEL& TRANSPORT - GENERAL				
	02101	Local Travel & Transport - Others	2,000,000		2,508,625	Non COVID Response
220202		UTILITIES - GENERAL	0		0	
		Electricity Charges	0		0	
		Telephone Charges	0		0	
		Internet Access Charges	200,000		200,000	Non COVID Response
		Water Rate	0		0	
22020208	2101	Soft Ware Charges/License	150,000		150,000	Non COVID Response
220203		MATERIALS & SUPPLIES - GENERAL	0		0	
22020301		Office Stationeries /Computer Consumables	3,000,000		3,040,000	Non COVID Response
22020304		Magazines And Periodicals	0		0	
22020305		Printing Of Non-Security Document	2,000,000			Non COVID Response
22020308		Field Camping Materials Supplies	5,000,000			Non COVID Response
22020309	2101	Uniform And Other Clothing	250,000		250,000	Non COVID Response

MDA: MINISTRY OF NATURAL RESOURCES ADMIN CODE 023200100100

MDA:	WIN12	TRY OF NATURAL RESOURCES	1	ADMIN CODE	023200100100	1
Economic Code	Fund Code	Details of Expenditure	Approved Estimates 2020	Actual Expenditure Jan - May 2020	Approved Revised Estimates 2020	COVID-Responsive or Not
2			N	N	Ħ	
220204		MAINTENANCE SERVICES - GENERAL				
22020401	2101	Maintenance Of Motor Vehicle/Transport Equipment	3,000,000		3,012,500	Non COVID Response
22020402	2101	Maintenance Of Office/ Govt. Quarters Equipment	1,000,000		1,000,000	Non COVID Response
22020405	2101	Maintenance Of Plant/Generators	500,000		500,000	Non COVID Response
22020406	2101	Other Maintenances Services	2,000,000		20,000,000	Non COVID Response
220205		TRAINING - GENERAL			0	
22020501	2101	Local Training	1,000,000		1,725,750	Non COVID Response
220206		OTHER SERVICES - GENERAL			0	
22020601	2101	Security Services	1,700,000		1,700,000	Non COVID Response
22020605	2101	Cleaning & Fumigation Services	1,500,000		1,500,000	Non COVID Response
220207		CONSULTING & PROFESSIONAL SERVICES - GEN			0	
22020703	2101	Legal Services	300,000		-	Non COVID Response
22020704		Engineering Services	2,000,000			Non COVID Response
22020706	2101	Survey Services	5,000,000		5,000,000	Non COVID Response
220208		FUEL & LUBRICANTS - GENERAL			0	
22020801		Motor Vehicle Fuel Cost	1,000,000			Non COVID Response
22020803	2101	plant /generator fuel cost	300,000		317,500	Non COVID Response
220210		MISCELLANEOUS EXPENSES GENERAL			0	
22021001		Refreshment &Meals	1,000,000			Non COVID Response
22021002		Honorarium &Sitting Allowances	2,000,000			Non COVID Response
22021003	2101	Publicity & Advertisements	1,500,000			Non COVID Response
22021006		Postages & Courier Services	50,000		-	Non COVID Response
22021008		Subscriptions To Professional Bodies	500,000		· ·	Non COVID Response
22021009	2101	Welfare Packages	2,500,000		, , , , , , , , , , , , , , , , , , , ,	Non COVID Response
		OVERHEAD COST TOTAL	39,450,000			
		RECURRENT EXPENDITURE TOTAL	45,966,853	0	66,050,078	

MDA:MINISTRY OF WORKS AND TRANSPORTADMIN CODE023400100100

MDA:	MIIMIS	TRY OF WORKS AND TRANSPORT		ADMIN CODE	023400100100	
Economic Code	Fund Code	Details of Expenditure	Approved Estimates 2020	Actual Expenditure Jan - May 2020	Approved Revised Estimates 2020	COVID-Responsiv or Not
2			N	N	N	
21 2101 210101		PERSONNEL COST SALARIES AND WAGES SALARIES AND WAGES				
21010101	02101	BASIC SALARY	277,400,413	144,754,508	295,202,024	Non COVID Response
	02101	MEAL SUBSIDEY	7,742,763	2,139,451	7,095,186	Non COVID Response
	02101	RENT SUBSIDY	116,550,502	42,262,582	112,884,965	Non COVID Response
	02101	TRANS. ALLOW.	40,649,375	12,705,041	38,145,217	Non COVID Response
	02101	UTILITI ALLOW.	18,559,639	5,646,204	17,322,887	Non COVID Response
	02101	FURNITURE ALLOW.	18,160,038	7,156,132	17,941,932	Non COVID Response
	02101	SHIFTING/HAZARD ALLOW	7,578,781	4,909,140	9,624,242	Non COVID Response
	02101	LEAVE TRANSPORT GRANT	0		0	
	02101	Yearly Increment/Promotion	0		0	
		PERSONNEL COST TOTAL	486,641,510	219,573,058	498,216,453	
2202		OVERHEAD COST				
220201		TRAVEL& TRANSPORT - GENERAL				
22020102	02101	Local Travel & Transport - Others	4,000,000	508,625	2,508,625	Non COVID Response
22020103	02101	International Travel - Training			0	
220202		UTILITIES - GENERAL			0	
22020202	02101	Telephone Charges	0		0	
220203		MATERIALS & SUPPLIES - GENERAL			0	
22020301	02101	Office Stationeries/Computer Consumables	2,000,000	40,000	1,040,000	Non COVID Response
22020303	02101	newspapers	0		0	
22020304	02101	Magazines & Periodicals	0		0	
22020305	02101	Printing of Non Security Documents	1,000,000		500,000	Non COVID Response
22020309	02101	Uniforms & Other Clothing	0		0	

MDA: 023400100100 MINISTRY OF WORKS AND TRANSPORT ADMIN CODE Actual **Approved** Economic Fund **Approved** Revised **COVID-Responsive Details of Expenditure** Expenditure Code Estimates 2020 Code Jan - May 2020 Estimates 2020 or Not 2 Ħ Ħ Ħ 220204 **MAINTENANCE SERVICES - GENERAL** 22020401 | 02101 | Maintenance of Motor Vehicle/Transport Equipment 5,000,000 12,500 2,512,500 Non COVID Response 22020403 02101 Maintenance of Office Building / Residential Qtrs 0 22020404 02101 Maintenance of Office / IT Equipments 22020406 02101 Other Maintenance Services(Including Airport) 31,000,000 29,611,850 32,504,400 Non COVID Response 22020411 02101 Maintenance of Communication Equipments 5,000,000 Non COVID Response 22020413 02101 Minor Road Maintenance 10,000,000 220205 TRAINING - GENERAL 22020501 | 02101 | Local Training 3,725,750 Non COVID Response 6,000,000 725,750 220206 **OTHER SERVICES - GENERAL** 22020601 02101 Security Services 0 220207 CONSULTING & PROFESSIONAL SERVICES - GEN 22020702 02101 information technology consulting 22020703 | 02101 | Legal Services 22020704 02101 Engineering Services 20,000,000 10,000,000 Non COVID Response 220208 FUEL & LUBRICANTS - GENERAL 22020801 02101 Motor Vehicle fuel Cost(Including Airport) 798,850 Non COVID Response 600,000 528,850 22020803 | 02101 | Plant / Generator Fuel Cost 2,000,000 377,500 1,017,500 Non COVID Response 220210 MISCELLANEOUS EXPENSES GENERAL 22021001 02101 refreshment & meals 22021002 02101 Honorarium & Sitting Allowance 22021003 02101 publicity & advertisements 22021004 02101 Medical Expenses 22021006 02101 Postages & Courier Services 22021007 02101 Welfare Packages(Including Airport) 2,000,000 1,280,000 Non COVID Response 510,000 22021009 02101 Sporting Activities **OVERHEAD COST TOTAL** 83,600,000 32,315,075 60,887,625 570,241,510 251,888,133 RECURRENT EXPENDITURE TOTAL 559,104,078

MDA: STATE DEVELOPMENT BOARD ADMIN CODE 023400200100 Actual Approved **Approved** Economic Fund **COVID-Responsive** Revised **Details of Expenditure** Expenditure Estimates 2020 Code Code Jan - May 2020 Estimates 2020 or Not 2 Ħ Ħ Ħ 21 PERSONNEL COST 2101 SALARIES AND WAGES 210101 SALARIES AND WAGES 21010101 | 02101 | Basic Salary 71,833,681 28,788,783 71,279,964 Non COVID Response 02101 Special Duty Allowance 1,025,000 315,421 1,008,013 Non COVID Response 02101 Meal Subsidy 1,015,000 353,796 975,247 Non COVID Response 02101 Rent Subsidy 22,319,262 8,601,619 21,953,557 Non COVID Response 02101 Transport Allowance 6,299,032 2,580,486 6,287,808 Non COVID Response 2,803,555 Non COVID Response 02101 Utility Allowances 2,811,120 1,146,883 02101 | Shift Duty Allowances 80,737 85,023 Non COVID Response 24,470 02101 Capacity Building Alowances 02101 Entertainment Allowances 117,940 Non COVID Response 123,373 42,350 02101 furniture Allowances 5,100,000 1,891,479 4,973,234 Non COVID Response 02101 LTG 02101 Domestic Staff Allowances 1,783,395 581,511 1,686,453 Non COVID Response PERSONNEL COST TOTAL 112,390,601 44,326,799 111,170,793 2202 **OVERHEAD COST** 220201 TRAVEL& TRANSPORT - GENERAL 22020102 | 02101 | Local Travel & Transport - Others 3,000,000 280,000 1,780,000 Non COVID Response 220203 **MATERIALS & SUPPLIES - GENERAL** 22020301 02101 Office Stationeries/Computer Consumables 2,000,000 240,000 1,140,000 Non COVID Response 22020305 02101 Printing of Non Security Documents 250,000 125,000 Non COVID Response 220204 MAINTENANCE SERVICES - GENERAL 250,000 22020401 02101 Maintenance of Motor Vehicle/Transport Equipment 125,000 Non COVID Response 22020402 02101 Maintenance of Office/Government Quarters Furniture 0 22020403 02101 Maintenance of Office Building / Residential Qtrs 22020404 02101 Maintenance of Office / IT Equipments 27,000,000 40,722,500 Non COVID Response 22020406 02101 Other Maintenance Services 25,969,950 22020413 02101 Minor Road Maintenance 21,480,000 Non COVID Response 16,000,000 15,480,000

MDA: STATE DEVELOPMENT BOARD ADMIN CODE 023400200100 Actual Approved Economic Fund **Approved** Expenditure Revised **COVID-Responsive Details of Expenditure** Estimates 2020 Code Code Jan - May 2020 Estimates 2020 or Not 2 Ħ Ħ Ħ 220205 TRAINING - GENERAL 22020501 | 02101 | Local Training 500,000 40,000 250,000 Non COVID Response 220206 OTHER SERVICES - GENERAL 22020601 | 02101 | Security Services 250,000 Non COVID Response 500,000 220207 CONSULTING & PROFESSIONAL SERVICES - GEN 22020701 02101 Financial Consulting 22020703 02101 Legal Services 22020704 02101 Engineering Services/Planning Services 500,000 250,000 Non COVID Response 220208 FUEL & LUBRICANTS - GENERAL 700,000 Non COVID Response 22020801 02101 Motor Vehicle fuel Cost 1,000,000 530,000 250,000 Non COVID Response 22020803 02101 Plant / Generator Fuel Cost 500,000 220209 FINANCIAL CHARGES - GENERAL 22020901 02101 Bank Charges (Other Than Interest) 500,000 250,000 Non COVID Response 220210 MISCELLANEOUS EXPENSES GENERAL 22021001 02101 refreshment & meals 22021002 02101 honorarium & sitting allowance 22021008 02101 subscription to professional bodies 22021022 02101 Refund General 22021003 | 02101 | Publicity & Advertisements 22021006 02101 Postages & Courier Services 22021007 | 02101 | Welfare Packages 1,000,000 500,000 Non COVID Response 220401 LOCAL GRANTS AND CONTRIBUTIONS 22040109 02101 Grants to Communities/NGOs **OVERHEAD COST TOTAL** 53,000,000 42,539,950 67,822,500 165,390,601 86,866,749 RECURRENT EXPENDITURE TOTAL 178,993,293

MDA: **MINISTRY OF LANDS AND SURVEY** ADMIN CODE 026000100100 Actual **Approved** Economic Fund **Approved COVID-Responsive Details of Expenditure** Expenditure Revised Code Code Estimates 2020 Jan - May 2020 Estimates 2020 or Not Ħ 2 Ħ Ħ 21 PERSONNEL COST 2101 SALARIES AND WAGES 210101 SALARIES AND WAGES 21010101 | 02101 | BASIC SALARY 101,930,302 76,447,727 Non COVID Response 02101 Meal Subsidy 1,304,408 978,306 Non COVID Response 22,822,076 Non COVID Response 02101 Rent Subsidy 30,429,435 02101 Trans. Allow. 6,873,995 Non COVID Response 9,165,326 02101 Utility Allow. 4,068,852 3,051,639 Non COVID Response 02101 Furniture Allow. 6,763,221 5,072,416 Non COVID Response 02101 Hardship Allow. 1,526,240 1,144,680 Non COVID Response 02101 Leave Transport Grant 02101 | Yearly Increament/Promotion **PERSONNEL COST TOTAL** 155,187,784 0 116,390,838 2202 **OVERHEAD COST** 220201 TRAVEL& TRANSPORT - GENERAL 22020102 02101 Local Travel & Transport - Others 4,000,000 2,000,000 Non COVID Response 220202 **UTILITIES - GENERAL** 22020202 02101 Telephone Charges 22020203 02101 INTERNET ACCESS CHARGES 0 22020210 02101 SOFTWARE CHARGES/LICENCE RENEWAL 220203 **MATERIALS & SUPPLIES - GENERAL** 22020301 02101 Office Stationeries/Computer Consumables 5,000,000 286,500 2,626,500 Non COVID Response 22020303 | 02101 | newspapers 0 22020304 02101 Magazines & Periodicals 22020305 02101 Printing of Non Security Documents 2,000,000 1,000,000 Non COVID Response 22020309 | 02101 | Uniforms & Other Clothing 220204 MAINTENANCE SERVICES - GENERAL 22020401 02101 Maintenance of Motor Vehicle/Transport Equipment 5,000,000 31,000 2,500,000 Non COVID Response 22020403 02101 Maintenance of Office Building / Residential Qtrs

ADMIN CODE MDA: MINISTRY OF LANDS AND SURVEY 026000100100 Actual Approved Economic Fund **Approved COVID-Responsive Details of Expenditure** Expenditure Revised Code Code Estimates 2020 Jan - May 2020 Estimates 2020 or Not 2 Ħ Ħ Ħ 22020404 02101 Maintenance of Office / IT Equipments 0 1,500,000 780,500 Non COVID Response 22020405 | 02101 | MAINTENANCE OF PLANTS/GENERATORS 30,500 22020406 02101 OTHER MAINTENANCE SERVICES 5,000,000 3,862,943 5,348,943 Non COVID Response 220205 TRAINING - GENERAL 22020501 | 02101 | Local Training 2,500,000 Non COVID Response 5,000,000 476,000 220206 OTHER SERVICES - GENERAL 22020601 | 02101 | Security Services 0 22020505 02101 CLEANING & FUMIGATION SERVICES 220207 **GENERAL** 22020702 02101 information technology consulting 0 22020703 | 02101 | Legal Services 5,000,000 2,500,000 Non COVID Response 22020706 02101 Surveying Services 314,000 220208 FUEL & LUBRICANTS - GENERAL 1,500,000 Non COVID Response 22020801 02101 Motor Vehicle fuel Cost 3,000,000 22020803 | 02101 | Plant / Generator Fuel Cost 1,500,000 2,100 752,100 Non COVID Response 220210 MISCELLANEOUS EXPENSES GENERAL 22021001 02101 refreshment & meals 0 22021002 02101 Honorarium & Sitting Allowance 22021003 02101 publicity & advertisements 22021004 | 02101 | Medical Expenses 22021006 02101 Postages & Courier Services 22021008 | 02101 | Subscription to Professional Bodies 22021007 | 02101 | Welfare Packages 2,000,000 90,400 1,090,400 Non COVID Response 22021009 02101 Sporting Activities **OVERHEAD COST TOTAL** 39,000,000 5,093,443 22,598,443 RECURRENT EXPENDITURE TOTAL 194,187,784 5,093,443 138,989,281

MINISTRY OF ENVIRONMENT AND HOUSING MDA: ADMIN CODE 025600100100 Actual **Approved** Economic Fund **Approved COVID-Responsive** Expenditure Revised **Details of Expenditure** Estimates 2020 Code Code or Not Jan - May 2020 Estimates 2020 2 Ħ Ħ Ħ 21 PERSONNEL COST 2101 SALARIES AND WAGES 210101 SALARIES AND WAGES 96,638,284 Non COVID Response 21010101 | 02101 | Basic Salary 97,608,647 38,602,425 02101 Meal Subsidy 1,728,879 631,698 1,671,487 Non COVID Response 02101 Rent Subsidy 30,640,860 10,940,795 29,435,726 Non COVID Response 02101 Trans Allowance 8,414,996 3,282,238 8,247,771 Non COVID Response 02101 Utility Allowance 3,279,033 1,458,773 3,319,952 Non COVID Response 02101 Furniture Allowance 3,118,704 1,100,625 2,974,683 Non COVID Response 02101 Shift Duty Allowance 9,310,532 Non COVID Response 10,591,452 1,373,610 02101 Hazard Allowance 1,505,015 549,365 1,471,047 Non COVID Response 3,952,628 3,576,138 Non COVID Response 02101 Inducement Allowance 1,018,323 02101 Journal/Research 259,792 Non COVID Response 275,500 248,917 02101 Secretarial Allowance 6,000 2,500 6,000 Non COVID Response 02101 Yearly Increment/Promotion 02101 CONHESS 20% Increment 02101 Leave and Transport Grant **PERSONNEL COST TOTAL** 161,121,713 156,911,413 59,209,269 2202 **OVERHEAD COST** 220201 TRAVEL& TRANSPORT - GENERAL 22020101 | 02101 | local travel & transport: training 2,000,000 125,000 1,000,000 Non COVID Response 1,750,000 Non COVID Response 22020102 | 02101 | Local Travel & Transport - Others 3,500,000 1,500 220202 **UTILITIES - GENERAL** 22020201 02101 Electricity Charges 30,000 15,000 22020202 | 02101 | Telephone Charges 220203 **MATERIALS & SUPPLIES - GENERAL** 22020301 02101 Office Stationeries/Computer Consumables 2,562,000 Non COVID Response 5,000,000 128,100 22020302 02101 Books 22020303 | 02101 | Newspapers 22020304 02101 Magazines and Periodicals 22020305 02101 Printing of Non-Security Documents 1,050,000 525,000 Non COVID Response

MDA: MINISTRY OF ENVIRONMENT AND HOUSING ADMIN CODE 025600100100

MDA.		PINISIKI OF ENVIRONMENT AND HOUSING	ADMIN CODE		023000100100	
Economic Code	Fund Code	Details of Expenditure	Approved Estimates 2020	Actual Expenditure Jan - May 2020	Approved Revised Estimates 2020	COVID-Responsive or Not
2			N	N	N	1
		Printing of Security Documents	1,000,000	60,000	560,000	Non COVID Response
		Field and Camping Materials Supplies	0		0	
	02101	uniforms & other clothing	0		0	
220204		MAINTENANCE SERVICES - GENERAL			0	
22020401	02101	maintenance of motor vehicle / transport equipment	4,000,000	98,000	2,000,000	Non COVID Response
		Maintenance of Office/Government Quarters Furniture	0	0	0	
22020403	02101	maintenance of office building / residential qtrs	0	0	0	
		maintenance of office / it equipments	0	0	0	
		maintenance of plants/generators	2,500,000			Non COVID Response
		other maintenance services	3,000,000			Non COVID Response
	02101	maintenance of communication equipments	50,000	25,000	25,000	Non COVID Response
220205		TRAINING - GENERAL			0	
		Local Training	4,000,000	195,000	2,000,000	Non COVID Response
	02101	International Training	0		0	
220206		OTHER SERVICES-GENERAL			0	
		security services	1,200,000			Non COVID Response
	02101	Cleaning and Fumigation Services	1,200,000	16,000	600,000	Non COVID Response
<i>220207</i>		CONSULTING & PROFESSIONAL SERVICES-GEN			0	
		engineering services	0		0	
	02101	Survey Services	0		0	
220208		FUEL & LUBRICANTS - GENERAL			0	
		motor vehicle fuel cost	2,000,000			Non COVID Response
	02101	plant / generator fuel cost	1,000,000	10,000	500,000	Non COVID Response
220210		MISCELLANEOUS EXPENSES GENERAL			0	
		refreshment & meals	500,000			Non COVID Response
		Honorarium & Sitting Allowance	1,000,000			Non COVID Response
		Publicity & Advertisements	25,000	16,000	20,000	Non COVID Response
		Postages & Courier Services	0		0	
		Subscription to Professional Bodies	0		0	
22021008	02101	Welfare Packages	2,000,000			Non COVID Response
		OVERHEAD COST TOTAL	35,055,000	•		
		RECURRENT EXPENDITURE TOTAL	196,176,713	60,204,269	174,591,413	

MDA: **BASEPA** ADMIN CODE 025600200100 Actual Approved Economic Fund **Approved COVID-Responsive Details of Expenditure** Expenditure Revised Code Code Estimates 2020 Jan - May 2020 **Estimates 2020** or Not # Ħ ¥ 21 PERSONNEL COST 2101 SALARIES AND WAGES 210101 SALARIES AND WAGES 21010101 | 02101 | Basic Salary 414,405,435 181,811,387 420,205,770 Non COVID Response 3,971,015 Non COVID Response 02101 Call Duty Allowance 4,434,343 645,258 02101 Hazard Allowance 14,540,000 32,277,925 Non COVID Response 35,280,000 02101 Shift Duty Allowance 15,263,187 5,701,665 14,876,790 Non COVID Response **PERSONNEL COST TOTAL** 202,698,310 469,382,965 471,331,501 2202 **OVERHEAD COST** 220201 TRAVEL& TRANSPORT - GENERAL 22020102 | 02101 | Local Travel & Transport - Others 3,000,000 789,205 2,247,205 Non COVID Response 220202 **UTILITIES - GENERAL** 22020202 02101 Telephone Charges 220203 **MATERIALS & SUPPLIES - GENERAL** 22020301 02101 Office Stationeries/Computer Consumables 957,350 Non COVID Response 1,500,000 307,350 22020305 02101 Printing of Non Security Documents 980,760 Non COVID Response 1,000,000 630,760 220204 **MAINTENANCE SERVICES - GENERAL** 22020401 02101 Maintenance of Motor Vehicle/Transport Equipment 8,479,495 Non COVID Response 10,000,000 3,649,495 22020402 02101 Maintenance of Office/Government Quarters Furniture 2,000,000 507,000 1,470,000 Non COVID Response 22020404 02101 Maintenance of Office / IT Equipments 22020406 02101 Other Maintenance Services 2,400,000 2,034,790 2,705,450 Non COVID Response 220205 TRAINING - GENERAL 22020501 | 02101 | Local Training 2,145,790 Non COVID Response 4,000,000 145,790 220206 OTHER SERVICES - GENERAL 22020605 02101 Cleaning & Fumigation Services 27,748,900 COVID Response 10,000,000 5,467,900 220208 FUEL & LUBRICANTS - GENERAL 22020801 02101 Motor Vehicle fuel Cost 7,000,000 7,637,600 Non COVID Response 5,236,260 22020803 02101 plant / generator fuel cost 822,150 Non COVID Response 600,000 572,150 220210 MISCELLANEOUS EXPENSES GENERAL 22021001 02101 Refreshment & Meals 22021002 02101 Honorarium & Sitting Allowance 300,000 276,550 350,000 Non COVID Response 19,617,250 **OVERHEAD COST TOTAL** 55,544,700 41,800,000 RECURRENT EXPENDITURE TOTAL 511,182,965 222,315,560 526,876,201

STATE PLANNING COMMISSION 023800100100 MDA: **ADMIN CODE** Actual **Approved Approved Economic** Fund **Details of Expenditure** Expenditure Revised **COVID-Responsive** Estimates 2020 Code Code Jan - May 2020 **Estimates 2020** or Not 2 Ħ Ħ Ħ 21 PERSONNEL COST 2101 SALARIES AND WAGES 210101 SALARIES AND WAGES 21010101 02101 Basic Salary 49,232,081 21,215,409 49,825,026 Non COVID Response 02101 Transport Allowance 4,750,888 1,868,889 4,683,755 Non COVID Response 02101 Rent Allowance 31,502,912 6,229,628 27,362,479 Non COVID Response 02101 Utility Allowance 1,889,284 1,915,002 Non COVID Response 830,617

	02101	Furniture Allowance	3,098,005	1,308,508	3,108,942 Non COVID Response
	02101	Meal Subsidy	845,854	258,525	789,474 Non COVID Response
	02101	Entertainment	36,240	26,400	43,020 Non COVID Response
	02101	Domestic Staff Allow.	828,442	387,674	853,936 Non COVID Response
	02101	YESSO Allowance	11,040,000	4,600,000	5,000,000 Non COVID Response
	02101	Capacity Building Allow.	5,080,000	2,400,000	3,000,000 Non COVID Response
	02101	SD Allowance	69,576	13,952	59,158 Non COVID Response
	02101	CSC Allowance	145,230	62,350	146,333 Non COVID Response
	02101	ICT Allowance	13,693,464	0	5,270,098 Non COVID Response
	02101	Yearly Increment/promotion	0		0
		PERSONNEL COST TOTAL	122,211,976	39,201,952	102,057,222
2202		OVERHEAD COST			
220201		TRAVEL& TRANSPORT - GENERAL			
22020102	02101	Local Travel & Transport - Others	10,000,000	1,840,000	6,319,000 Non COVID Response
220202		UTILITIES - GENERAL			0
22020201	02101	electricity charges	0		0
22020202	02101	Telephone Charges	0		0
22020203	02101	Internet Access Charges	1,000,000		500,000 Non COVID Response
22020205	02101	Water Rates	0		0
220203		MATERIALS & SUPPLIES - GENERAL			0
22020301	02101	Office Stationeries/Computer Consumables	3,000,000	978,000	1,861,000 Non COVID Response
22020302	02101	Books	0	0	0
22020303		Newspapers	0	0	0
22020304	02101	Magazines & Periodicals	0	0	0
		Printing of Non Security Documents	3,000,000	55,000	1,500,000 Non COVID Response
		, <u> </u>	, , ,	, -	· · · · · · · · · · · · · · · · · · ·

MDA: STATE PLANNING COMMISSION ADMIN CODE 023800100100

MDA:	1	STATE PLANNING COMMISSION	T	ADMIN CODE	023800100100	
Economic Code	Fund Code	Details of Expenditure	Approved Estimates 2020	Actual Expenditure Jan - May 2020	Approved Revised Estimates 2020	COVID-Responsive or Not
2			N	N	N	
220204		MAINTENANCE SERVICES - GENERAL				
22020401	02101	Maintenance of Motor Vehicle/Transport Equipment	3,000,000	153,000	1,603,000	Non COVID Response
22020402	02101	Maintenance of Office/Government Quarters Furniture	5,000,000	0	2,500,000	Non COVID Response
22020403	02101	Maintenance of Office Building / Residential Qtrs	3,500,000	0	1,750,000	Non COVID Response
22020404	02101	Maintenance of Office / IT Equipments	2,000,000	415,500	1,052,000	Non COVID Response
22020405	02101	Maintenance of Plants/Generators	500,000	25,000	275,000	Non COVID Response
22020406	02101	Other Maintenance Services	1,000,000	35,000	505,000	Non COVID Response
220205		TRAINING - GENERAL			0	
22020501	02101	Local Training	10,000,000		5,000,000	Non COVID Response
22020502	02101	international training			0	
220206		OTHER SERVICES - GENERAL			0	
22020601	02101	Security Services	0		0	
22020605	02101	Cleaning ang Fumigation Services	0		0	
<i>220207</i>		CONSULTING & PROFESSIONAL SERVICES - GEN			0	
		Financial Consulting	50,000,000		65,000,000	Non COVID Response
	02101	Surveying Services	0		0	
220208		FUEL & LUBRICANTS - GENERAL			0	
		Motor Vehicle fuel Cost	3,500,000	,	' '	Non COVID Response
22020803	02101	Plant / Generator Fuel Cost	1,500,000	13,000	763,000	Non COVID Response
220209		FINANCIAL CHARGES - GENERAL			0	
	02101	Bank Charges (Other Than Interest)	500,000		250,000	Non COVID Response
220210		MISCELLANEOUS EXPENSES GENERAL			0	
		refreshment & meals	300,000	238,500	1,000,000	Non COVID Response
		Honorarium & Sitting Allowance	0	0	0	
		Publicity & Advertisements	2,500,000			Non COVID Response
		Welfare Packages (Hardship)	5,566,946			Non COVID Response
22021014	02101	Annual Budget Expenses & Administration	25,000,000	, , ,	, ,	Non COVID Response
		OVERHEAD COST TOTAL	130,866,946			
		RECURRENT EXPENDITURE TOTAL	253,078,922	46,466,952	220,847,195	

4,500,000,000

SERVICE WIDE VOTE (CONTINGENCY FUND)

Details of Expenditure

SERVICE WIDE VOTE TOTAL

Economic

Code

2

20000000

20000000

Fund

Code

02101 Contingency Fund

02101 | Contingency Fund (Personnel Cost)

ND)		ADMIN CODE	023800100100		
	Approved Estimates 2020	Actual Expenditure Jan - May 2020	Approved Revised Estimates 2020	COVID-Responsive or Not	
	N	N	N		
	3,500,000,000	2,998,126,544	3,507,087,803	Non COVID Response	
	1,000,000,000		500,000,000	Non COVID Response	

2,998,126,544

ADMIN CODE

022200100100

4,007,087,803

MDA: **MINISTRY OF WATER RESOURCES** ADMIN CODE 025200100100

MUA		MINISIKI OF WATER RESOURCES		ADMIN CODE	023200100100	1
Economic Code	Fund Code	Details of Expenditure	Approved Estimates 2020	Actual Expenditure Jan - May 2020	Approved Revised Estimates 2020	COVID-Responsive or Not
2			Ħ	N	N	
21 2101 210101		PERSONNEL COST SALARIES AND WAGES SALARIES AND WAGES				
21010101	02101	BASIC SALARY	28,466,604	12,569,614	28,925,549	Non COVID Response
	02101	RENT. ALL	8,539,980	3,712,733	8,642,773	Non COVID Response
	02101	TRANSPORT ALL.	2,562,000	1,113,820	2,592,836	Non COVID Response
	02101	UTILITY ALL.	1,138,668	495,031	1,152,373	Non COVID Response
	02101	ENTERTAIMENT ALL	13,200	10,450	16,170	Non COVID Response
	02101	MEALS SUB. ALL	481,650	188,512	474,910	Non COVID Response
	02101	SHIFTING DUTY ALL. ACROSS MDAs	299,555	3,737	226,908	Non COVID Response
	02101	FURNITURE	1,647,768	688,404	1,651,116	Non COVID Response
	02101	SECRETARIAL ALL.	6,000	2,500	6,000	Non COVID Response
02	02101	INDUCEMENT ALL	27,400	1,000	21,150	Non COVID Response
	02101	LEAVE GRANT	0	0	0	
	02101	PROMOTION	0	0	0	
		PERSONNEL COST TOTAL	43,182,825	18,785,801	43,709,785	
2202		OVERHEAD COST				
220201		TRAVEL& TRANSPORT - GENERAL				
22020101	02101	Local Travel & Transport - Training				
22020102	02101	Local Travel & Transport - Others	2,000,000	132,750	1,115,150	Non COVID Response
220202		UTILITIES - GENERAL			0	
22020202	02101	Telephone Charges	0		0	
22020203	02101	Internet Access Charges	0		0	

MDA: MINISTRY OF WATER RESOURCES ADMIN CODE 025200100100

MDA:		MINISTRY OF WATER RESOURCES		ADMIN CODE	023200100100	
Economic Code	Fund Code	Details of Expenditure	Approved Estimates 2020	Actual Expenditure Jan - May 2020	Approved Revised Estimates 2020	COVID-Responsive or Not
2			N	N	N	
22020204	02101	Satellite Charges	0		0	
22020205	02101	Water Rates	0		0	
220203		MATERIALS & SUPPLIES - GENERAL			0	
22020301	02101	Office Stationeries/Computer Consumables	2,500,000	99,500	1,272,500	Non COVID Response
220204		MAINTENANCE SERVICES - GENERAL			0	
22020401	02101	Maintenance of Motor Vehicle/Transport Equipment	2,000,000	141,700	1,000,000	Non COVID Response
22020402	02101	Maintenance of Office/Government Quarters Furniture	0	0	0	
22020404	02101	Maintenance of Office / IT Equipments	0	0	0	
22020405	02101	Maintenance of Plants/Generators	500,000	19,200	250,000	Non COVID Response
220205		TRAINING - GENERAL			0	
22020501	02101	Local Training	3,000,000		1,500,000	Non COVID Response
220208		FUEL & LUBRICANTS - GENERAL			0	
22020801	02101	Motor Vehicle fuel Cost	1,200,000		600,000	Non COVID Response
22020803	02101	Plant / Generator Fuel Cost	400,000	25,300	207,300	Non COVID Response
220210		MISCELLANEOUS EXPENSES GENERAL			0	
22021001	02101	refreshment & meals	0		0	
22021002	02101	Honorarium & Sitting Allowance	1,000,000		500,000	Non COVID Response
22021003	02101	Publicity & Advertisements	0		0	_
		OVERHEAD COST TOTAL	12,600,000	418,450	6,444,950	
		RECURRENT EXPENDITURE TOTAL	55,782,825	19,204,251	50,154,735	

MDA: **Bauchi State Urban Water and Sewerage Corporation** ADMIN CODE 025200200100 Actual Approved Economic Fund **Approved COVID-Responsive Details of Expenditure** Expenditure Revised Estimates 2020 Code Code Jan - May 2020 or Not Estimates 2020 2 # Ħ Ħ 21 PERSONNEL COST 2101 SALARIES AND WAGES 210101 SALARIES AND WAGES 108,041,865 Non COVID Response 21010101 | 02101 | BASIC SALARY 111,728,356 34,245,598 02101 Meal Subsidy 2,054,707 Non COVID Response 2,075,919 497,768 02101 Rent Subsidy 33,518,512 9,731,454 34,870,338 Non COVID Response 02101 Hazard Allow. 11,434,665 Non COVID Response 11,486,531 2,819,766 02101 Rural Posting 1,115,644 323,886 1,160,619 Non COVID Response 65,230 Non COVID Response 02101 Fntertain, Allow. 16,720 64,680 3,741,264 857,366 3,663,314 Non COVID Response 02101 Inducement Allow 02101 Shift Duty 11,533,551 2,978,376 11,628,539 Non COVID Response 02101 Transport Allow. 10,055,551 2,919,436 10,461,099 Non COVID Response 4,649,373 Non COVID Response 02101 Utility Allow. 4,469,128 1,297,527 02101 Domestic Staff Allow 484,593 Non COVID Response 465,209 135,686 02101 Secret. Allow. 6,000 1,500 6,000 Non COVID Response 02101 LTG 02101 Yearly Increment/Promotion 55,825,082 188,520,342 **PERSONNEL COST TOTAL** 190,260,346 **OVERHEAD COST** 2202 220201 TRAVEL& TRANSPORT - GENERAL 22020102 02101 Local Travel & Transport - Others 1,000,000 Non COVID Response 2,000,000 220202 **UTILITIES - GENERAL** 22020201 02101 Electricity Charges 125,000 Non COVID Response 250,000 22020203 02101 internet access charges 0 22020204 02101 satellite broadcasting access charges 0 22020208 02101 software charges/ license renewal 220203 **MATERIALS & SUPPLIES - GENERAL** 22020301 02101 Office Stationeries/Computer Consumables 1,500,000 750,000 Non COVID Response 22020302 02101 Books 0 22020303 | 02101 | newspapers 0

Bauchi State Urban Water and Sewerage Corporation MDA: **ADMIN CODE** 025200200100 Actual **Approved** Economic Fund **Approved COVID-Responsive Details of Expenditure** Expenditure Revised Estimates 2020 Code Code Jan - May 2020 Estimates 2020 or Not 2 Ħ Ħ N 22020305 02101 Printing of Non Security Documents 750,000 375,000 Non COVID Response 22020306 02101 Printing of Security Documents 1,000,000 500,000 Non COVID Response 22020309 02101 Uniforms & Other Clothing 220204 MAINTENANCE SERVICES - GENERAL 22020401 02101 Maintenance of Motor Vehicle/Transport Equipment 1,500,000 Non COVID Response 3,000,000 22020402 02101 Maintenance of Office/Government Quarters Furniture 22020403 02101 Maintenance of Office Building / Residential Qtrs 22020404 02101 maintenance of office / it equipments 22020405 02101 maintenance of plants/generators 5,000,000 2,500,000 Non COVID Response 3,000,000 Non COVID Response 22020406 02101 Other Maintenance Services 6,000,000 220205 TRAINING - GENERAL 22020501 02101 Local Training 2,500,000 1,250,000 Non COVID Response 220206 OTHER SERVICES - GENERAL 22020605 02101 Cleaning & Fumigation Services 0 220207 | 02101 | CONSULTING & PROFESSIONAL SERVICES - GEN 22020703 02101 Legal Services 220208 FUEL & LUBRICANTS - GENERAL 22020803 02101 Plant/Generator Fuel Cost 10,000,000 Non COVID Response 20,000,000 220209 FINANCIAL CHARGES - GENERAL 22020901 | 02101 | Bank Charges (Other Than Interest) 500,000 250,000 Non COVID Response 220210 MISCELLANEOUS EXPENSES GENERAL 22021001 02101 refreshment & meals 1,000,000 500,000 Non COVID Response 22021002 02101 Honorarium & Sitting Allowance 1,000,000 Non COVID Response 2,000,000 22021003 02101 Publicity & Advertisements 22021006 02101 Postages & Courier Services 22021007 | 02101 | Welfare Packages 2,000,000 1,000,000 Non COVID Response 22021008 02101 subscription to professional bodies **OVERHEAD COST TOTAL** 47,500,000 23,750,000 237,760,346 55,825,082 212,270,342 RECURRENT EXPENDITURE TOTAL

MDA: **RUWASSA** ADMIN CODE 025200300100 Actual Approved Economic Fund **Approved COVID-Responsive Details of Expenditure** Expenditure Revised Estimates 2020 Code Code Jan - May 2020 Estimates 2020 or Not 2 Ħ Ħ Ħ 21 PERSONNEL COST 2101 SALARIES AND WAGES 210101 SALARIES AND WAGES 36,901,983 Non COVID Response 21010101 02101 BASIC SALARY 35,971,026 16,509,511 416,812 Non COVID Response 02101 Meal Subsidy 427,387 161,125 02101 Rent Subsidy 3,114,786 7.873.254 Non COVID Response 8,014,489 02101 Trans. Allow. 2,434,162 934,436 2,384,338 Non COVID Response 1,729,467 Non COVID Response 02101 Utility Allow. 1,974,865 415,304 02101 Dom/All 232,604 96,919 232,604 Non COVID Response 02101 Enter, All 9,240 3,850 9,240 Non COVID Response 880,226 Non COVID Response 02101 Hazard 790,636 475,415 02101 CDA 1,257,223 212,452 1,155,370 Non COVID Response 02101 Furniture Allow. 1,797,611 689,149 1,760,946 Non COVID Response 02101 Leave Transport Grant **PERSONNEL COST TOTAL** 52,909,245 22,612,948 53,344,239 2202 **OVERHEAD COST** 220201 TRAVEL& TRANSPORT - GENERAL 22020102 | 02101 | Local Travel & Transport - Others 6,000,000 3,000,000 Non COVID Response 220202 **UTILITIES - GENERAL** 22020202 02101 Telephone Charges 500,000 250,000 Non COVID Response 22020203 02101 Internet Access Charges 0 22020204 02101 Satellite Broadcasting Access Charges n 220203 **MATERIALS & SUPPLIES - GENERAL** 22020301 02101 Office Stationeries/Computer Consumables 1,500,000 35,000 750,000 Non COVID Response 22020303 | 02101 | Newspapers 0 200,000 Non COVID Response 22020304 02101 Magazines & Periodicals 22020305 02101 Printing of Non Security Documents 50,000 Non COVID Response 100,000 22020309 02101 Uniforms & Other Clothing 500,000 22020310 02101 Teaching Aids/Instructional Materials 0 220204 **MAINTENANCE SERVICES - GENERAL** 2,000,000 Non COVID Response 22020401 02101 Maintenance of Motor Vehicle/Transport Equipment 4,000,000 180,000 22020402 02101 Maintenance of Office/Government Ouarters Furniture 0 22020403 02101 Maintenance of Office Building / Residential Otrs

MDA: **RUWASSA ADMIN CODE** 025200300100 Actual **Approved Approved** Economic Fund **COVID-Responsive Details of Expenditure** Expenditure Revised Estimates 2020 Code Code Jan - May 2020 Estimates 2020 or Not Ħ # 22020404 02101 Maintenance of Office / IT Equipments 22020405 02101 Maintenance of Plants/Generators 1,000,000 Non COVID Response 2,000,000 120,000 22020406 02101 Other Maintenance Services 5,000,000 2,500,000 Non COVID Response 22020411 02101 Maintenance of Communication Equipments 220205 TRAINING - GENERAL 3,000,000 1,000,000 Non COVID Response 22020501 02101 Local Training 220206 OTHER SERVICES - GENERAL 402,000 Non COVID Response 22020601 02101 security services 1,000,000 102,000 22020605 02101 Cleaning & Fumigation Services **CONSULTING & PROFESSIONAL SERVICES - GEN** 220207 22020703 | 02101 | Legal Services 1,000,000 500,000 Non COVID Response 22020705 | 02101 | Architectural Services 22020706 02101 Surveying Services 1,000,000 500,000 Non COVID Response 220208 FUEL & LUBRICANTS - GENERAL 22020801 02101 Motor Vehicle fuel Cost 873,000 Non COVID Response 1,500,000 123,000 22020802 02101 Other Transport Equipment Fuel Cost 22020803 02101 Plant / Generator Fuel Cost 4,000,000 2,158,000 Non COVID Response 158,000 220209 FINANCIAL CHARGES - GENERAL 22020902 | 02101 | Insurance Premium 220210 MISCELLANEOUS EXPENSES GENERAL 22021001 02101 Refreshment & Meals 700,000 Non COVID Response 22021002 02101 Honorarium & Sitting Allowance 22021003 02101 Publicity & Advertisements 300,000 Non COVID Response 22021006 02101 Postages & courier services 200,000 100,000 Non COVID Response 22021007 02101 Welfare Packages 2,000,000 105,000 1,105,000 Non COVID Response 22021008 02101 SUBSCRIPTION TO PROFESSIONAL BODIES 22021021 02101 special days/celebrations 17,388,000 **OVERHEAD COST TOTAL** 33,300,000 823,000 86,209,245 23,435,948 70,732,239 RECURRENT EXPENDITURE TOTAL

JUDICIAL SERVICE COMMISSION MDA: **ADMIN CODE** 031801100100 Actual **Approved Economic** Fund **Approved COVID-Responsive Details of Expenditure Expenditure** Revised Estimates 2020 Code Code Jan - May 2020 **Estimates 2020** or Not 2 Ħ Ħ Ħ PERSONNEL COST 21 2101 SALARIES AND WAGES 210101 SALARIES AND WAGES 21010101 | 02101 | Basic Salary 10,206,928 9,810,014 14,000,000 Non COVID Response 02101 Rent Subsidy 3,507,708 3,420,315 4,191,024 Non COVID Response 02101 Transport 2,025,912 750,576 1,968,959 Non COVID Response 2,620,527 2,044,779 Non COVID Response 02101 Meal 132,252 1,302,448 Non COVID Response 02101 Utility 1,123,083 740,270 2,605,316 Non COVID Response 2,591,492 1,091,666 02101 Inducement 974,225 Non COVID Response 02101 Hazard 1,061,542 939,785 02101 Judicial Allowance 4,492,298 Non COVID Response 4,320,527 4.177.671 02101 Furniture Allowance 935,902 320,105 1,022,032 Non COVID Response 02101 Outfit Allowance 2,071,805 2,617,119 Non COVID Response 2,003,462 02101 Leave Transport Grant **PERSONNEL COST TOTAL** 30,465,426 23,386,116 35,218,200 21010103 02101 Consolidated Revene Fund Charges - Salaries 19,141,473 88,533 14,363,338 Non COVID Response 02101 Basic Salary 5,645,118 4,233,839 Non COVID Response 1,722,733 1,087,402 1,966,485 Non COVID Response 02101 Domestic Allowance 02101 Entertainment 6,101,086 4,832,122 Non COVID Response 394,561 02101 Rent Subsidy 588,055 Non COVID Response 784,073 02101 Utility 2,112,498 Non COVID Response 2,816,664 02101 Vehicle Maintenance 2,281,250 935,903 2,334,872 Non COVID Response 02101 News paper/ Medical 7,791,156 Non COVID Response 10,176,936 241,047 02101 Furniture Allowance 1,562,768 Non COVID Response 1,344,986 1,034,506 02101 P.A Allowance 4,639,913 3,687,913 Non COVID Response 311,967 02101 Robe Allowance 1,851,567 Non COVID Response 1,914,147 623,935 02101 Leave Transport Grant **CRF CHARGES SALARIES TOTAL** 37,426,907 4,629,322 30,961,274 2202 **OVERHEAD COST** 220201 TRAVEL& TRANSPORT - GENERAL 22020102 02101 Local Travel & Transport - Others 2,500,000 1,836,625 4,199,625 Non COVID Response 220202 **UTILITIES - GENERAL** 22020202 02101 Telephone Charges 0 0 22020203 02101 Internet Access Charges 0

MDA: **ADMIN CODE** 031801100100 JUDICIAL SERVICE COMMISSION Actual Approved Fund **Approved** Economic **COVID-Responsive Details of Expenditure Expenditure** Revised Estimates 2020 Code Code Jan - May 2020 Estimates 2020 or Not Ħ 220203 MATERIALS & SUPPLIES - GENERAL 22020301 02101 Office Stationeries/Computer Consumables 3,000,000 649,500 2,246,500 Non COVID Response 22020302 02101 Books 22020303 02101 Newspapers 22020305 02101 Printing of Non Security Documents 4,000,000 4,305,625 Non COVID Response 1,860,625 220204 **MAINTENANCE SERVICES - GENERAL** 22020401 02101 Maintenance of Motor Vehicle/Transport Equipment 1,521,000 Non COVID Response 3,000,000 21,000 22020402 02101 Maintenance of Office/Government Quarters Furniture 22020403 02101 Maint. of office building/residencial quaters 22020404 02101 Maintenance of office/IT equipment 2,000,000 1,500,000 Non COVID Response 22020406 02101 Other maintenance services 220205 TRAINING - GENERAL 22020501 02101 Local Training 3,000,000 1,213,500 2,713,500 Non COVID Response 220206 | 02101 OTHER SERVICES GENERAL 22020605 02101 Clening and Furmigation 0 220209 FINANCIAL CHARGES - GENERAL 100,000 02101 Bank charges (other than interest) 100,000 Non COVID Response 220208 FUEL AND LUBRICATION - GENERAL 22020801 02101 Motor Vehicle fuel Cost 2,000,000 2,874,500 Non COVID Response 639,500 22020803 02101 Plant/generator fuel cost 500,000 Non COVID Response 500,000 40,000 MISCELLANEOUS EXPENSES GENERAL 220210 22021001 | 02101 | Refreshment & meals 2,779,250 Non COVID Response 2,000,000 1,099,250 22021002 02101 Honorarium & sitting allowance 2,000,000 1,750,000 2,670,000 Non COVID Response 22021003 02101 Publicity & advertisement 2,000,000 Non COVID Response 200,000 22021006 02101 Postages & courier services 200,000 185,000 385,000 Non COVID Response 22021007 | 02101 | Welfare packages 700,000 Non COVID Response 500,000 450,000 22021011 02101 Recruitment and appointment (service wide) 600,000 500,000 Non COVID Response 9,745,000 **OVERHEAD COST TOTAL** 25,600,000 28,995,000 RECURRENT EXPENDITURE TOTAL 93,492,333 37,760,437 95,174,474

MDA: **MINISTRY OF JUSTICE ADMIN CODE** 032600100100 Actual Approved **Economic** Fund **Approved Details of Expenditure Expenditure** Revised **COVID-Responsive** Estimates 2020 Code Code Jan - May 2020 Estimates 2020 or Not 2 Ħ Ħ Ħ 21 PERSONNEL COST 2101 SALARIES AND WAGES 210101 SALARIES AND WAGES 37,146,572 Non COVID Response 21010101 | 02101 | BASIC SALARY 35,961,384 16,296,031 02101 Hazrd Allw 7,568,976 3,188,910 7,592,469 Non COVID Response 02101 Medical Allw 7,568,976 3,188,910 7,592,469 Non COVID Response 7,637,469 Non COVID Response 02101 Hardship Allw 7,628,976 3,188,910 452,244 Non COVID Response 02101 Meal Subsidy 459,624 178,298 02101 Entertainment Allw 2,522,988 1,062,970 2,530,820 Non COVID Response 18,357,396 7,804,822 18,463,547 Non COVID Response 02101 Rent Subsidy 02101 Transport Allw 2,980,384 Non COVID Response 3,236,532 1,103,829 5,498,791 Non COVID Response 02101 Utility Allw 5,475,240 2,316,207 02101 Domestic Staff Allw 18,922,452 18,981,182 Non COVID Response 7,972,276 02101 Consolidated Allw 2,523,000 1,062,970 2,530,829 Non COVID Response 02101 Jounal/Research Allw 5,045,988 2,125,940 5,061,649 Non COVID Response 02101 Secretarial Allw 12,000 5,000 12,000 Non COVID Response 390,180 165,320 391,827 Non COVID Response 02101 Furniture Allw 02101 Shift Duty Allw 18,420 5,115 16,884 Non COVID Response 154,884 69,004 157,565 Non COVID Response 02101 Legislative Allow. 02101 Outfit Allow 442,980 450,685 Non COVID Response 197,767 02101 Robe Allow. 12,614,964 5,595,795 12,935,063 Non COVID Response 02101 Leave Transport Grant 0 0 0 02101 Promotion 49,932,280 **PERSONNEL COST TOTAL** 116,289,996 117,497,388

MDA: **MINISTRY OF JUSTICE ADMIN CODE** 032600100100 Actual Approved **Fund** Economic **Approved** Revised **COVID-Responsive Details of Expenditure** Expenditure Estimates 2020 Code Code Jan - May 2020 Estimates 2020 or Not 2 Ħ Ħ Ħ 2202 **OVERHEAD COST** TRAVEL& TRANSPORT - GENERAL 220201 22020102 | 02101 | Local Travel & Transport - Others 12,000,000 1,861,400 7,636,400 Non COVID Response 22020103 | 02101 | International Travel - Training 2,500,000 Non COVID Response 5,000,000 220202 **UTILITIES - GENERAL** 22020205 | 02101 | Water Rates 0 220203 **MATERIALS & SUPPLIES - GENERAL** 22020301 02101 Office Stationeries/Computer Consumables 2,500,000 120,000 1,370,000 Non COVID Response 22020302 02101 Books 5,000,000 2,500,000 Non COVID Response 0 22020304 02101 Magazines & Periodicals 3,000,000 1,500,000 Non COVID Response 22020305 02101 Printing of Non Security Documents 5,000,000 2,624,000 Non COVID Response 124,000 22020309 02101 Uniforms & Other Clothing 10,000,000 5,000,000 Non COVID Response 220204 **MAINTENANCE SERVICES - GENERAL** 22020401 | 02101 | Maintenance of Motor Vehicle/Transport Equipment 1,605,600 Non COVID Response 2,500,000 395,600 22020405 02101 Maintenance of Plants/Generators 500,000 198,508 356,508 Non COVID Response 220205 TRAINING - GENERAL 22020501 | 02101 | Local Training/Law Students 80,000,000 107,502,000 Non COVID Response 220207 **CONSULTING & PROFESSIONAL SERVICES - GEN** 230,000,000 Non COVID Response 22020703 02101 Legal Services 135,000,000 134,334,064 220210 MISCELLANEOUS EXPENSES GENERAL 22021002 02101 Honorarium & Sitting Allowance 5,000,000 3,940,800 Non COVID Response 2,193,800 22021003 02101 Publicity & Advertisements 50,000 Non COVID Response 100,000 22021006 02101 Postages & Courier Services 64,050 Non COVID Response 100,000 14,050 139,241,422 **OVERHEAD COST TOTAL** 265,700,000 366,649,358 RECURRENT EXPENDITURE TOTAL 381,989,996 189,173,702 484,146,746

ADMIN CODE MDA: THE JUDICIARY 032605100100 Actual **Approved** Fund **Approved** Economic **COVID-Responsive Details of Expenditure** Expenditure Revised Estimates 2020 Code Code Jan - May 2020 or Not **Estimates 2020** 2 Ħ Ħ Ħ PERSONNEL COST 21 2101 SALARIES AND WAGES 210101 SALARIES AND WAGES 21010101 02101 BASIC SALARY 618,710,767 Non COVID Response 591,701,496 289,697,092 02101 Rent Subsidy Allowance 188,354,400 91,295,471 196,075,796 Non COVID Response 53,253,144 02101 Transport Allowance 25,846,697 55,457,933 Non COVID Response 02101 Utility Allowance 29,743,128 18,130,907 34,718,531 Non COVID Response 29,543,232 77,259,060 Non COVID Response 02101 Inducement Allowance Across MDAs 81,366,288 02101 Hazard Allowance Across MDAs 64,640,964 67,621,619 Non COVID Response 31,865,023 02101 Hazard Allowance 11,444,688 1,583,516 Non COVID Response 3,985,040 Non COVID Response 02101 Entertainment Allowance 3,861,840 1,814,883 13,330,042 29,454,799 Non COVID Response 02101 Domestic Staff Allowance 28,611,732 02101 Meal Subsidy 12,439,464 5,018,835 12,343,885 Non COVID Response 11,819,026 Non COVID Response 02101 Hardship Allowance 11,475,516 5,355,332 02101 Medical Allowance 11,413,860 5,308,701 11,744,805 Non COVID Response 14,619,396 02101 Research Journal Allowance 13,114,312 Non COVID Response 3,583,842 1,747,590 Non COVID Response 02101 Shift Duty Allowance 1,768,008 702,640 3,877,837 Non COVID Response 02101 Consolidated Allowance 3,773,808 1,746,252 02101 Furniture Allowance 16,556,280 9,077,746 17,869,035 Non COVID Response 02101 Judicial Allowance 319,974,048 131,585,615 319,019,665 Non COVID Response 67,914,007 144,922,075 Non COVID Response 02101 Outfit Allowance Across MDAs 138,860,496 1,857,970 5,136,384 Non COVID Response 02101 Personal Assistant Allowance 5,343,120 02101 Robe Allowance 18,464,844 7,976,290 18,629,852 Non COVID Response 101,000 Non COVID Response 02101 | Secretaria Allowance Non-Percentage 102,000 40,500 02101 Special Assistant Allowance 2,506,908 2,506,908 Non COVID Response 1,044,545 02101 Leave Transport Grant 0 02101 Promotion PERSONNEL COST TOTAL 742,735,623 1,647,699,435 1,610,275,428 2202 **OVERHEAD COST** TRAVEL& TRANSPORT - GENERAL 220201 22020102 02101 Local Travel & Transport - Others 20,000,000 6,223,638 23,755,138 Non COVID Response 22020103 | 02101 | International Travel - Training 0 0 0 22020104 02101 International Travel - Others

MDA: THE JUDICIARY ADMIN CODE 032605100100 Actual Approved Economic Fund **Approved COVID-Responsive Details of Expenditure** Expenditure Revised Estimates 2020 Code Code Jan - May 2020 Estimates 2020 or Not 2 ¥ # 220202 **UTILITIES - GENERAL** 2,000,000 1,000,000 Non COVID Response 22020201 02101 Electricity Charges 22020202 | 02101 | Telephone Charges 22020203 02101 Internet Access Charges 0 22020204 02101 Satilite Broadcasting Access Charges 0 220203 **MATERIALS & SUPPLIES - GENERAL** 33,787,650 Non COVID Response 22020301 02101 Office Stationeries/Computer Consumables 30,000,000 5,644,650 22020302 02101 Books 5,000,000 2,500,000 Non COVID Response 22020304 02101 Magazines & Periodicals 1,000,000 500,000 Non COVID Response 22020305 02101 Printing of Non Security Documents 8,000,000 8,205,000 Non COVID Response 3,421,000 22020309 02101 Uniforms & Other Clothing 1,500,000 Non COVID Response 3,000,000 220204 **MAINTENANCE SERVICES - GENERAL** 10,687,250 Non COVID Response 22020401 02101 Maintenance of Motor Vehicle/Transport Equipment 10,000,000 1,043,750 10,000,000 22020402 02101 Maintenance of Office/Government Quarters Furniture 11,147,400 Non COVID Response 1,177,400 22020403 02101 Maintenance of Office Building / Residential Otrs 10,000,000 2,223,825 11,209,500 Non COVID Response 22020405 02101 Maintenance of Plants/Generators 30,000,000 8,009,000 35,369,000 Non COVID Response 10,515,000 Non COVID Response 22020406 02101 other maintenance services 10,000,000 1,197,300 220205 TRAINING - GENERAL 22020501 02101 Local Training 14,629,008 Non COVID Response 10,000,000 220207 CONSULTING & PROFESSIONAL SERVICES - GEN 22020703 | 02101 | Legal Services 14,000,000 Non COVID Response 6,000,000 5,629,008 220210 MISCELLANEOUS EXPENSES GENERAL 22021001 | 02101 | Refreshment & Meals 10,000,000 2,905,000 11,930,000 Non COVID Response 22021002 02101 Honorarium & Sitting Allowance 5,000,000 4,662,000 14,202,000 Non COVID Response 22021003 02101 Publicity & Advertisements 130,000 115,000 150,000 Non COVID Response 22021004 02101 Medical Expenses Local 5,000,000 5,000,000 Non COVID Response 22021009 Sporting Activities 3,000,000 1,500,000 Non COVID Response 22021007 | 02101 | welfare packages 6,150,000 Non COVID Response 5,000,000 1,910,000 22021021 02101 Special Days/Celebrations 6,000,000 3,000,000 Non COVID Response **OVERHEAD COST TOTAL** 183,130,000 44,161,571 217,736,946 RECURRENT EXPENDITURE TOTAL 1,793,405,428 786,897,194 1,865,436,381

MDA: SHARIA COURT OF APPEAL ADMIN CODE 032605300100

ויוטאי		SHARIA COOK! OF AFFEAL	•	ADMIN CODE	032003300100	
Economic Code	Fund Code	Details of Expenditure	Approved Estimates 2020	Actual Expenditure Jan - May 2020	Approved Revised Estimates 2020	COVID-Responsive or Not
2			Ħ	N	Ħ	1
21		PERSONNEL COST				
2101		SALARIES AND WAGES				
210101	00101	SALARIES AND WAGES	202 124 004	176 672 655	404 705 455	
21010101		BASIC SALARY	392,124,984			Non COVID Response
		Rent Subsidy Allowance	145,572,864			Non COVID Response
		Transport Allowance	35,290,128			Non COVID Response
		Utility Allowance	24,283,980			Non COVID Response
		Inducement Allowance Across MDAs	44,717,184			Non COVID Response
		Clothing Allowance	331,428			Non COVID Response
		Hazard Allowance Across MDAs	35,948,664			Non COVID Response
		Hazard Allowance	22,150,152			Non COVID Response
		Entertainment Allowance	9,346,236			Non COVID Response
		Domestic Staff Allowance	51,765,864			Non COVID Response
		Meal Subsidy	5,723,844			Non COVID Response
		Hardship Allowance Non-Percentage	1,042,488			Non COVID Response
		Hardship Allowance	24,895,032			Non COVID Response
		Medical Allowance	18,522,288			Non COVID Response
		Research Journal Allowance	23,732,928			Non COVID Response
		Shift Duty Allowance	318,336			Non COVID Response
		Consolidated Allowance	3,070,020			Non COVID Response
		Furniture Allowance	15,669,264			Non COVID Response
		Judicial Allowance	199,165,932	80,890,103	188,081,821	Non COVID Response
		Outfit Allowance	76,767,828			Non COVID Response
		Personal Assistant Allowance	2,038,248	927,262	2,064,245	Non COVID Response
		Robe Allowance	23,249,136	9,787,666	23,317,877	Non COVID Response
		Secretaria Allowance Non-Percentage	186,000	75,000	184,500	Non COVID Response
	02101	Leave Transport Grant	0	0	J	
		PERSONNEL COST TOTAL	1,155,726,828	494,793,351	1,155,529,273	
2202		OVERHEAD COST				
220201		TRAVEL& TRANSPORT - GENERAL				
22020101	02101	Local Travel & Transport - Others	8,000,000	3,271,250	12,000,000	Non COVID Response
		International Travel - Training	0		0	·
		International Travel - Others	0		0	

SHARIA COURT OF APPEAL MDA: ADMIN CODE 032605300100 Actual **Approved** Economic Fund **Approved COVID-Responsive** Revised **Details of Expenditure** Expenditure Code Estimates 2020 Code Jan - May 2020 Estimates 2020 or Not 220202 **UTILITIES - GENERAL** 22020203 02101 Internet Access Charges 0 220203 **MATERIALS & SUPPLIES - GENERAL** 22020301 02101 Office Stationeries/Computer Consumables 2,283,500 Non COVID Response 2,000,000 353,750 22020302 02101 Books 22020303 02101 News papers 22020309 02101 Uniforms & Other Clothing 500,000 210,000 250,000 Non COVID Response 220204 **MAINTENANCE SERVICES - GENERAL** 22020401 02101 Maintenance of Motor Vehicle/Transport Equipment 4,778,700 Non COVID Response 2,000,000 873,700 22020402 02101 Maintenance of Office/Government Quarters Furniture 400,000 355,000 5,222,500 Non COVID Response 22020403 02101 Maintenance of Office Building / Residential Qtrs 4,000,000 1,183,000 6,063,000 Non COVID Response 22020404 02101 Maintenance of Office / IT Equipments 6,000,000 6,448,800 Non COVID Response 1,323,800 22020405 02101 Maintenance of Plants/Generators 3,477,500 Non COVID Response 3,000,000 777,500 220205 TRAINING - GENERAL 1,000,000 Non COVID Response 22020501 | 02101 | Local Training 3,000,000 3,000 22020502 02101 International Training 220206 OTHER SERVICE GENERAL 22020601 02101 Security Services 1,100,000 3,587,500 Non COVID Response 1,007,500 22020605 02101 Cleaning and Fumigation Services 1,750,000 Non COVID Response 1,200,000 300,000 220207 **CONSULTANCY & PROFESSIONAL SERVICES** 22020703 | 02101 | Legal Services 0 220208 FUEL AND LUBRICANT GENERAL 10,000,000 Non COVID Response 22020801 02101 Motor Vehicle Fuel Cost 7,000,000 6,931,500 22020802 02101 Other Transport Equipment Fuel Cost 13,000,000 Non COVID Response 22020803 02101 Plants/Generator Fuel Cost 8,000,000 220210 MISCELLANEOUS EXPENSES GENERAL 6,194,000 Non COVID Response 22021001 02101 Refreshment & Meals 4,000,000 2,792,050 22021002 02101 Honorarium & Sitting Allowance 1,515,300 Non COVID Response 1,000,000 235,000 22021006 02101 Postages & Courier Services 215,000 Non COVID Response 100,000 22021007 | 02101 | welfare packages 6,000,000 3,324,500 11,000,000 Non COVID Response 22021014 02101 Annual Budget Expenses Administration 1,850,000 Non COVID Response 57,300,000 22,941,550 **OVERHEAD COST TOTAL** 88,785,800 517,734,901 1,213,026,828 1,244,315,073 RECURRENT EXPENDITURE TOTAL

MINISTRY OF WOMEN AFFAIRS AND CHILD

MDA: DEVELOPMENT ADMIN CODE 051400100100

MDA:	DEVEL	OPMENI		ADMIN CODE	051400100100	1
Economic Code	Fund Code	Details of Expenditure	Approved Estimates 2020	Actual Expenditure Jan - May 2020	Approved Revised Estimates 2020	COVID-Responsive or Not
2			Ħ	N	Ħ	
21		PERSONNEL COST				
2101		SALARIES AND WAGES				
210101		SALARIES AND WAGES				
21010101	02101	Basic Salary	19,638,878	9,051,026	20,074,402	Non COVID Response
	02101	Meal Subsidy	84,856	27,424	79,664	Non COVID Response
	02101	Rent Subsidy	1,505,386	506,000	1,429,091	Non COVID Response
	02101	Transport Allowances	451,616	151,800	428,727	Non COVID Response
	02101	Utility Allowance	200,718	67,467	190,545	Non COVID Response
	02101	Furniture Allowances	333,620	106,656	313,381	Non COVID Response
	02101	Hardship Allowances	804,000	0	603,000	Non COVID Response
	02101	Leave Transport Grant	0	0	0	
	02101	Yearly Increment/Promotion	0		0	
		PERSONNEL COST TOTAL	23,019,074	9,910,372	23,118,810	
2202		OVERHEAD COST				
220201		TRAVEL& TRANSPORT - GENERAL				
22020102	02101	Local Travel & Transport - Others	30,000,000	5,594,500	15,000,000	Non COVID Response
220202		UTILITIES - GENERAL			0	
22020202	02101	Telephone Charges	0		0	
220203		MATERIALS & SUPPLIES - GENERAL			0	
22020301	02101	Office Stationeries/Computer Consumables	2,000,000	370,600	1,250,600	Non COVID Response
22020305	02101	Printing of Non Security Documents	500,000	0	250,000	Non COVID Response
22020307	02101	drugs/laboratory/medical supplies	0		0	
22020309	02101	Uniforms & Other Clothing	0		0	

MINISTRY OF WOMEN AFFAIRS AND CHILD

MDA: DEVELOPMENT ADMIN CODE 051400100100

MDA:	DEVEL	OPMENI		ADMIN CODE	051400100100	
Economic Code	Fund Code	Details of Expenditure	Approved Estimates 2020	Actual Expenditure Jan - May 2020	Approved Revised Estimates 2020	COVID-Responsive or Not
2			N	N	*	
220204		MAINTENANCE SERVICES - GENERAL				
22020401	02101	Maintenance of Motor Vehicle/Transport Equipment	5,000,000	1,461,000	4,201,500	
22020404	02101	Maintenance of Office / IT Equipments	300,000	33,000	150,000	Non COVID Response
22020406	02101	Other Maintenance Services	4,000,000	2,774,750	3,904,750	Non COVID Response
220205		TRAINING - GENERAL			0	
22020501	02101	Local Training	10,000,000	2,000,000	9,000,000	Non COVID Response
220206		OTHER SERVICES - GENERAL			0	
22020601	02101	Security Services	0		0	
220207		CONSULTING & PROFESSIONAL SERVICES - GEN			0	
22020703	02101	Legal Services	0		0	
22020706	02101	Surveying Services	0		0	
220210		MISCELLANEOUS EXPENSES GENERAL			0	
22021001	02101	Refreshment & Meals	0		500,000	Non COVID Response
22021002	02101	Honorarium & Sitting Allowance	300,000	221,250	1,221,250	Non COVID Response
22021003	02101	Publicity & Advertisements	1,300,000	0	650,000	Non COVID Response
22021006	02101	Postages & Courier Services	100,000	0	50,000	Non COVID Response
22021007	02101	Welfare Packages	30,000,000	16,521,250	76,732,250	Non COVID Response
22021021	02101	Special Days/Celebrations	50,000,000	20,413,000	40,000,000	Non COVID Response
220401		LOCAL GRANTS AND CONTRIBUTIONS			0	
22040109	02101	Grants to Communities/NGOs	0		0	
		OVERHEAD COST TOTAL	133,500,000	49,389,350	152,910,350	
		RECURRENT EXPENDITURE TOTAL	156,519,074	59,299,722	176,029,160	

MDA: MINISTRY OF EDUCATION ADMIN CODE 051700100100 Actual Approved Economic Fund Approved **COVID-Responsive Details of Expenditure** Expenditure Revised Code Code Estimates 2020 Jan - May 2020 Estimates 2020 or Not 2 Ħ Ħ Ħ 21 **PERSONNEL COST** 2101 SALARIES AND WAGES 210101 SALARIES AND WAGES 2,525,927,942 2,409,962,793 Non COVID Response 21010101 | 02101 | BASIC SALARY 1,033,582,187 38,349,314 Non COVID Response 02101 Meal Subsidy 38,843,643 15,319,905 743,729,406 Non COVID Response 02101 Rent Subsidy 743,576,487 309,116,090 02101 Trans. Allow. 223,310,616 92,827,494 223,348,385 Non COVID Response 02101 Utility Allow. 99,241,860 41,253,484 99,258,259 Non COVID Response 02101 Furniture Allow. 63,507,342 120,805,258 Non COVID Response 110,141,670 02101 Contract AAP 925,221 Non COVID Response 925,709 384,899 14,222,352 Non COVID Response 02101 Domestil 15,810,055 3,760,438 1,921,529 Non COVID Response 02101 Entertaiment 1,948,606 755,315 02101 Harzard 42,603,575 107,187,168 Non COVID Response 108,707,980 93,300 Non COVID Response 02101 | Secretretrial 32,500 98,400 02101 SEPIP Allowance 6,000,000 Non COVID Response 10,931,865 5,514,778 02101 SEPIP Rural 27,669,847 13,520,297 28,900,540 Non COVID Response 02101 TSS Allowance 541,799,159 214,009,229 535,121,651 Non COVID Response 02101 | Salary Top - up for psycho-social teachers 315,000 250,000 250,000 Non COVID Response 02101 YESSO Allowance 02101 Acadamic 02101 TP/SWIES Allowance 02101 Exams Supen 107,443,008 Non COVID Response 108,412,915 43,442,779 02101 Journal Research 51,531,677 Non COVID Response 51,759,228 21,127,822 02101 Shift Duty Allowance 105,253 Non COVID Response 85,018 41,489 02101 E-Government Allowance **PERSONNEL COST TOTAL** 4,609,505,999 1,901,049,622 4,489,155,115 2202 OVERHEAD COST TRAVEL& TRANSPORT - GENERAL 220201 22020102 | 02101 | Local Travel & Transport - Others 12,000,000 4,156,400 9,626,850 Non COVID Response 22020103 | 02101 | International Travel - Training **UTILITIES - GENERAL** 0 220202 22020202 | 02101 | Telephone Charges 22020205 | 02101 | Water Rates **MATERIALS & SUPPLIES - GENERAL** 220203 22020301 02101 Office Stationeries/Computer Consumables 3,800,000 3,775,780 5,079,780 Non COVID Response 22020304 02101 Magazines & Periodicals

MDA: **MINISTRY OF EDUCATION ADMIN CODE** 051700100100 Actual Approved Fund **Approved** Economic **COVID-Responsive Details of Expenditure** Expenditure Revised Estimates 2020 Code Code Jan - May 2020 **Estimates 2020** or Not Ħ 400,000 22020307 02101 Drugs & Medical Supplies 200,000 Non COVID Response 250,000 Non COVID Response 22020310 02101 Teaching Aid/Instruction Materials 500,000 22020305 02101 Printing of Non Security Documents 125,000,000 Non COVID Response 118,000,000 117,651,333 22020306 02101 Printing of Security Documents 250,000,000 Non COVID Response 500,000,000 49,133,696 220204 **MAINTENANCE SERVICES - GENERAL** 22020401 02101 Maintenance of Motor Vehicle/Transport Equipment 3,000,000 55,000 1,500,000 Non COVID Response 22020402 02101 Maintenance of Office/Government Ouarters Furniture 22020403 02101 Maintenance of Office Building / Residential Otrs 22020404 02101 Maintenance of Office / IT Equipments 22020405 02101 Maintenance of Plants/Generators 22020406 02101 Other Maintenance Services 220205 TRAINING - GENERAL 22020501 02101 Local Training 50,000,000 Non COVID Response 100,000,000 OTHER SERVICES - GENERAL 220206 22020601 02101 Security Services 10,000,000 Non COVID Response 20,000,000 22020605 02101 Cleaning & Fumigation Services 220207 **CONSULTING & PROFESSIONAL SERVICES - GEN** 22020701 02101 financial consulting 220208 Fuel & Lubricants - General 1,208,130 Non COVID Response 22020801 02101 Motor Vehicle fuel Cost 1,500,000 605,480 22020803 | 02101 | plant / generator fuel cost 1,000,000 290,250 500,000 Non COVID Response 220210 MISCELLANEOUS EXPENSES GENERAL 22021001 02101 Refreshment & Meals 22021002 02101 Honorarium & Sitting Allowance 1,200,000 50,000 650,000 Non COVID Response 22021003 02101 Publicity & Advertisements 22021006 | 02101 | Postages & Courier Services 22021007 02101 Welfare Packages (COVID 19 Response) 250,000,000 COVID Response 24,000,000 23,503,750 22021009 02101 Sporting Activities 1,600,000 Non COVID Response 3,000,000 100,000 SUBSIDY TO GOVT OWNED COMPANIES & 220501 22050102 02101 Meal Subsidy to Government Schools 315,000,000 Non COVID Response 650,000,000 127,609,492 220401 LOCAL GRANTS AND CONTRIBUTIONS 22040109 02101 Grants to Communities/NGOs 1,438,400,000 1,020,614,760 326,931,182 **OVERHEAD COST TOTAL** 5,509,769,875 RECURRENT EXPENDITURE TOTAL 6,047,905,999 2,227,980,804

MDA: STATE UNIVERSAL BASIC EDUCATION ADMIN CODE 051700300100 Actual **Approved** Economic Fund **Approved COVID-Responsive** Revised **Details of Expenditure Expenditure** Estimates 2020 Code Code Jan - May 2020 or Not **Estimates 2020** # Ħ 21 PERSONNEL COST 2101 SALARIES AND WAGES 210101 SALARIES AND WAGES 21010101 | 02101 | Basic Salary 61,035,086 57,524,277 Non COVID Response 25,213,715 5,665,398 433,208 02101 Meal Subsidy 4,467,913 Non COVID Response 19,688,698 Non COVID Response 02101 Rent Subsidy 21,930,570 6,896,419 02101 Transport Allowance 9,513,091 8,093,089 Non COVID Response 2,104,435 02101 Utility Allowance 6,639,048 912,442 5,404,922 Non COVID Response 02101 Furniture Allowance 6,301,535 1,010,923 5,231,151 Non COVID Response 13,434,693 10,549,962 Non COVID Response 02101 Harzard Allowance 1,017,248 PERSONNEL COST TOTAL 124,519,421 37,588,390 110,960,013 2202 **OVERHEAD COST** TRAVEL& TRANSPORT - GENERAL 220201 22020101 | 02101 | Local Travel & Transport - Training 3,000,000 1,306,044 3,306,044 Non COVID Response 22020102 | 02101 | Local Travel & Transport - Others 5,000,000 4,304,816 10,000,000 Non COVID Response 220202 **UTILITIES - GENERAL** 22020201 02101 Electricity Charges 500,000 250,000 Non COVID Response 22020202 02101 Telephone Charges 0 0 22020203 02101 Internet Access Charges 22020204 02101 Satellite Broadcasting Access Charges 22020205 | 02101 | Water Rates 200,000 100,000 Non COVID Response 22020208 | 02101 | Software Charges/License Renewal 2,000,000 Non COVID Response 1,790,000 160,000 MATERIALS & SUPPLIES - GENERAL 220203 18,979,800 Non COVID Response 22020301 02101 Office Stationeries/Computer Consumables 20,000,000 8,394,800 22020303 02101 Newspapers 150,000 Non COVID Response 22020304 02101 Magazines and Periodicals 83,000 233,000 Non COVID Response 100,000 22020305 02101 Printing of Non Security Documents 24,852,500 Non COVID Response 30,000,000 8,402,500 22020309 02101 Uniforms and Other Clothings 100,000 50,000 100,000 Non COVID Response 22020310 02101 Teaching Aid/Instruction Materials 11,200,000 16,421,500 Non COVID Response 11,151,500

5,000,000

200,000

2,907,850

100,000

50,000,000 Non COVID Response

10,000,000 Non COVID Response

1,600,000 Non COVID Response

22020311 02101 Food Stuff/Catering Materials Supplies

220204

MAINTENANCE SERVICES - GENERAL

22020401 02101 Maintenance of Motor Vehicle/Transport Equipment

22020402 02101 Maintenance of Office/Government Quarters Furniture

MDA: STATE UNIVERSAL BASIC EDUCATION ADMIN CODE 051700300100 Actual **Approved** Economic Fund **Approved COVID-Responsive Details of Expenditure** Expenditure Revised Code Code **Estimates 2020** Jan - May 2020 Estimates 2020 or Not 2 # # # 7,500,000 Non COVID Response 22020404 02101 Maintenance of Office / IT Equipments 22020405 02101 Maintenance of Plants/Generators 3,000,000 2,353,200 Non COVID Response 495,000 10,000,000 Non COVID Response 22020406 02101 Other Maintenance Services 2,000,000 1,020,000 220205 TRAINING - GENERAL 22020501 02101 Local Training 5,000,000 3,000,000 Non COVID Response 220207 CONSULTING & PROFESSIONAL SERVICES - GEN 22020701 02101 Financial Consulting 0 15,000,000 Non COVID Response 22020702 02101 Information Technology Consulting 3,000,000 Non COVID Response 0 220208 FUEL & LUBRICANTS - GENERAL 22020801 02101 Motor Vehicle fuel Cost 10,000,000 Non COVID Response 5,400,000 5,337,511 22020803 | 02101 | Plant / Generator Fuel Cost 3,500,000 Non COVID Response 2,000,000 1,629,218 220209 FINANCIAL CHARGES - GENERAL 22020901 | 02101 | Bank Charges (Other Than Interest) 800,000 Non COVID Response 500,000 800,000 Non COVID Response 22020902 | 02101 | Insurance Premium 0 220210 MISCELLANEOUS EXPENSES GENERAL 22021001 | 02101 | Refreshment & Meals 8,200,000 7,950,150 15,000,000 Non COVID Response 22021002 02101 Honorarium & Sitting Allowance 14,000,000 Non COVID Response 6,300,000 6,075,480 2,000,000 1,950,625 22021003 02101 Publicity & Advertisements 4,950,625 Non COVID Response 22021004 02101 medical expenses-local (Students - NHIS) 1,000,000 Non COVID Response 22021007 02101 Welfare Packages 2,000,000 5,000,000 Non COVID Response 1,518,000 22021009 02101 Sporting Activities 2,000,000 2,500,000 Non COVID Response 22021014 02101 Annual Budget Expenses and Administration 1,200,000 Non COVID Response 22021018 02101 Gender (GEP) 0 5,000,000 Non COVID Response 13,000,000 Non COVID Response 22050102 02101 Meal Subsidy to Government Schools 2204 **GRANTS AND CONTRIBUTIONS GENERAL** 220401 LOCAL GRANTS AND CONTRIBUTIONS 22040109 02101 Grants to Communities/NGOs **OVERHEAD COST TOTAL** 115,490,000 62,836,494 255,596,669 **RECURRENT EXPENDITURE TOTAL** 240,009,421 366,556,682 100,424,884

AGENCY FOR NOMADIC EDUCATION MDA: ADMIN CODE 051701100100

ITIDA.		AGENCY FOR NOMADIC EDUCATION	1	ADMIN CODE	031701100100	1
Economic Code	Fund Code	Details of Expenditure	Approved Estimates 2020	Actual Expenditure Jan - May 2020	Approved Revised Estimates 2020	COVID-Responsive or Not
2			N	N	N	1
21		PERSONNEL COST				
2101		SALARIES AND WAGES				
210101		SALARIES AND WAGES				
21010101	02101	Basic Salary	126,184,970	52,205,783	125,939,293	Non COVID Response
	02101		37,855,516	15,661,739	37,781,809	Non COVID Response
	02101	Meal Subsidy	4,926,712	970,515	4,278,699	Non COVID Response
	02101	Transport Allow	11,264,731	4,698,520	11,265,599	Non COVID Response
		Utility Allow.	4,807,213	2,088,232	4,857,433	Non COVID Response
		TSS Allow.	32,928,600	13,491,240		Non COVID Response
	02101	Furniture	8,804,312	3,654,409	8,794,276	Non COVID Response
		Leave Transport Grant	0	0	0	
	02101	Yearly Increament/Promotion	0	0	0	
		PERSONNEL COST TOTAL	226,772,054	92,770,439	225,708,303	
2202		OVERHEAD COST				
220201		TRAVEL& TRANSPORT - GENERAL				
22020102	02101	Local Travel & Transport - Others	1,000,000	9,500	1,009,500	Non COVID Response
220202		UTILITIES - GENERAL			0	
22020201	02101	Electricity Charges			0	
22020205	02101	Water Rates			0	
22020206	2101	Sewerage Charges			0	
220203		MATERIALS & SUPPLIES - GENERAL			0	
22020301	02101	Office Stationeries/Computer Consumables	300,000	5,000	505,000	Non COVID Response
		Magazines & Periodicals	0	,	0	·
		Printing of Non Security Documents	0		0	
		Printing of Security Documents	0		0	
		Uniforms & Other Clothing	0		0	
		Teaching Aid/Instruction Materials	1,000,000		1,000,000	Non COVID Response
220204		MAINTENANCE SERVICES - GENERAL	_,,,,,,,,		0	
	02101	Maintenance of Motor Vehicle/Transport Equipment	1,000,000		500.000	Non COVID Response
		Maintenance of Office/Government Quarters Furniture	0		0	30.122
		Maintenance of Office Building / Residential Qtrs	0		0	
		Maintenance of Office / IT Equipments	n		l	
		Maintenance of Plants/Generators	n		l	
		Other Maintenance Services	500,000	136,000	556 000	Non COVID Response
22020400	02101	Other maniferiance Services	300,000	130,000	330,000	Tigoti conto kesponse

MDA: **ADMIN CODE** 051701100100 AGENCY FOR NOMADIC EDUCATION Actual Approved **Economic** Fund Approved **Details of Expenditure COVID-Responsive** Revised Expenditure **Estimates 2020** Code Code Jan - May 2020 Estimates 2020 or Not Ħ 2 Ħ Ħ 220205 TRAINING - GENERAL 22020501 | 02101 | Local Training 1,000,000 500,000 Non COVID Response 220206 OTHER SERVICES - GENERAL 22020601 02101 Security Services 0 220208 FUEL & LUBRICANTS - GENERAL 22020801 02101 Motor Vehicle fuel Cost 200,000 708,000 Non COVID Response 13,000 22020803 | 02101 | Plant / Generator Fuel Cost 205,000 Non COVID Response 600,000 10,000 220209 FINANCIAL CHARGES - GENERAL 22020901 | 02101 | Bank Charges (Other Than Interest) 200,000 100,000 Non COVID Response 220210 MISCELLANEOUS EXPENSES GENERAL 22021001 02101 Refreshment & Meals 500,000 15,500 505,500 Non COVID Response 22021002 02101 Honorarium & Sitting Allowance 9,000 1,009,000 Non COVID Response 1,000,000 22021003 02101 Publicity & Advertisements 500,000 Non COVID Response 500,000 22021007 02101 Welfare Packages 1,000,000 1,200,000 Non COVID Response 22021009 02101 Sporting Activities 0 220401 LOCAL GRANTS AND CONTRIBUTIONS 22040109 02101 Grants to Communities/NGOs **OVERHEAD COST TOTAL** 8,298,000 8,800,000 198,000 RECURRENT EXPENDITURE TOTAL 235,572,054 92,968,439 234,006,303

MDA: SPECIAL SCHOOLS MANAGEMENT BOARD ADMIN CODE 051706500100 Actual **Approved** Economic Fund **Approved COVID-Responsive** Revised **Details of Expenditure** Expenditure Code Code **Estimates 2020** Jan - May 2020 Estimates 2020 or Not 2 Ħ Ħ Ħ 21 PERSONNEL COST 2101 SALARIES AND WAGES 210101 SALARIES AND WAGES 21010101 02101 BASIC SALARY 205,717,452 90,224,984 208,629,747 Non COVID Response 02101 MEALS SUB 2,978,408 1,239,393 2,978,179 Non COVID Response 02101 RENTS S 61,512,625 26,842,867 62,258,036 Non COVID Response 02101 TRANSPORT ALLOWANCE 8,050,563 18,775,222 Non COVID Response 18,587,265 8,289,731 3,577,548 8,365,606 Non COVID Response 02101 UTILITY 02101 TSS 44,678,788 Non COVID Response 45,990,952 16,955,324 02101 JOUR, ALLOWANCE 1,638,763 4,244,108 4,168,141 Non COVID Response 02101 EXAMS ALLOWANCE 8,359,457 Non COVID Response 8,461,739 3,351,726 12,170,773 Non COVID Response 02101 FURNITURE 12,280,806 4,927,989 02101 SEPTP ALLOWANCE 259,437 237,578 500,000 Non COVID Response 8,249,573 Non COVID Response 02101 HAZARD ALLW 8,351,290 3,445,662 02101 ENTER ALLOWANCE 266,640 103,290 262,570 Non COVID Response 02101 DOMESTALLW 1,007,952 3,721,671 3,411,532 Non COVID Response 02101 LTG **PERSONNEL COST TOTAL** 380,662,123 161,603,640 382,807,623 2202 **OVERHEAD COST** 220201 TRAVEL& TRANSPORT - GENERAL 22020102 02101 Local Travel & Transport - Others 2,805,637 Non COVID Response 4,000,000 989,640 220202 **UTILITIES - GENERAL** 22020202 02101 Telephone Charges 0 22020205 02101 Water Rates 0 220203 **MATERIALS & SUPPLIES - GENERAL** 22020301 02101 Office Stationeries/Computer Consumables 4,000,000 890,631 2,731,000 Non COVID Response 22020305 02101 Printing of Non Security Documents 2,000,000 1,000,000 Non COVID Response 22020306 02101 Printing of Security Documents 10,000,000 3,689,685 7,545,000 Non COVID Response 22020307 02101 Drugs & Medical Supplies 500,000 Non COVID Response 1,000,000 22020310 02101 Teaching Aid/Instruction Materials 3,000,000 1,031,300 1,931,300 Non COVID Response

MDA: SPECIAL SCHOOLS MANAGEMENT BOARD ADMIN CODE 051706500100

MDA:		SPECIAL SCHOOLS MANAGEMENT BOARD		ADMIN CODE	051706500100	T
Economic Code	Fund Code	Details of Expenditure	Approved Estimates 2020	Actual Expenditure Jan - May 2020	Approved Revised Estimates 2020	COVID-Responsive or Not
2			N	N	N	
220204		MAINTENANCE SERVICES - GENERAL				
22020401	02101	Maintenance of Motor Vehicle/Transport Equipment	1,000,000	392,000	892,000	Non COVID Response
22020402	02101	Maintenance of Office/Government Quarters Furniture	2,000,000	593,750	1,498,750	Non COVID Response
22020404	02101	Maintenance of Office / IT Equipments	500,000	70,500	320,500	Non COVID Response
22020405	02101	Maintenance of Plants/Generators	1,000,000	250,000	500,000	Non COVID Response
		Other Maintenance Services	500,000	74,000	324,000	Non COVID Response
220205		TRAINING - GENERAL			0	
22020501	02101	Local Training	1,000,000		500,000	Non COVID Response
220206		OTHER SERVICES - GENERAL			0	
22020601	02101	security services	1,000,000	144,000	500,000	Non COVID Response
22020605	02101	Cleaning & Fumigation Services	1,500,000	83,650	793,850	Non COVID Response
<i>220207</i>		CONSULTING AND PROFESSIONAL SERVICE GEN			0	
22020703	02101	Legal Services	300,000		150,000	Non COVID Response
220208		FUEL AND LUBRICANTS GENERAL			0	
22020801	02101	Motor Vehicle Fuel Cost	1,000,000		500,000	Non COVID Response
220209		FINANCIAL CHARGES GENERAL			0	
	02101	Bank Charges (Other than Interest)	500,000		250,000	Non COVID Response
220210		MISCELLANEOUS EXPENSES GENERAL			0	
		Refreshment and Meals	500,000	·	· ·	Non COVID Response
		Honorarium & Sitting Allowance	1,500,000	·	· ·	Non COVID Response
		Publicity and Advertisement	500,000			Non COVID Response
		Welfare Packages	3,000,000			Non COVID Response
22021009	02101	Sporting Activitiess	400,000	0	200,000	Non COVID Response
		SUBSIDY TO GOVT OWNED COMPANIES &			_	
220501	00404	PARASTATALS	100 000 000	60.664.67	0	
22050102	02101	Meal Subsidy to Government Schools	100,000,000		, ,	Non COVID Response
		OVERHEAD COST TOTAL	140,200,000	, ,	•	•
		RECURRENT EXPENDITURE TOTAL	520,862,123	269,992,455	506,564,721	

MDA: **TEACHERS' SERVICE COMMISSION** ADMIN CODE 051705400100 Actual **Approved** Economic Fund **Approved COVID-Responsive Details of Expenditure Expenditure** Revised Code Estimates 2020 Code Jan - May 2020 Estimates 2020 or Not Ħ Ħ 2 Ħ 21 PERSONNEL COST 2101 SALARIES AND WAGES 210101 SALARIES AND WAGES 21010101 02101 Basic Salary 7,618,272 3,815,437 8,030,493 Non COVID Response 02101 Rent Subsidy Allowance 2,285,484 2,403,022 Non COVID Response 1,138,503 02101 Transport Allowance 685,644 341,551 720,906 Non COVID Response 02101 Utility Allowance 304,728 151,800 320,401 Non COVID Response 02101 Meal Subsidy 163,596 65,826 162,377 Non COVID Response 02101 Shift Duty Allowance Across MDAs 10,224 4,258 10,223 Non COVID Response 02101 Furniture Allowance 314,916 136,210 319,336 Non COVID Response 02101 | Secretarial Allowance Non-Percentage 12,000 5,000 12,000 Non COVID Response 02101 Leave Grant 0 02101 Promotion **PERSONNEL COST TOTAL** 11,394,864 5,658,585 11,978,756 2202 **OVERHEAD COST** 220201 TRAVEL& TRANSPORT - GENERAL 22020101 | 02101 | local travel & transport: training 1,500,000 750,000 Non COVID Response 22020102 02101 Local Travel & Transport - Others 3,000,000 1,500,000 Non COVID Response 220202 **UTILITIES - GENERAL** 22020201 02101 Electricity Charges 150,000 Non COVID Response 300,000 **MATERIALS & SUPPLIES - GENERAL** 220203 1,505,000 Non COVID Response 22020301 02101 Office Stationeries/Computer Consumables 3,000,000 560,000 22020303 | 02101 | newspapers 400,000 59,150 239,150 Non COVID Response 22020305 02101 Printing of Non Security Documents 1,500,000 Non COVID Response 3,000,000 22020309 02101 uniforms & other clothing 220204 MAINTENANCE SERVICES - GENERAL 22020401 02101 Maintenance of Motor Vehicle/Transport Equipment 1,900,000 989,000 Non COVID Response 22020402 02101 Maintenance of Office/Government Quarters Furniture 3,000,000 99,000 1,541,550 Non COVID Response 22020403 02101 Maintenance of Office Building / Residential Otrs 250,000 Non COVID Response 41,550 500,000 22020404 02101 Maintenance of Office / IT Equipments 3,000,000 253,000 1,500,000 Non COVID Response 22020405 02101 Maintenance of Plants/Generators 350,000 Non COVID Response 35,000 700,000

MDA: **TEACHERS' SERVICE COMMISSION ADMIN CODE** 051705400100 Actual **Approved** Economic Fund **Approved COVID-Responsive Details of Expenditure** Expenditure Revised Code **Estimates 2020** Code Jan - May 2020 or Not Estimates 2020 Ħ 2 Ħ Ħ 220205 TRAINING - GENERAL 22020501 | 02101 | Local Training 9,150,000 4,575,000 Non COVID Response 220206 OTHER SERVICES - GENERAL 22020601 | 02101 | security services 150,000 Non COVID Response 300,000 220208 FUEL & LUBRICANTS - GENERAL 22020801 02101 Motor Vehicle fuel Cost 2,000,000 1,000,000 Non COVID Response 50,000 22020803 02101 Plant / Generator Fuel Cost 44,200 264,200 Non COVID Response 500,000 220210 MISCELLANEOUS EXPENSES GENERAL 22021001 | 02101 | Refreshment & Meals 1,775,000 Non COVID Response 3,000,000 1,022,000 22021002 02101 Honorarium & Sitting Allowance 5,190,000 Non COVID Response 7,000,000 2,035,000 22021003 | 02101 | Publicity & Advertisements 225,000 Non COVID Response 450,000 22021006 02101 Postages & Courier Services 25,000 Non COVID Response 50,000 22021007 02101 Welfare Packages 1,050,000 Non COVID Response 2,000,000 50,000 22021011 02101 Recruitment and Appointment (service wide) 1,500,000 Non COVID Response 3,000,000 **OVERHEAD COST TOTAL** 4,248,900 47,750,000 26,028,900 RECURRENT EXPENDITURE TOTAL 59,144,864 9,907,485 38,007,656

MDA: BAUCHI STATE SCHOLARSHIP BOARD ADMIN CODE 051705600100

MDA:		BAUCHI STATE SCHOLARSHIP BOARD		ADMIN CODE	051/05600100	1
Economic Code	Fund Code	Details of Expenditure	Approved Estimates 2020	Actual Expenditure Jan - May 2020	Approved Revised Estimates 2020	COVID-Responsive or Not
2			N	N	N	
21		PERSONNEL COST				
2101		SALARIES AND WAGES				
210101		SALARIES AND WAGES				
21010101	02101	Basic Salary				
	02101	Meal Subsidy	3,600,000	2,304,286	6,449,328	Non COVID Response
	02101	Rent Subsidy	1,200,000	629,823	720,177	Non COVID Response
	02101	Trans. Allow.	2,113,450	864,107	2,103,552	Non COVID Response
	02101	Utility Allow.	635,834	259,232	632,415	Non COVID Response
	02101	Examination supllement	274,191	115,214	274,772	Non COVID Response
	02101	Furniture Allow.	379,325	0	370,485	Non COVID Response
	02101	Leave Transport Grant	0	0	0	
	02101	Yearly Increment/Promotion	0	0	0	
		PERSONNEL COST TOTAL	8,202,800	4,172,663	10,550,728	
2202		OVERHEAD COST				
220201		TRAVEL& TRANSPORT - GENERAL				
		Local Travel & Transport - Training	3,000,000			Non COVID Response
		Local Travel & Transport - Others	1,000,000		500,000	Non COVID Response
220202		UTILITIES - GENERAL			0	
		Electricity Charges	0		0	
		Telephone Charges	0		0	
		Internet Access Charges	500,000		250,000	Non COVID Response
		Water Rates	0		0	
	02101	software charges/ license renewal	0		0	
220203		MATERIALS & SUPPLIES - GENERAL			0	
		Office Stationeries/Computer Consumables	1,000,000	22,000	522,000	Non COVID Response
		Newspapers	0	0	0	
22020305	02101	Printing of Non Security Documents	1,000,000	20,000	520,000	Non COVID Response

MDA: **BAUCHI STATE SCHOLARSHIP BOARD** ADMIN CODE 051705600100 Actual **Approved** Economic Fund **Approved COVID-Responsive Details of Expenditure** Expenditure Revised Code Code **Estimates 2020** Jan - May 2020 Estimates 2020 or Not 2 Ħ Ħ Ħ 220204 **MAINTENANCE SERVICES - GENERAL** 22020401 | 02101 | Maintenance of Motor Vehicle/Transport Equipment 2,000,000 1,000,000 Non COVID Response 22020402 02101 Maintenance of Office/Government Quarters Furniture 22020403 02101 Maintenance of office building / Residential atrs 22020404 02101 Maintenance of Office / IT Equipments 500,000 250,000 Non COVID Response 22020405 02101 maintenance of plants/generators 300,000 150,000 Non COVID Response 220205 TRAINING - GENERAL 22020501 | 02101 | Local Training 170,000,000 85,000,000 Non COVID Response 220206 OTHER SERVICES - GENERAL 22020601 | 02101 | Security Services 500,000 250,000 Non COVID Response 220207 CONSULTING & PROFESSIONAL SERVICES - GEN 22020701 02101 Financial Consulting 3,730,650 Non COVID Response 220208 FUEL & LUBRICANTS - GENERAL 500,000 Non COVID Response 22020801 02101 Motor Vehicle fuel Cost 1,000,000 02101 plant / generator fuel cost 250,000 Non COVID Response 22020802 500,000 66,000 220210 MISCELLANEOUS EXPENSES GENERAL 366,000 Non COVID Response 22021001 02101 Refreshment & Meals 500,000 116,000 22021002 02101 Honorarium & Sitting Allowance 542,000 Non COVID Response 1,000,000 42,000 22021003 02101 Publicity & Advertisements 700,000 350,000 Non COVID Response 22021006 02101 postages & courier services 22021007 02101 welfare packages 500,000 250,000 Non COVID Response 22021020 02101 Foreign Scholarship Scheme 100,000,000 50,000,000 Non COVID Response 220401 LOCAL GRANTS AND CONTRIBUTIONS 22040109 02101 Grants to Communities/NGOs **OVERHEAD COST TOTAL** 145,930,650 284,000,000 266,000 RECURRENT EXPENDITURE TOTAL 292,202,800 4,438,663 156,481,378

MDA: **BAUCHI STATE UNIVERSITY** ADMIN CODE 051702100100 Actual **Approved** Economic Fund **Approved COVID-Responsive Details of Expenditure** Expenditure Revised Estimates 2020 Code Code or Not Jan - May 2020 Estimates 2020 Ħ 21 PERSONNEL COST 2101 SALARIES AND WAGES 210101 SALARIES AND WAGES 21010101 | 02101 | Consolidated Salary 987,543,600 204,624,196 901,012,104 Non COVID Response 02101 Hazard Allow. 65,835,000 Non COVID Response 87,780,000 02101 Responsibility Allow. 27,723,997 20,792,998 Non COVID Response 02101 Other Visiting Allowance 400,000 300,000 Non COVID Response 02101 Warddrobe Allow. 11,400,000 8,550,000 Non COVID Response 02101 | Salary Increase 0 02101 | Yearly Increament/Promotions **PERSONNEL COST TOTAL** 1,114,847,597 204,624,196 996,490,102 2202 **OVERHEAD COST** 220201 TRAVEL& TRANSPORT - GENERAL 22020101 02101 local travel & transport: training 3,912,500 1,956,250 Non COVID Response 1,624,861 Non COVID Response 22020102 02101 Local Travel & Transport - Others 3,249,722 220202 **UTILITIES - GENERAL** 22020201 02101 Electricity Charges 2,580,000 1,290,000 Non COVID Response 22020202 02101 Telephone Charges 2,400,000 Non COVID Response 860,000 22020205 02101 Water Rates 0 220203 **MATERIALS & SUPPLIES - GENERAL** 22020301 02101 Office Stationeries/Computer Consumables 3,225,000 1,612,500 Non COVID Response 22020304 02101 Magazines & Periodicals 322,500 Non COVID Response 645,000 22020305 02101 Printing of Non Security Documents 1,075,000 Non COVID Response 2,150,000 22020306 02101 Printing of security documents 806,250 Non COVID Response 1,612,500 22020307 | 02101 | Drugs/laboratory/medical supplies 12,500,000 6,250,000 Non COVID Response 22020309 02101 Uniforms & Other Clothing 2,580,000 Non COVID Response 5,160,000 22020308 02101 Field & camping materials supplies 215,000 107,500 Non COVID Response 220204 MAINTENANCE SERVICES - GENERAL 2,150,000 Non COVID Response 22020401 02101 Maintenance of Motor Vehicle/Transport Equipment 4,300,000 22020402 | 02101 | Maintenance of office furniture 1,677,000 838,500 Non COVID Response 22020403 02101 Maintenance of Office Building / Residential Otrs 578,350 Non COVID Response 1,156,700 22020404 | 02101 | Maintenance of Office / IT Equipments 430,000 215,000 Non COVID Response 22020405 02101 Maintenance of plants/generators 2,795,000 1,397,500 Non COVID Response 22020406 02101 Other Maintenance Services 741,750 Non COVID Response 1,483,500

MDA:		BAUCHI STATE UNIVERSITY	ADMIN CODE	051702100100	T	
Economic Code	Fund Code	Details of Expenditure	Approved Estimates 2020	Actual Expenditure Jan - May 2020	Approved Revised Estimates 2020	COVID-Responsive or Not
2			Ħ	Ħ	N	7
220205		TRAINING - GENERAL				
		Local Training	5,379,300			Non COVID Response
22020502	02101	International training	8,320,000		1,624,861	Non COVID Response
220206		OTHER SERVICES - GENERAL			0	
		Security services	1,079,300		1,290,000	Non COVID Response
		Residential rent	1,500,000		2,400,000	Non COVID Response
		Security vote (including operations)	0		0	
		Cleaning & Fumigation Services	3,120,000		0	
<i>220207</i>		CONSULTING & PROFESSIONAL SERVICES - GEN				Non COVID Response
		Financial Consulting	4,870,000			Non COVID Response
		Information technology consulting	1,935,000		1,075,000	Non COVID Response
		Legal Services	1,709,500		806,250	Non COVID Response
220208		FUEL & LUBRICANTS - GENERAL				Non COVID Response
		Motor Vehicle fuel Cost	5,160,000			Non COVID Response
		Plant / Generator Fuel Cost	15,000,000		107,500	Non COVID Response
220209		FINANCIAL CHARGES - GENERAL			0	
22020901	02101	Bank Charges (Other Than Interest)	2,012,000		2,150,000	Non COVID Response
		Insurance Premium	1,935,000		838,500	Non COVID Response
220210		MISCELLANEOUS EXPENSES GENERAL				Non COVID Response
		Refreshments and Meals	3,225,000			Non COVID Response
22021002	02101	Honorarium & Sitting Allowance	9,536,000			Non COVID Response
		Publicity & Advertisements	3,870,000			Non COVID Response
		Medical Expenses	3,067,405			Non COVID Response
		Postages & Courier Services	1,250,440			Non COVID Response
		Welfare Packages	2,687,500		1,343,750	Non COVID Response
		Subscription to Professional Bodies	860,000			Non COVID Response
		Sporting Activities	1,849,000			Non COVID Response
		direct teaching & laboratory cost	19,349,253			Non COVID Response
		Accreditation Expenses	5,000,000		2,500,000	Non COVID Response
220401		LOCAL GRANTS AND CONTRIBUTIONS			0	
22040109	02101	Grants to Communities/NGOs	2,000,000			Non COVID Response
		OVERHEAD COST TOTAL	152,666,620		/ /	
		RECURRENT EXPENDITURE TOTAL	1,267,514,217	204,624,196	1,070,413,823	

MDA: AMINU SALEH COLLEGE OF EDUCATION, AZARE ADMIN CODE 051706600100

MDA		AMINO SALEH COLLEGE OF EDUCATION, AZARE		ADMIN CODE	031700000100	
Economic Code	Fund Code	Details of Expenditure	Approved Estimates 2020	Actual Expenditure Jan - May 2020	Approved Revised Estimates 2020	COVID-Responsive or Not
2			Ħ	Ħ	Ħ	
21		PERSONNEL COST				
2101 210101		SALARIES AND WAGES				
	02101	SALARIES AND WAGES SALARY (BASIC SAALRY)	1,458,854,670	617,594,698	1 415 484 303	Non COVID Response
21010101		Call duty allowance	452,140			Non COVID Response
		Contract addition allowance	456,180			Non COVID Response
		Field visit allowance	23,102,955		23,519,096	Non COVID Response
		Project allowance	23,102,955			Non COVID Response
		Rent subsidy	317,032,575			Non COVID Response
		Shift duty allowance Teaching Practice/SIWES	3,099,880 46,233,510			Non COVID Response
	02101	PERSONNEL COST TOTAL	1,872,334,865	794,137,489	1,831,920,098	Non COVID Response
2202		OVERHEAD COST	1/07 2/33 4/003	754,157,465	1/031/320/030	
220201		TRAVEL& TRANSPORT - GENERAL				
	02101	Local Travel & Transport - Others	20,000,000	27,375	10,000,000	Non COVID Response
220202		UTILITIES - GENERAL	20,000,000	2,7575	0	Non covid responde
		Electricity Charges	525,000		262,500	Non COVID Response
		Water rates	3,000,000			Non COVID Response
220203		MATERIALS & SUPPLIES - GENERAL			0	
22020301	02101	Office Stationeries/Computer Consumables	16,000,000		8,000,000	Non COVID Response
		Newspapers	1,800,000			Non COVID Response
		Printing of non security documents	20,000,000			Non COVID Response
		Printing of security documents	500,000			Non COVID Response
		Drugs/laboratory/medical supplies	18,000,000		-	Non COVID Response
		Uniforms & other clothing	4,000,000	1		Non COVID Response
		Teaching aids / instruction materials	10,000,000			Non COVID Response
220204		MAINTENANCE SERVICES - GENERAL	, ,		0	·
		Maintenance of Motor Vehicle/Transport Equipment	4,500,000		2,250,000	Non COVID Response
		Maintenance of office furniture	3,000,000			Non COVID Response
22020403	02101	Maintenance of Office Building / Residential Qtrs	12,500,000			Non COVID Response
		maintenance of office / it equipments	6,000,000			Non COVID Response
		maintenance of plants/generators	5,000,000			Non COVID Response
		Other Maintenance Services	5,000,000			Non COVID Response

MDA: AMINU SALEH COLLEGE OF EDUCATION, AZARE ADMIN CODE 051706600100

MDA:		AMINU SALEH COLLEGE OF EDUCATION, AZARE		ADMIN CODE	051/06600100	
Economic Code	Fund Code	Details of Expenditure	Approved Estimates 2020	Actual Expenditure Jan - May 2020	Approved Revised Estimates 2020	COVID-Responsive or Not
2			N	N	N	
220205		TRAINING - GENERAL				
22020501	02101	Local Training	10,000,000		5,000,000	Non COVID Response
220207		CONSULTING & PROFESSIONAL SERVICES - GEN			0	
22020701	02101	Financial Consulting	0		0	
22020703	02101	Legal Services	200,000		100,000	Non COVID Response
220209		FINANCIAL CHARGES - GENERAL			0	
22020901	02101	Bank Charges (Other Than Interest)			0	
220208		FUEL & LUBRICANTS - GENERAL			0	
22020801	02101	motor vehicle fuel cost	8,000,000		4,000,000	Non COVID Response
22020803	02101	plant / generator fuel cost	5,000,000	249,900	2,500,000	Non COVID Response
220210		MISCELLANEOUS EXPENSES GENERAL			0	
22021001	02101	refreshment & meals	3,200,000		1,600,000	Non COVID Response
22021002	02101	Honorarium & Sitting Allowance	15,000,000		7,500,000	Non COVID Response
22021003	02101	Publicity & Advertisements	300,000	111,000	150,000	Non COVID Response
22021009	02101	Sporting Activities	1,500,000		750,000	Non COVID Response
22021010	02101	Direct Teaching & Laboratory Cost	40,000,000		20,000,000	Non COVID Response
22021021	02101	special days/celebrations	2,200,000		1,100,000	Non COVID Response
220401		LOCAL GRANTS AND CONTRIBUTIONS			0	
22040109	02101	grants to communities/ngos	3,000,000		1,500,000	Non COVID Response
		TRANSFER TO FUND RECURRENT EXPENDITURE -				
220701	02464	PAYMENT	F 227 000		0	
220/0103	02101	Payment of 10% IGR to State Government	5,337,900		, ,	Non COVID Response
		OVERHEAD COST TOTAL	223,562,900	•		•
		RECURRENT EXPENDITURE TOTAL	2,095,897,765	794,710,614	1,943,701,548	

 MDA:
 A.D. RUFAI CLIS, MISAU
 ADMIN CODE
 051706800100

MDA.		A.D. ROI AT CLIS, MISAU		ADMIN CODE	031700000100	T
Economic Code	Fund Code	Details of Expenditure	Approved Estimates 2020	Actual Expenditure Jan - May 2020	Approved Revised Estimates 2020	COVID-Responsive or Not
2			*	N	*	
21		PERSONNEL COST				
2101		SALARIES AND WAGES				
210101		SALARIES AND WAGES				
		Basic Salary	804,945,186		801,815,806	Non COVID Response
21010101	02101	Rent Subsidy	174,694,475	71,543,216	173,990,816	Non COVID Response
21010101	02101	Field Visit Allowance	11,247,691	4,582,691	11,188,239	Non COVID Response
21010101	02101	Shift Duty Allowance	6,595,139	603,694	5,548,504	Non COVID Response
21010101	02101	TP/Siwes	22,205,355	8,961,938	22,036,776	Non COVID Response
21010101	02101	Project Allowance	11,247,691		11,188,239	Non COVID Response
21010101	02101	Call Duty Allowance	2,130,474	358,960	1,956,815	Non COVID Response
21010101	02101	Teaching Allowance	272,937		227,695	Non COVID Response
21010101		Harzard	59,363	1		Non COVID Response
		PERSONNEL COST TOTAL	1,033,398,311		1,028,012,412	•
2202		OVERHEAD COST				
220201		TRAVEL& TRANSPORT - GENERAL				
22020102	02101	Local Travel & Transport - Others	8,000,000	33,375	4,021,000	Non COVID Response
220202		UTILITIES - GENERAL			0	
22020201	02101	Electricity Charges	500,000		250,000	Non COVID Response
		Telephone Charges	250,000		125,000	Non COVID Response
22020205	02101	Water Rates	500,000		250,000	Non COVID Response
220203		MATERIALS & SUPPLIES - GENERAL			0	
		Office Stationeries/Computer Consumables	10,000,000	100,000	5,100,000	Non COVID Response
22020302			0		0	
		Magazines & Periodicals	200,000			Non COVID Response
22020305		Printing of non security documents	1,000,000			Non COVID Response
22020306		Printing of Security documents	6,000,000			Non COVID Response
22020307		Dugs/laboratory/medical supplies	500,000			Non COVID Response
		Uniforms & Other Clothing	500,000			Non COVID Response
	02101	Teaching aids / instruction materials	8,000,000		4,000,000	Non COVID Response
220204		MAINTENANCE SERVICES - GENERAL			0	
		Maintenance of Motor Vehicle/Transport Equipment	2,500,000			Non COVID Response
		Maintenance of Office/Government Quarters Furniture	500,000			Non COVID Response
		Maintenance of Office Building / Residential Qtrs	3,000,000			Non COVID Response
		Maintenance of office / it equipments	500,000			Non COVID Response
22020405	02101	Maintenance of Plants/Generators	500,000		250,000	Non COVID Response

MDA: A.D. RUFAI CLIS, MISAU ADMIN CODE 051706800100 Actual **Approved** Economic Fund **Approved COVID-Responsive Details of Expenditure** Expenditure Revised Code Code **Estimates 2020** Jan - May 2020 Estimates 2020 or Not 2 ¥ Ħ 3,000,000 1,500,000 Non COVID Response 22020406 02101 Other Maintenance Services 75,000 Non COVID Response 22020410 02101 Maintenance of Street Lightings 150,000 22020411 02101 Maintenance of communication equipments 1,000,000 500,000 Non COVID Response 22020412 02101 Maintenance of markets/public places 22020413 02101 Minor road maintenance 220205 TRAINING - GENERAL 22020501 | 02101 | Local Training 1,000,000 500,000 Non COVID Response 220206 OTHER SERVICES - GENERAL 3,500,000 Non COVID Response 22020601 | 02101 | Security services 7,000,000 22020605 02101 Cleaning & fumigation services 250,000 Non COVID Response 500,000 CONSULTING & PROFESSIONAL SERVICES - GEN 220207 22020701 02101 Financial consulting 500,000 250,000 Non COVID Response 22020703 02101 Legal services 500,000 250,000 Non COVID Response 220208 FUEL & LUBRICANTS - GENERAL 1,000,000 Non COVID Response 22020801 02101 Motor Vehicle fuel Cost 2,000,000 500,000 Non COVID Response 22020803 02101 Plant / Generator Fuel Cost 1,000,000 9,030 220209 FINANCIAL CHARGES - GENERAL 22020901 02101 Bank Charges (Other Than Interest) 250,000 Non COVID Response 500,000 220210 MISCELLANEOUS EXPENSES GENERAL 22021001 02101 Refreshment & Meals 2,000,000 1,000,000 Non COVID Response 2,629,000 Non COVID Response 22021002 02101 Honorarium & Sitting Allowance 5,000,000 129,000 22021003 02101 Publicity & Advertisements 1,000,000 500,000 Non COVID Response 250,000 Non COVID Response 22021004 02101 Medical expenses-local 500,000 22021006 02101 Postages & courier services 10,000 Non COVID Response 20,000 22021007 02101 Welfare Packages 1,500,000 Non COVID Response 3,000,000 22021008 02101 Subscription to professional bodies 7,000,000 3,500,000 Non COVID Response 22021009 02101 Sporting Activities 1,000,000 500,000 Non COVID Response 22021010 02101 Direct Teaching & Laboratory Cost 1,500,000 Non COVID Response 3,000,000 220401 LOCAL GRANTS AND CONTRIBUTIONS 22040109 02101 Grants to Communities/NGOs 5,000,000 2,500,000 Non COVID Response 220501 SUBSIDY TO GOVT OWNED COMPANIES & 22050102 02101 Meal Subsidy to Government Schools 15,000,000 Non COVID Response 20,000,000 2,160,000 **OVERHEAD COST TOTAL** 107,120,000 2,471,405 58,810,000 RECURRENT EXPENDITURE TOTAL 1,140,518,311 422,894,168 1,086,822,412

MDA: A.T.A. POLYTECHNIC, BAUCHI ADMIN CODE 051701800100

MDA.		A.I.A. FOLITECIMIC, BAOCIII	1	ADMIN CODE	031701000100	1
Economic Code	Fund Code	Details of Expenditure	Approved Estimates 2020	Actual Expenditure Jan - May 2020	Approved Revised Estimates 2020	COVID-Responsive or Not
2			N	N	N	
21		PERSONNEL COST				
2101		SALARIES AND WAGES				
210101		SALARIES AND WAGES				
21010101	02101	Basic Salary	1,116,581,976	477,211,216	1,124,039,359	Non COVID Response
	02101	Rent Allw	242,666,259	103,816,242	244,322,819	Non COVID Response
	02101	Proj Allw	17,003,089	7,118,362	17,028,270	Non COVID Response
	02101	Shift/DA	3,643,723	607,287	3,340,079	Non COVID Response
	02101	Teaching Allowance	451,538	188,141		Non COVID Response
	02101	TP/SIWESS	33,326,055	13,951,988	33,375,409	Non COVID Response
	02101	Harzard Allow	230,196	177,250	279,897	Non COVID Response
	02101	Call Duty Allow.	3,370,560	1,805,983	3,772,143	Non COVID Response
	02101	Field Visit Allow.	17,003,089			Non COVID Response
		PERSONNEL COST TOTAL	1,434,276,485	611,994,830	1,443,637,783	
2202		OVERHEAD COST				
220201		TRAVEL& TRANSPORT - GENERAL				
	02101	Local Travel & Transport - Others	20,000,000		5,000,000	Non COVID Response
220202		UTILITIES - GENERAL			0	
		Electricity Charges	500,000			Non COVID Response
		Telephone Charges	1,000,000			Non COVID Response
		Internet Access Charges	2,000,000			Non COVID Response
		Satellite broadcasting access charge	2,000,000			Non COVID Response
		Water Rates	2,000,000			Non COVID Response
		Sewerage Charges	300,000			Non COVID Response
		Software Charges/License Renewal	300,000		150,000	Non COVID Response
220203		MATERIALS & SUPPLIES - GENERAL			0	
		Office Stationeries/Computer Consumables	12,000,000			Non COVID Response
22020302			1,000,000			Non COVID Response
		Magazines & Periodicals	100,000			Non COVID Response
		Printing of Non Security Documents	10,000,000			Non COVID Response
		Printing of Security Documents	10,000,000			Non COVID Response
		Drugs & Medical Supplies	7,000,000			Non COVID Response
		Uniforms & Other Clothing	5,000,000			Non COVID Response
	02101	teaching aids / instruction materials	5,000,000		2,500,000	Non COVID Response
220204	00404	MAINTENANCE SERVICES - GENERAL	6 000 000		0	
22020401	02101	Maintenance of Motor Vehicle/Transport Equipment	6,000,000		3,000,000	Non COVID Response

MDA: A.T.A. POLYTECHNIC, BAUCHI ADMIN CODE 051701800100 Actual **Approved** Economic Fund **Approved COVID-Responsive** Revised **Details of Expenditure** Expenditure Code Code **Estimates 2020** Jan - May 2020 or Not Estimates 2020 Ħ 2 # 22020402 02101 Maintenance of Office/Government Quarters Furniture 3,000,000 1,500,000 Non COVID Response 22020403 02101 Maintenance of Office Building / Residential Otrs 5,000,000 2,500,000 Non COVID Response 22020404 02101 Maintenance of Office / IT Equipments 2,000,000 1,000,000 Non COVID Response 22020405 02101 Maintenance of Plants/Generators 3,000,000 1,500,000 Non COVID Response 5,000,000 Non COVID Response 22020406 02101 Other Maintenance Services 10,000,000 22020413 02101 Minor Road Maintenance 750,000 Non COVID Response 1,500,000 220205 TRAINING - GENERAL 22020501 02101 Local Training 7,500,000 Non COVID Response 15,000,000 220206 **OTHER SERVICES - GENERAL** 3,500,000 Non COVID Response 22020601 | 02101 | Security Services 7,000,000 500,000 Non COVID Response 22020603 | 02101 | Residential Rent 1,000,000 CONSULTING & PROFESSIONAL SERVICES - GEN 220207 22020701 02101 Financial Consulting 3,500,000 Non COVID Response 7,000,000 750,000 Non COVID Response 22020703 02101 Legal Services 1,500,000 22020707 02101 medical consulting 5,000,000 2,500,000 Non COVID Response 220208 FUEL & LUBRICANTS - GENERAL 22020801 02101 Motor Vehicle fuel Cost 3,500,000 Non COVID Response 7,000,000 1,500,000 Non COVID Response 3,000,000 22020803 | 02101 | Plant / Generator Fuel Cost 220209 FINANCIAL CHARGES - GENERAL 22020901 | 02101 | Bank Charges (Other Than Interest) 2,000,000 1,000,000 Non COVID Response 220210 MISCELLANEOUS EXPENSES GENERAL 5,000,000 Non COVID Response 22021001 02101 Refreshment & Meals 10,000,000 7.500,000 Non COVID Response 22021002 02101 Honorarium & Sitting Allowance 15,000,000 22021003 02101 Publicity & Advertisements 2,000,000 Non COVID Response 4,000,000 22021004 02101 medical expenses-local 500,000 Non COVID Response 1,000,000 22021006 02101 Postages & Courier Services 250,000 Non COVID Response 500,000 20,000,000 10,000,000 Non COVID Response 22021007 | 02101 | Welfare Packages 22021008 02101 subscription to professional bodies 30,000,000 15,000,000 Non COVID Response 22021009 02101 Sporting Activities 5,000,000 2,500,000 Non COVID Response 22021010 02101 Direct Teaching & Laboratory Cost 10,000,000 5,000,000 Non COVID Response 22021021 02101 Special Days/Celebrations 2,500,000 Non COVID Response 5,000,000 LOCAL GRANTS AND CONTRIBUTIONS 220401 22040109 02101 Grants to Communities/NGOs 1,500,000 **OVERHEAD COST TOTAL** 259,200,000 123,850,000 RECURRENT EXPENDITURE TOTAL 1,693,476,485 611,994,830 1,567,487,783

MDA: **BAUCHI STATE LIBRARY BOARD ADMIN CODE** 051700800100 Actual **Approved** Economic Fund **Approved Details of Expenditure** Expenditure Revised **COVID-Responsive** Code Code Estimates 2020 Jan - May 2020 Estimates 2020 or Not 2 Ħ Ħ Ħ 21 PERSONNEL COST 2101 SALARIES AND WAGES 210101 SALARIES AND WAGES 61,309,953 21010101 | 02101 | Basic/S 147,267,938 147,245,227 Non COVID Response 02101 Rent Sub. 34,134,367 13,122,541 33,474,147 Non COVID Response 02101 Shift duty all 15,474,923 15,437,881 Non COVID Response 6,382,551 02101 Perf alls 130,776 54,490 130,776 Non COVID Response 136,225 02101 Out Fit alls 540,000 486,735 Non COVID Response **PERSONNEL COST TOTAL** 197,548,005 81,005,760 196,774,767 2202 **OVERHEAD COST** 220201 TRAVEL& TRANSPORT - GENERAL 22020101 2101 LOCAL TRAVEL & TRANSPORT: TRAINING 1,000,000 207,000 707,000 Non COVID Response 22020102 02101 Local Travel & Transport - Others 2,000,000 42,250 1,042,250 Non COVID Response 220202 **UTILITIES - GENERAL** 22020201 02101 Electricity Charges 100,000 Non COVID Response 200,000 22020203 02101 Telephone Cherges 22020205 02101 Internet Access Charges 0 22020210 2101 | SOFTWARE CHARGES/ LICENCE RENEWAL 220203 MATERIALS & SUPPLIES - GENERAL 22020301 02101 Office Stationeries/Computer Consumables 1,543,200 Non COVID Response 3,000,000 197,900 22020302 02101 Books 1,000,000 500,000 Non COVID Response 2101 Newspapers 500,000 644,050 Non COVID Response 22020303 412,550 22020304 02101 Magazines & Periodicals 250,000 125,000 Non COVID Response 22020305 02101 Printing of Non Security Documents 500,000 250,000 Non COVID Response

MDA: **BAUCHI STATE LIBRARY BOARD ADMIN CODE** 051700800100 Actual Approved Fund **Approved** Economic **Details of Expenditure** Expenditure Revised **COVID-Responsive** Code Code Estimates 2020 Jan - May 2020 Estimates 2020 or Not 2 Ħ Ħ Ħ 22020310 02102 Teaching Aids/Instructional Materials 700,000 350,000 Non COVID Response 22020309 02102 Uniforms & Other Clothing 220204 MAINTENANCE SERVICES - GENERAL 88,500 22020401 02101 Maintenance of Motor Vehicle/Transport Equipment 1,000,000 549,500 Non COVID Response 22020402 02101 Maintenance of Office/Government Quarters Furniture 50,000 39,200 139,200 Non COVID Response 22020403 02101 Maintenance of Office Building / Residential Qtrs 200,000 165,500 465,500 Non COVID Response 22020404 | 02101 | Maintenance of Office / IT Equipments 50,000 37,800 100,000 Non COVID Response 22020405 02101 Maintenance of Plants/Generators 1,000,000 500,000 Non COVID Response 220205 TRAINING - GENERAL 22020501 | 02101 | Local Training 500,000 250,000 Non COVID Response 220206 other services - general 22020605 02101 cleaning & fumigation services 100,000 Non COVID Response 200,000 100,000 220208 FUEL & LUBRICANTS - GENERAL 22020801 02101 Motor Vehicle fuel Cost 800,000 11,700 411,700 Non COVID Response 22020803 | 02101 | Plant / Generator Fuel Cost 500,000 Non COVID Response 1,000,000 220210 MISCELLANEOUS EXPENSES GENERAL 22021001 02101 Refreshment & Meals 1,000,000 5,000 405,000 Non COVID Response 22021002 02101 Honorarium & Sitting Allowance 300,000 128,000 428,000 Non COVID Response 22021003 | 02101 | Publicity & Advertisements 300,000 150,000 Non COVID Response 22021006 02101 Postages & Courier Services 100,000 Non COVID Response 200,000 22021007 02101 WELFARE PACKAGE 1,200,000 Non COVID Response 15,550,000 1,435,400 9,260,400 OVERHEAD COST TOTAL 82,441,160 RECURRENT EXPENDITURE TOTAL 213,098,005 206,035,167

MDA: **BAUCHI STATE AGENCY FOR MASS EDUCATION (BASAME)** ADMIN CODE 051706900100 Actual **Approved** Economic Fund **Approved COVID-Responsive Details of Expenditure** Expenditure Revised Code Code Estimates 2020 Jan - May 2020 Estimates 2020 or Not Ħ # # 2 21 PERSONNEL COST 2101 SALARIES AND WAGES 210101 SALARIES AND WAGES 21010101 | 02101 | BASIC SALARY 75,026,126 75,115,655 Non COVID Response 31,244,038 1,048,564 02101 | Meal Subsidy 403,301 1,028,316 Non COVID Response 02101 Rent Subsidy 22,388,857 8,920,878 22,290,882 Non COVID Response 02101 Trans. Allow. 6,798,672 2,746,750 6,748,776 Non COVID Response 2,967,040 Non COVID Response 02101 Utility Allow. 2,978,411 1,220,778 4,544,138 Non COVID Response 02101 Furniture Allow. 4,596,280 1,823,159 02101 Hardship Allow. 822,103 Non COVID Response 1,064,180 39,946 02101 LTG 02101 | Yearly Increment/Promotion PERSONNEL COST TOTAL 113,901,090 46,398,850 113,516,910 2202 **OVERHEAD COST** 220201 TRAVEL& TRANSPORT - GENERAL 22020102 02101 Local Travel & Transport - Training 5,000,000 114,500 2,614,500 Non COVID Response 22020102 02101 Local Travel & Transport - Others 7,500,000 12,000 3,750,000 Non COVID Response 22020103 02101 International Travel & Transport - Training 22020104 02101 International Travel & Transport - Others 220202 **UTILITIES - GENERAL** 22020201 02101 Electricity Charges 22020203 02101 internet access charges 22020204 | 02101 | satellite broadcasting access charges 22020205 | 02101 | Water Rates 220203 **MATERIALS & SUPPLIES - GENERAL** 22020301 02101 Office Stationeries/Computer Consumables 2,000,000 103,400 1,002,500 Non COVID Response 22020303 | 02101 | newspapers 22020305 02101 Printing of Non Security Documents 225,000 Non COVID Response 450,000 22020309 02101 Uniforms & Other Clothing 22020310 02101 Teaching Aid/Instruction Materials 1,000,000 Non COVID Response 2,000,000 220204 **MAINTENANCE SERVICES - GENERAL** 22020401 | 02101 | Maintenance of Motor Vehicle/Transport Equipment 2,000,000 126,500 1,010,000 Non COVID Response 22020402 02101 Maintenance of Office/Government Quarters Furniture 0 22020403 02101 Maintenance of Office Building / Residential Otrs 0

MDA: **BAUCHI STATE AGENCY FOR MASS EDUCATION (BASAME)** ADMIN CODE 051706900100 Actual Approved **Approved** Fund **Economic COVID-Responsive Details of Expenditure** Expenditure Revised Code Code Estimates 2020 Jan - May 2020 **Estimates 2020** or Not 2 Ħ Ħ Ħ 22020404 02101 maintenance of office / it equipments 22020405 02101 maintenance of plants/generators 300,000 150,000 Non COVID Response 19,600 96,000 1,096,000 Non COVID Response 22020406 02101 Other Maintenance Services 2,000,000 220205 TRAINING - GENERAL 22020501 02101 Local Training 1,500,000 Non COVID Response 3,000,000 other services - general 220206 22020605 02101 cleaning & fumigation services 1,000,000 500,000 Non COVID Response FUEL & LUBRICANTS - GENERAL 220208 22020801 02101 motor vehicle fuel cost 3,000,000 94,000 1,524,000 Non COVID Response 250,000 Non COVID Response 22020803 | 02101 | plant / generator fuel cost 500,000 71,000 220210 MISCELLANEOUS EXPENSES GENERAL 1,500,000 3,000 753,000 Non COVID Response 22021001 02101 refreshment & meals 22021002 02101 Honorarium & Sitting Allowance 2,000,000 1,000,000 Non COVID Response 22021003 02101 Publicity & Advertisements 2,000,000 1,000,000 Non COVID Response 22021006 02101 postages & courier services 22021010 02101 Direct Teaching & Laboratory Cost 3,500,000 1,750,000 Non COVID Response 22021018 02101 Gender 850,000 425,000 Non COVID Response 22021021 02101 Special Days/Celebrations 3,000,000 **OVERHEAD COST TOTAL** 19,550,000 41,600,000 640,000 155,501,090 47,038,850 RECURRENT EXPENDITURE TOTAL 133,066,910

Economic Code	Fund Code	Details of Expenditure	Approved Estimates 2020	Actual Expenditure Jan - May 2020	Approved Revised Estimates 2020	COVID-Responsiv
2			N	N	N	
21		PERSONNEL COST				
2101		SALARIES AND WAGES				
210101		SALARIES AND WAGES				
21010101	02101	BASIC SALARY	369,802,194	151,044,048	367,903,590	Non COVID Response
		RENT SUBSIDY	51,102,443	32,635,111		Non COVID Response
		FIELD ALLOWANCE	6,013,522	2,449,488		Non COVID Response
		PROJECT ALLOWANCE	6,013,522	2,389,488		Non COVID Response
		TPS/SIWES ALLOWANCE	11,455,782	4,804,708		Non COVID Response
		CALL DUTY ALLOWANCE	291,008	1,001,700		Non COVID Response
		SHIFTING DUTY ALLOWANCE	412,937	72,053		Non COVID Response
	02101	PERSONNEL COST TOTAL	445,091,407	193,394,897	449,902,484	Non COVID Response
2202		OVERHEAD COST	773,031,707	193,394,097	779,302,707	
220201		TRAVEL& TRANSPORT - GENERAL				
22020101	0 2101	LOCAL TRAVEL & TRANSPORT: TRAINING	6,000,000		3,000,000	Non COVID Response
	0 2101	LOCAL TRAVEL & TRANSPORT: OTHERS	2,000,000		1,000,000	Non COVID Response
220202		UTILITIES - GENERAL			0	
		ELECTRICITY CHARGES	2,000,000			Non COVID Response
		INTERNET ACCESS CHARGES	1,000,000			Non COVID Response
		SATLITE BORADCASTING ACCESS CHARGES	1,500,000		/50,000	Non COVID Response
		SEWAGE CHARGES SOFTWARE CHARGES/ LICENEC RENEWAL	0		0	
22020210	02101	MATERIALS & SUPPLIES - GENERAL			0	
	02101	OFFICE STATIONERIES/COMPUTER CONSUMABLES	2,000,000		1,000,000	Non COVID Response
22020302			4,000,000			Non COVID Response
		PRINTING OF NON SECURITY DOCUMENTS	2,000,000			Non COVID Response
22020306	02101	PRINTING OF SECURITY DOCUMENT	10,000,000		5,000,000	Non COVID Response
	02101	UNIFORMS & OTHER CLOTING	1,500,000		750,000	Non COVID Response
220204		MAINTENANCE SERVICES - GENERAL			0	
		MAINTENANCE OF MOTOR VEHICLE/TRANSPORT	2,000,000			Non COVID Response
		MAINTENANCE OF OFFICE PUBLISHED OFFICE PUBLISHED OF OFFICE PUBLISHED OFFICE PUBLISHED OFFICE PUBLISHED OFFICE PUBLISHED OFFICE PUBLISHED OFFICE PUBLISHED OFFICE PUBLI	2,000,000			Non COVID Response
		MAINTENANCE OF OFFICE BUILDING/RESIDENTIAL MAINTENANCE OF OFFICE / IT EQUIPMENTS	1,500,000			Non COVID Response Non COVID Response
		MAINTENANCE OF OFFICE / IT EQUIPMENTS MAINTENANCE OF PLANTS/GENERATORS	3,500,000 2,500,000			Non COVID Response
		OTHER MAINTENANCE SERVICES	2,000,000			Non COVID Response
		MINOR ROAD MAINTENANCE	1,000,000			Non COVID Response

MDA:	ADAMU TAFAWA BALEWA COLLEGE OF EDUCATION KANGERE			ADMIN CODE 051706700100		
Economic Code	Fund Code	Details of Expenditure	Approved Estimates 2020	Actual Expenditure Jan - May 2020	Approved Revised Estimates 2020	COVID-Responsive or Not
2			N	Ħ	¥	
220205		TRAINING - GENERAL				
		LOCAL TRAINING	5,000,000			Non COVID Response
	02101	INTERNATIONAL TRAINING	4,500,000		2,250,000	Non COVID Response
220206		OTHER SERVICES - GENERAL			0	
		Security Services	1,000,000		500,000	Non COVID Response
22020605	02101	Cleaning & fumigation services	3,000,000		1,500,000	Non COVID Response
<i>220207</i>		CONSULTING & PROFESSIONAL SERVICES - GEN			0	
		LEGAL SERVICES	1,000,000			Non COVID Response
	02101	AUDITING OF ACCOUNTS	2,000,000		1,000,000	Non COVID Response
220208		FUEL & LUBRICANTS - GENERAL			0	
		MOTOR VEHICLE FUEL COST	3,000,000			Non COVID Response
		OTHER TRANSPORT EQUIPMENT FULE COST	2,000,000			Non COVID Response
		PLANT/GENERATOR FULE COST	2,000,000	250,000	1,125,000	Non COVID Response
220209		FINANCIAL CHARGES - GENERAL			0	
22020901	02101	Bank Charges (Other Than Interest)	2,000,000		1,000,000	Non COVID Response
220210		MISCELLANEOUS EXPENSES GENERAL			0	
		REFRESHEMNT & MEALS	4,000,000			Non COVID Response
		HONORARIUM & SITTING ALLOWANCE	10,000,000		5,000,000	Non COVID Response
		PUBLICITY & ADVERTISMENTS	1,000,000			Non COVID Response
		MEDICAL EXPENSES - LOCAL	4,000,000			Non COVID Response
		POSTAGES & COURIER SERVICES	1,000,000			Non COVID Response
		WELFARE PACKAGES	5,000,000			Non COVID Response
		SUBSCRIPTIO TO PROFESSIONAL BODIES	5,000,000			Non COVID Response
22021009	02101	SPORTING ACTIVITIES	2,000,000		1,000,000	Non COVID Response
		OVERHEAD COST TOTAL	104,000,000	250,000	52,125,000	
		RECURRENT EXPENDITURE TOTAL	549,091,407	193,644,897	502,027,484	

MDA: ADMIN CODE MINISTRY OF HEALTH 052100100100 Actual Approved Economic Fund **Approved COVID-Responsive** Revised **Details of Expenditure** Expenditure Code Code **Estimates 2020** Jan - May 2020 Estimates 2020 or Not Ħ 21 **PERSONNEL COST** 2101 SALARIES AND WAGES 210101 SALARIES AND WAGES 620,872,861 COVID Response 21010101 02101 B/SALARY 611,942,340 268,847,363 02101 HZ/ALL 40,734,414 13,861,656 38,924,138 COVID Response 02101 MEA/SUB 5,591,799 1,637,808 5,180,252 COVID Response 02101 REN/SUB 67,437,833 31,487,592 69,532,257 COVID Response 10,540,604 COVID Response 02101 TRAN/ALL 11,186,403 3,573,404 02101 UTI/ALL 3,142,296 1,027,256 2,979,733 COVID Response 02101 IDUS/ALL 9,596,715 3,082,496 9,054,846 COVID Response 5,421,250 02101 JOUR/RES 14,893,849 COVID Response 15,506,799 02101 EXAM/ALL 27,039,464 11,994,218 27,516,745 COVID Response 02101 CALL/DUT 30,921,900 14,316,468 31,717,949 COVID Response 02101 SHIT/DUTY 16,119,638 4,904,135 15,032,683 COVID Response 02101 EX/WORK 3,597,200 2,715,900 COVID Response 30,000 02101 TP/SIWES 250,637 5,669,362 COVID Response 7,358,640 02101 TEA/ALLO 16,153,693 5,106,182 15,165,306 COVID Response 02102 20% CONHESS 02103 20% CONMESS 02104 MED/BOOK 4,228,428 1,982,621 4,341,784 COVID Response PERSONNEL COST TOTAL 866,329,133 365,540,466 869,796,484 **OVERHEAD COST** 2202 220201 TRAVEL& TRANSPORT - GENERAL 22020102 02101 Local Travel & Transport - Others 8,000,000 1,872,470 5,631,070 Non COVID Response 220202 **UTILITIES - GENERAL** 22020202 | 02101 | Telephone Charges 0 220203 **MATERIALS & SUPPLIES - GENERAL** 22020301 02101 Office Stationeries/Computer Consumables 1,187,800 Non COVID Response 1,500,000 594,400 22020302 02101 Books 0 22020304 02101 Magazines & Periodicals 22020306 02101 printing of security documents 800,000 400,000 Non COVID Response 22020307 02101 Drugs & Medical Supplies 22020311 02101 Food Stuff/Catering Materials Supplies (Nutrition in 500,000 Non COVID Response 1,000,000 220204 **MAINTENANCE SERVICES - GENERAL** 22020401 02101 Maintenance of Motor Vehicle/Transport Equipment 1,000,000 363,000 779,200 Non COVID Response 22020402 02101 Maintenance of Office/Govt .Quarters Furniture 500,000 250,000 Non COVID Response

ADMIN CODE

80,118,947

97,532,409

463,072,875

052100100100

69,796,247 Non COVID Response

100,000,000 Non COVID Response

50,000,000 COVID Response

792,699,009

1,662,495,493

MDA:

MINISTRY OF HEALTH

22021010 02101 Direct Teaching & Laboratory Cost

Direct Feeding in Hosp. (Special Feeding of COVID 19

OVERHEAD COST TOTAL

RECURRENT EXPENDITURE TOTAL

22021019 | 02101 | Medical Expenses - International

22050103 02101 Patients)

Actual **Approved** Economic **Approved** Fund **COVID-Responsive** Expenditure Revised **Details of Expenditure** Code **Estimates 2020** Code Jan - May 2020 **Estimates 2020** or Not 2 # 22020403 02101 Maintenance of Office Building / Resid.Qtrs 2,000,000 50,000,000 Non COVID Response 22020404 02101 Maintenance of Office / IT Equipments 341,700 500,000 Non COVID Response 500,000 22020405 02101 Maintenance of plants/generators 675,000 Non COVID Response 1,350,000 2,000,000 22020406 02101 Other Maintenance Services 1,000,000 Non COVID Response 220205 TRAINING - GENERAL 22020501 02101 Local Training (IPC Training) 975,000 70,000,000 COVID Response 10,000,000 22020502 02101 International Training 220207 **CONSULTING & PROFESSIONAL SERVICES - GEN** 22020702 02101 Information Technology Consulting 1,800,000 900,000 Non COVID Response 22020708 02101 Medical Consulting 1,500,000 750,000 Non COVID Response 220208 FUEL & LUBRICANTS - GENERAL 22020801 02101 Motor Vehicle fuel Cost 1,000,000 97,180 597,180 Non COVID Response 22020803 02101 Plant / Generator Fuel Cost 675,000 Non COVID Response 1,350,000 220210 MISCELLANEOUS EXPENSES GENERAL 22021001 | 02101 | Refreshment & Meals 2,000,000 117,700 1,117,700 Non COVID Response 932,300 50,570,100 COVID Response 22021002 02101 Honorarium & Sitting Allowance 4,000,000 22021003 02101 Publicity & Advertisements (Risk Communication) 100,430,000 COVID Response 500,000 180,000 11,939,712 22021004 | 02101 | Medical Expenses - Local 50,000,000 36,939,712 Non COVID Response Welfare Packages (COVID 19 Health Workers 22021007 02101 Allowances) 300,000,000 COVID Response

80,200,000

171,000,000

1,037,329,133

MDA: PRIMARY HEALTH CARE DEVELOPMENT AGENCY ADMIN CODE 052100300100

INDA.		I RIMAKI HEALIH CAKE DEVELOT PILITI AGENCI		ADMIN CODE	032100300100	T
Economic Code	Fund Code	Details of Expenditure	Approved Estimates 2020	Actual Expenditure Jan - May 2020	Approved Revised Estimates 2020	COVID-Responsive or Not
2			N	N	N	
21		PERSONNEL COST				
2101		SALARIES AND WAGES				
210101		SALARIES AND WAGES				
21010101		BASIC SALARY	654,848,572	355,531,864		COVID Response
	02101	HAZARD ALLW.	38,040,000	16,065,000	35,015,000	COVID Response
		SHIFTING DUTY ALLOW.	20,588,294	12,530,406	21,239,402	COVID Response
	02101	CALL DUTY ALLOW.	106,858,822	24,709,896	86,145,524	COVID Response
		PERSONNEL COST TOTAL	820,335,688	408,837,166	793,451,008	
2202		OVERHEAD COST				
220201		TRAVEL& TRANSPORT - GENERAL				
		Local Travel & Transport - Others	4,000,000	1,004,750	2,204,750	Non COVID Response
220202		UTILITIES - GENERAL			0	
		Electricity Charges	0		0	
		Water Rates	0		0	
		sewerage Charges	0		0	
220203		MATERIALS & SUPPLIES - GENERAL			0	
22020301	02101	Office Stationeries/Computer Consumables	3,000,000	58,000	1,512,000	Non COVID Response
		Magazines & Periodicals	0	0	0	
22020305	02101	Printing of Non Security Documents	2,000,000	·	, ,	Non COVID Response
22020307	02101	drugs/laboratory/medical supplies	50,000,000	42,285,660	192,000,000	Non COVID Response
		Uniforms & Other Clothing	0		0	
		Teaching Aid/Instruction Materials	0		0	
		Food Stuff/Catering Materials Supplies	0		0	
220204		MAINTENANCE SERVICES - GENERAL			0	
		Maintenance of Motor Vehicle/Transport Equipment	3,000,000		1,500,000	Non COVID Response
		Maintenance of Office/Government Quarters Furniture	0		0	
		Maintenance of Office Building / Residential Qtrs	0		0	
22020404	02101	Maintenance of Office / IT Equipments	50,000			Non COVID Response
22020405	02101	Maintenance of Plants/Generators	1,500,000		750,000	Non COVID Response
		Other Maintenance Services	2,000,000		1,000,000	Non COVID Response
22020411	02101	Maintenance of Communication Equipments	0		0	

MDA: PRIMARY HEALTH CARE DEVELOPMENT AGENCY ADMIN CODE 052100300100

MDA:		PRIMARY HEALTH CARE DEVELOPMENT AGENCY		ADMIN CODE	052100300100	
Economic Code	Fund Code	Details of Expenditure	Approved Estimates 2020	Actual Expenditure Jan - May 2020	Approved Revised Estimates 2020	COVID-Responsive or Not
2			N	N	N	
220205		TRAINING - GENERAL				
22020501	02101	Local Training	1,000,000		500,000	Non COVID Response
220206		OTHER SERVICES - GENERAL			0	
22020601	02101	Security Services	1,000,000		500,000	Non COVID Response
22020602	02101	Office Rent	0		0	
22020605	02101	Cleaning & Fumigation Services	0		0	
<i>220207</i>		CONSULTING & PROFESSIONAL SERVICES - GEN			0	
22020701	02101	Financial Consulting (PPP Arrangement)	0		0	
22020708	02101	Medical Consulting	0		0	
220208		FUEL & LUBRICANTS - GENERAL			0	
		Motor Vehicle fuel Cost	5,000,000	213,000	2,663,000	Non COVID Response
22020803	02101	Plant / Generator Fuel Cost	3,000,000	38,500	3,026,500	Non COVID Response
220210		MISCELLANEOUS EXPENSES GENERAL			0	
22021001	02101	Refreshment & Meals	0		0	
		Honorarium & Sitting Allowance	0		0	
22021003	02101	Publicity & Advertisements	0		0	
		medical expenses-local	0		0	
22021007	02101	Welfare Packages	2,000,000	766,000	50,000,000	COVID Response
22021014	02101	Annual Budget Expenses & Administration	0		0	
		OVERHEAD COST TOTAL	77,550,000	44,417,710	256,708,050	
		RECURRENT EXPENDITURE TOTAL	897,885,688	453,254,876	1,050,159,058	

MDA: **HOSPITALS MANAGEMENT BOARD** ADMIN CODE 052110200100 Actual **Approved** Economic **Approved** Fund **COVID-Responsive Expenditure** Revised **Details of Expenditure Estimates 2020** Code Code Jan - May 2020 **Estimates 2020** or Not 2 Ħ Ħ 21 PERSONNEL COST 2101 SALARIES AND WAGES 210101 SALARIES AND WAGES 21010101 02101 Basic Salary 3.031,251,730 COVID Response 2,912,250,317 1,479,310,336 4,153,610 COVID Response 02101 Rent Subsidy 3,430,516 3,407,543 02101 Transport Allowance 396,057 378,777 372,173 COVID Response 02101 Utility 431,764 111,523 390,014 COVID Response 155,616 159,243 COVID Response 02101 Inducement 70,885 192,490,000 217,824,593 COVID Response 02101 Hazard 122,188,760 02101 Entertainment 374,361 280,771 COVID Response 02101 Domestic Staff Allow. 935,903 701,927 COVID Response 02101 Meal Subsidy 157,598 COVID Response 162,840 161,714 02101 Call Duty Allow. 137,877,786 96,086,568 161,586,425 COVID Response 02101 Exam Supervision 2,456,438 COVID Response 2,055,326 1,531,063 22,000 COVID Response 02101 Excess Work load 24,000 8,000 02101 Health Professional Non Clinical 811,620 COVID Response 1,082,160 90,180 02101 Research/Journal 256,500 COVID Response 249,000 116,250 02101 Rural Posting 131,782 COVID Response 143,762 47,921 02101 Shift Duty 143,959,360 COVID Response 119,288,604 90,137,116 02101 Teaching Allow 108,661,275 57,126,363 116,011,678 COVID Response 02101 TP/SIWES Allow. 290,623 121,093 290,623 COVID Response 21020127 02101 Furniture Allow. 661,320 COVID Response 873,509 10,377 21020165 02101 INCEP Allow. 3600000 3,600,000 COVID Response 1,200,000 21020165 02101 Personel Assit Allow. 233,976 COVID Response 311967.48 52,854,647 COVID Response 21020130 02101 Salary Arrears 70292502.48 135,270 21020123 02101 Secretariat Allow 24000 6,000 20,000 COVID Response 3,285,288 COVID Response 02101 Specialist Allow. 3942346.08 985,587 02101 Uniform Allow. 3996 1,665 3,996 COVID Response 02101 Vehicle maintenance 935902.56 701,927 COVID Response 02101 Newspaper/Medical 187180.56 140,385 COVID Response 02101 CONHESS 20% Increment 297,918,498 COVID Response 248211211.7 183,997,957 **PERSONNEL COST TOTAL** 3,808,682,526 4,040,238,122 2,037,230,947 2202 **OVERHEAD COST** 220201 TRAVEL& TRANSPORT - GENERAL 22020102 02101 Local Travel & Transport - Others 225,000 2,000,000 2,225,000 Non COVID Response

MDA: **HOSPITALS MANAGEMENT BOARD** ADMIN CODE 052110200100 Actual Approved Economic Fund **Approved COVID-Responsive Details of Expenditure Expenditure** Revised Estimates 2020 Code Code Jan - May 2020 Estimates 2020 or Not 14 14 14 2 220202 **UTILITIES - GENERAL** 22020201 02101 Electricity Charges 0 0 22020202 | 02101 | Telephone Charges 220203 MATERIALS & SUPPLIES - GENERAL 22020301 02101 Office Stationeries/Computer Consumables 500,000 209,000 459,000 Non COVID Response 22020303 02101 newspapers 22020304 02101 magazines & periodicals 25,000 12,500 Non COVID Response 22020305 02101 Printing of Non Security Documents 500,000 250,000 Non COVID Response 22020309 02101 Uniforms & Other Clothing 100,000 Non COVID Response 50,000 220204 **MAINTENANCE SERVICES - GENERAL** 22020401 02101 Maintenance of Motor Vehicle/Transport Equipment 730,000 Non COVID Response 230,000 1,000,000 22020402 02101 Maintenance of Office/Govt. Quarters Furniture 22020405 02101 Maintenance of Plants/Generators 10,000,000 54,000 32,054,000 Non COVID Response 22020406 02101 Other Maintenance Services 5,837,542 Non COVID Response 1,000,000 837,542 220205 TRAINING - GENERAL 22020501 02101 Local Training 5,000,000 755,000 3,255,000 Non COVID Response 220206 OTHER SERVICES - GENERAL 22020601 | 02101 | Security Services 500,000 130,000 380,000 Non COVID Response 22020605 02101 Cleaning & Fumigation Services 320,000 Non COVID Response 500,000 70,000 220208 FUEL & LUBRICANTS - GENERAL 250,000 Non COVID Response 22020801 02101 Motor Vehicle fuel Cost 500,000 22020803 02101 Plant / Generator Fuel Cost 55,000,000 53,400,000 129,200,000 Non COVID Response 220209 FINANCIAL CHARGES - GENERAL 22020901 | 02101 | Bank Charges (Other Than Interest) 500,000 250,000 Non COVID Response MISCELLĂNEOUS EXPENSES GENERAL 220210 22021001 | 02101 | Refreshment & Meals 22021002 02101 Honorarium & Sitting Allowance 22021003 02101 Publicity & Advertisements

2,000,000

79,075,000

3,887,757,526

1,000,083

56,910,625

2,094,141,572

1,000,083 Non COVID Response

30,000,000 Non COVID Response

206,323,125

4,246,561,247

22021004 | 02101 | Medical Expenses

22021007 02101 Welfare Packages

22021006 02101 postages & courier services

OVERHEAD COST TOTAL

RECURRENT EXPENDITURE TOTAL

22021021 02101 special days/celebrations 22050103 02101 Direct Feeding in Hospitals

MDA: **COLLEGE OF NURSING AND MIDWIFERY** ADMIN CODE 052110400100 Actual Approved Economic Fund **Approved COVID-Responsive Details of Expenditure** Expenditure Revised Code **Estimates 2020** Code Jan - May 2020 **Estimates 2020** or Not 2 ¥ ¥ Ħ **PERSONNEL COST** 21 2101 SALARIES AND WAGES 210101 SALARIES AND WAGES 21010101 | 02101 | Basic Salary 127,039,145 30,389,618 67,757,865 Non COVID Response 145,270 Non COVID Response 02101 Field visit allowance 1,008,000 60,721 02101 Project allowance 60,721 145,270 Non COVID Response 1,008,000 02101 Rent subsidy 6,000,000 5,562,568 13,332,480 Non COVID Response 02101 Teaching allowance 300,000 31,528 189,168 Non COVID Response 02101 Hazard allowance 3,204,932 220,000 870,000 Non COVID Response 143,044 02101 Entertainment allowance 02101 Domestic staff allowance 1,072,826 02101 Mail subsidy 35,069 02101 Medical allowance 437,131 02101 Exam supt. allowance 1,000,000 791,317 3,182,093 Non COVID Response 02101 Hard ship allowance 858,261 02101 Excess worked load allowance 200,000 106,000 428,000 Non COVID Response 02101 Research/journal allowance 286,087 395,968 02101 | Shift duty allowance rex 500,000 2,344,288 Non COVID Response 02101 TP/SEWÉS allowance 5,012,143 Non COVID Response 4,826,929 1,873,569 02101 Consolidated allowance 500,000 489,172 1,174,014 77,139 02101 Furniture allowance 02101 Utility allowance 227,918 02101 Transport allowance 227,918 39,981,182 **PERSONNEL COST TOTAL** 148,952,398 94,580,591 **OVERHEAD COST** 2202 220201 TRAVEL& TRANSPORT - GENERAL 22020102 02101 Local Travel & Transport - Others 3,500,000 218,000 1,218,000 Non COVID Response 220202 **UTILITIES - GENERAL** 22020201 02101 Electricity Charges 0 2101 Internet Access Charges 20,000,000 22020203 0 22020205 | 02101 | Water Rates 0 220203 **MATERIALS & SUPPLIES - GENERAL** 22020301 02101 Office Stationeries/Computer Consumables 3,000,000 1,089,270 2,589,270 Non COVID Response 22020302 02101 Books 3,000,000 500,000 Non COVID Response

MDA: COLLEGE OF NURSING AND MIDWIFERY ADMIN CODE 052110400100

MDAi		COLLEGE OF NORSING AND MIDWIFERT	I	ADMIN CODE	052110400100	T
Economic Code	Fund Code	Details of Expenditure	Approved Estimates 2020	Actual Expenditure Jan - May 2020	Approved Revised Estimates 2020	COVID-Responsive or Not
2			N	*	N	
22020303	02101	Newspapers	0		100,000	Non COVID Response
22020304	02101	Magazine and Periodical	0		50,000	Non COVID Response
22020305	02101	Printing of Non Security Documents	3,500,000		1,000,000	Non COVID Response
		Drugs/Laboratory/Medical Supplies	2,500,000	180,400	727,900	Non COVID Response
22020309	02101	Uniforms & Other Clothing	0		500,000	Non COVID Response
22020310	02101	Teaching Aids/Instructional Materials	2,500,000		500,000	Non COVID Response
220204		MAINTENANCE SERVICES - GENERAL			0	
22020401	02101	Maintenance of Motor Vehicle/Transport Equipment	2,000,000	89,000	1,073,000	Non COVID Response
22020402	02101	Maintenance of Office/Govt Quarters Furniture	0	0	0	
22020403	02101	Maintenance of Office Building / Resid. Qtrs	0	0	1,000,000	Non COVID Response
22020404	02101	Maintenance of Office / IT Equipments	0	0	500,000	Non COVID Response
	02101	Maintenance of Plants/Generators	1,000,000	0	500,000	Non COVID Response
	02101	Other Maintenance Services	4,000,000	2,616,660	2,200,500	Non COVID Response
220205		TRAINING - GENERAL			0	
		Local Training	2,000,000		1,000,000	Non COVID Response
220207		CONSULTING & PROFESSIONAL SERVICES - GEN			0	
		Medical Consulting Services	3,000,000	175,000	675,000	Non COVID Response
220208		FUEL & LUBRICANTS - GENERAL			0	
		Motor Vehicle fuel Cost	1,000,000	128,000	-	Non COVID Response
		Plant / Generator Fuel Cost	1,000,000	74,500	559,500	Non COVID Response
220210		MISCELLANEOUS EXPENSES GENERAL			0	
		Refreshment & Meals	500,000	307,250	•	Non COVID Response
		Honorarium & Sitting Allowance	5,000,000	161,000		Non COVID Response
		Publicity & Advertisements	1,000,000	145,000	-	Non COVID Response
		Postages and Courier Services	0	0	-	Non COVID Response
		Sporting Activities	0	0	•	Non COVID Response
		Direct Teaching & Laboratory Cost	500,000	0	,	Non COVID Response
		Welfare Packages	2,000,000	989,000	3,043,000	Non COVID Response
220501		subsidy to govt owned companies & parastatals			0	
22050102	02101	Meal Subsidy to Government Schools	0		0	
		OVERHEAD COST TOTAL	41,000,000		42,022,420	
		RECURRENT EXPENDITURE TOTAL	189,952,398	46,154,262	136,603,011	

MDA: **COLLEGE OF HEALTH TECHNOLOGY NINGI** ADMIN CODE 052110600100 Actual Approved **Economic** Fund **Approved COVID-Responsive** Revised **Details of Expenditure** Expenditure Code Estimates 2020 Code Jan - May 2020 **Estimates 2020** or Not # ¥ 21 PERSONNEL COST 2101 SALARIES AND WAGES 210101 SALARIES AND WAGES 45,529,979 122,850,263 Non COVID Response 21010101 | 02101 | BASIC SALARY 130,639,725 02101 EXAM SUPPLEMENT 8,373,936 Non COVID Response 8,947,450 3,114,420 24,570,398 Non COVID Response 02101 RENT SUBSIDY 26,422,689 8,739,366 02101 T/P SIWESS ALLOWANCES 6,560,179 4,736,262 7,448,982 Non COVID Response 02101 TEACHIN ALLOW 832,344 279,960 781,698 Non COVID Response 02101 SHIFTING DUTY ALLOW 6,724,660 Non COVID Response 7,601,029 1,916,659 1,507,500 Non COVID Response 02101 HAZARD ALLOW 1,890,000 160,000 02101 EXCESS WORK LOAD 2,242,000 386,000 1,887,500 Non COVID Response 3,378,052 2,805,261 Non COVID Response 02101 CALL DUTY 473,962 02101 Yearly Increment/Promotion **PERSONNEL COST TOTAL** 188,513,468 65,336,607 176,950,199 2202 **OVERHEAD COST** 220201 TRAVEL& TRANSPORT - GENERAL 22020101 | 02101 | Local Travels and Transport - Training 3,000,000 1,500,000 Non COVID Response 22020102 | 02101 | Local Travel & Transport - Others 2,000,000 Non COVID Response 4,000,000 220202 **UTILITIES - GENERAL** 22020203 02101 Internet Access Charges 750,000 Non COVID Response 1,500,000 MATERIALS & SUPPLIES - GENERAL 220203 22020301 02101 Office Stationeries/Computer Consumables 1,500,000 Non COVID Response 3,000,000 22020302 02101 Books 500,000 Non COVID Response 1,000,000 22020303 | 02101 | newspapers 0 22020304 02101 Magazines & periodicals 22020305 02101 printing of non security documents 7,000,000 3,500,000 Non COVID Response 22020307 02101 drugs/laboratory/medical supplies 1,500,000 Non COVID Response 3,000,000 22020309 02101 Uniforms & Other Clothing 100,000 Non COVID Response 200,000 22020311 02101 food stuff / catering materials supplies 220204 MAINTENANCE SERVICES - GENERAL 22020401 02101 Maintenance of Motor Vehicle/Transport Equipment 1,500,000 Non COVID Response 3,000,000 22020402 02101 Maintenance of Office/Govt. Quarters Furniture 2,000,000 1,000,000 Non COVID Response

MDA: **COLLEGE OF HEALTH TECHNOLOGY NINGI** ADMIN CODE 052110600100 Actual Approved **Economic** Fund **Approved COVID-Responsive** Revised **Details of Expenditure** Expenditure Estimates 2020 Code Code Jan - May 2020 Estimates 2020 or Not 2 Ħ Ħ 1,000,000 Non COVID Response 22020403 02101 Maintenance of Office Building / Resid. Qtrs 2,000,000 22020404 02101 Maintenance of Office / IT Equipments 3,000,000 1,500,000 Non COVID Response 22020406 02101 Other Maintenance Services 220205 TRAINING - GENERAL 22020501 | 02101 | Local Training 2,500,000 Non COVID Response 5,000,000 other services - general 220206 22020601 02101 security services 1,000,000 Non COVID Response 2,000,000 22020603 02101 residential rent 22020605 02101 Cleaning & fumigation services 250,000 Non COVID Response 500,000 22020607 | 02101 | Rescue services 220207 CONSULTING & PROFESSIONAL SERVICES - GEN 22020703 02101 Legal services 22020704 02101 Engineering services 22020705 02101 Architectural services 22020708 02101 Medical consulting 500,000 Non COVID Response 1,000,000 220208 FUEL & LUBRICANTS - GENERAL 2,000,000 1,000,000 Non COVID Response 22020801 02101 Motor Vehicle fuel Cost 1,750,000 Non COVID Response 22020803 02101 Plant / Generator Fuel Cost 3,500,000 220210 MISCELLANEOUS EXPENSES GENERAL 22021001 | 02101 | Refreshment & Meals 1,000,000 500,000 Non COVID Response 22021002 02101 Honorarium & Sitting Allowance 4,000,000 2,000,000 Non COVID Response 22021003 02101 publicity & advertisements 125,000 Non COVID Response 250,000 22021004 02101 medical expenses-local 22021006 02101 postages & courier services 100,000 50,000 Non COVID Response 22021007 | 02101 | welfare packages 5,000,000 2,500,000 Non COVID Response 22021008 02101 subscription to professional bodies 53,000,000 26,785,000 Non COVID Response 285,000 220501 parastatals 22050102 02101 Meal Subsidy to Government Schools 110,050,000 285,000 55,310,000 **OVERHEAD COST TOTAL** RECURRENT EXPENDITURE TOTAL 65,621,607 298,563,468 232,260,199

MDA:	DRUGS	S AND MEDICAL CONSUMABLES MANAGEMENT AGEN	CY	ADMIN CODE	052111300100	
Economic Code	Fund Code	Details of Expenditure	Approved Estimates 2020	Actual Expenditure Jan - May 2020	Approved Revised Estimates 2020	COVID-Responsive or Not
2			N	N	N	
21		PERSONNEL COST				
2101		SALARIES AND WAGES				
210101		SALARIES AND WAGES				
21010101	02101	Basic Salary	11,799,382.68	5,397,836	12,088,239	Non COVID Response
	02101	CONHESS 20% Increment	2,321,310.12	722,839	2,174,686	Non COVID Response
	02101	Hazard	1,380,000.00	575,000	1,380,000	Non COVID Response
	02101	Teaching.	392,532.00	65,422	359,821	Non COVID Response
	02101	Yearly Increment/Promotion	0.00	0	0	
		PERSONNEL COST TOTAL	15,893,225	6,761,097	16,002,746	
2202		OVERHEAD COST				
220201		TRAVEL& TRANSPORT - GENERAL				
		Local Travel & Transport: Training	1,500,000		, ,	Non COVID Response
	02101	Local Travel & Transport - Others	2,000,000	30,000	2,230,000	Non COVID Response
220202		UTILITIES - GENERAL			0	
		Electricity Charge	200,000		100,000	Non COVID Response
		Telephone Charge			0	
		Internet Access Charge	500,000		250,000	Non COVID Response
		SATELLITE BROADCASTING ACCESS CHARGES			0	
		Water Rate	100,000	11,900		Non COVID Response
	02101	SOFTWARE CHARGE/LICENCE RENEWAL	250,000	90,000	125,000	Non COVID Response
220203		MATERIALS & SUPPLIES - GENERAL			0	
		Office Stationares/Comp. Consumable	500,000	30,000		Non COVID Response
22020302			250,000		•	Non COVID Response
		News Papers	150,000		150,000	Non COVID Response
		MAGAZINE AND PRIODICALS	0		0	
		Printing of Non Security Document	7,000,000			Non COVID Response
		PRINTING OF SECURITY DOCUMENT	5,000,000			Non COVID Response
22020307		Drugs/laboratory/ Medical Supplies (Rev)	200,000,000			COVID Response
	02101	Uniform and Other Clothing	100,000		50,000	Non COVID Response
220204		MAINTENANCE SERVICES - GENERAL	. ====		0	
		Maintenance of Motor Vehicle/Transport Equipment	1,500,000	408,000		Non COVID Response
		Maintenance of Office/Government Quarters Furniture	400,000			Non COVID Response
22020403	02101	Maintenance of Office Building / Residential Qtrs	2,000,000		1,000,000	Non COVID Response

MDA: **ADMIN CODE** DRUGS AND MEDICAL CONSUMABLES MANAGEMENT AGENCY 052111300100 Actual **Approved** Economic Fund **Approved COVID-Responsive Details of Expenditure Expenditure** Revised Code Code Estimates 2020 Jan - May 2020 Estimates 2020 or Not 2 Ħ Ħ 22020404 02101 Maintenance of Office / IT Equipments 250,000 125,000 Non COVID Response 22020405 02101 Maintenance of Plants/Generators 1,000,000 500,000 Non COVID Response 22020406 02101 Other Maintenance Services 400,000 74,000 200,000 Non COVID Response 220205 TRAINING - GENERAL 22020501 02101 Local Training 500,000 Non COVID Response 1,000,000 220206 **OTHER SERVICES - GENERAL** 22020605 02101 Cleaning & Fumigation Services 150,000 Non COVID Response 300,000 220207 CONSULTING & PROFESSIONAL SERVICES - GEN 350,000 175,000 Non COVID Response **22020702** | 02101 | Information Technology Consulting 22020708 02101 Medical Consulting 0 220208 FUEL & LUBRICANTS - GENERAL 22020801 02101 Motor Vehicle fuel Cost 2,000,000 1,000,000 Non COVID Response 22020803 | 02101 | Plant / Generator Fuel Cost 500,000 250,000 Non COVID Response 220209 FINANCIAL CHARGES - GENERAL 22020901 | 02101 | Bank Charges (Other Than Interest) 500,000 250,000 Non COVID Response 220210 MISCELLANEOUS EXPENSES GENERAL 22021001 02101 Refreshment & Meals 32,000 500,000 Non COVID Response 1,000,000 22021002 02101 Honorarium & Sitting Allowance 2,000,000 1,500,000 Non COVID Response 22021003 02101 Publicity & Advertisements 300,000 300,000 Non COVID Response 22021006 | 02101 | postages & courier services 25,000 Non COVID Response 50,000 22021007 | 02101 | welfare packages 1,500,000 1,500,000 Non COVID Response 30,000 22021014 02101 Annual Budget Expenses Administration 232,600,000 **OVERHEAD COST TOTAL** 705,900 275,377,000 291,379,746 RECURRENT EXPENDITURE TOTAL 248,493,225 7,466,997

MDA: SPECIALIST HOSPITAL BAUCHI ADMIN CODE 052111500100

10/11		SI ECIALISI IIOSI II AE BAOCIII		/IDI IIII CODE	032111300100		
Economic Code	Fund Code	Details of Expenditure	Approved Estimates 2020	Actual Expenditure Jan - May 2020	Approved Revised Estimates 2020	COVID-Responsive or Not	
2			N	N	N		
21		PERSONNEL COST					
2101		SALARIES AND WAGES					
210101		SALARIES AND WAGES					
21010101	02101	BASIC SALARY	245,527,440	100,887,221	243,766,798	Non COVID Response	
	02101	Rent Subsidy Allowance	101,160	47,168	104,080	Non COVID Response	
	02101	Transport Allowance	30,348	14,150	31,224	Non COVID Response	
	02101	Utility Allowance	13,488	6,289	13,877	Non COVID Response	
	02101	Hazard Allowance	11,469,996	3,519,165	10,754,996	Non COVID Response	
	02101	Meal Subsidy	5,796	2,090	5,601	Non COVID Response	
	02101	Call Duty Allowance	29,720,688	11,572,900	29,293,460	Non COVID Response	
	02101	Health /Professional Non Clinical Allowance	1,427,040	594,600	1,427,040	Non COVID Response	
	02101	Shift Duty Allowance Across MDAs	10,300,692	3,974,478	10,167,782	Non COVID Response	
	02101	Teaching Allowance Across MDAs	15,443,232	5,852,610	15,177,245	Non COVID Response	
	02101	Furniture Allowance	23,604	11,006	24,285	Non COVID Response	
		Specialist Allowance Non Percentage	3,679,056	1,532,941	3,679,057	Non COVID Response	
	02101	CONHESS 20% Increment	37,675,556	13,745,779	38,694,679	Non COVID Response	
		PERSONNEL COST TOTAL	355,418,096	141,760,396	353,140,125		
2202		OVERHEAD COST					
220201		TRAVEL& TRANSPORT - GENERAL					
22020102	02101	Local Travel & Transport - Others	10,000,000	254,000	5,254,000	Non COVID Response	

ADMIN CODE

052111500100

MDA:

SPECIALIST HOSPITAL BAUCHI

Actual **Approved Approved** Economic Fund **COVID-Responsive** Expenditure Revised **Details of Expenditure** Estimates 2020 Code Code Jan - May 2020 Estimates 2020 or Not Ħ 2 Ħ Ħ 220202 **UTILITIES - GENERAL** 22020203 | 02101 | Internet Access Charges 1,200,000 600,000 Non COVID Response 220203 MATERIALS & SUPPLIES - GENERAL 22020301 02101 Office Stationeries/Computer Consumables 2,500,000 410,000 1,660,000 Non COVID Response 200,000 Non COVID Response 22020304 02101 Magazines & Periodicals 50,000 32,000 22020305 02101 Printing of Non Security Documents 5,000,000 4,000,000 Non COVID Response 1,200,000 220204 **MAINTENANCE SERVICES - GENERAL** 22020401 | 02101 | Maintenance of Motor Vehicle/Transport Equipment 10,000,000 9,728,400 15,000,000 Non COVID Response 22020402 02101 Maintenance of Office/Government Quarters Furniture 3,000,000 2,204,375 Non COVID Response 1,501,875 10,000,000 20,000,000 Non COVID Response 22020406 02101 Other Maintenance Services 867,000 220205 TRAINING - GENERAL 22020501 | 02101 | Local Training 2,000,000 228,000 1,228,000 Non COVID Response **CONSULTING & PROFESSIONAL SERVICES - GEN** 220207 22020701 02101 Financial Consulting 22020708 02101 Medical Consulting 30,000,000 9,555,000 29,755,000 Non COVID Response

MDA: **BACATMA** ADMIN CODE 052111600100 Actual **Approved** Economic Fund **Approved COVID-Responsive Details of Expenditure** Expenditure Revised Estimates 2020 Code Code Jan - May 2020 Estimates 2020 or Not Ħ Ħ Ħ 2 21 PERSONNEL COST 2101 SALARIES AND WAGES 210101 SALARIES AND WAGES 21010101 02101 BASIC SALARY 88,916,703 42,511,254 92,321,436 Non COVID Response 1,780,000 4,400,000 Non COVID Response 02101 HARZARD ALLOWANCE 4,440,000 02101 SHIFFING DUTY ALLOWCE 473,134 1,674,723 Non COVID Response 1,812,401 02101 CALL DUTY ALLOWANCE 4,022,384 1,342,800 3,822,468 Non COVID Response 02101 TEACHING ALLOWANCE 2,643,549 2,393,636 Non COVID Response 821,949 02101 S/DUTY 2,643,549 315,423 2,140,373 Non COVID Response 02101 Yearly Increment/Promotion 104,478,585 **PERSONNEL COST TOTAL** 47,244,559 106,752,637 2202 **OVERHEAD COST** 220201 TRAVEL& TRANSPORT - GENERAL 22020101 02101 local travel & transport: training 2,500,000 1,250,000 Non COVID Response 22020102 02101 Local Travel & Transport - Others 1,500,000 900,000 Non COVID Response 220202 UTILITIES - GENERAL 22020201 02101 Electricity Charges 300,000 500,000 Non COVID Response 22020203 | 02101 | internet access charges 0 200,000 Non COVID Response 100,000 Non COVID Response 22020205 | 02101 | Water Rates 0 220203 MATERIALS & SUPPLIES - GENERAL 0 22020301 02101 Office Stationeries/Computer Consumables 500,000 Non COVID Response 1,000,000 22020304 | 02101 | Magazines & Periodicals 0

MDA: **BACATMA** ADMIN CODE 052111600100 Actual Approved Fund Economic **Approved Details of Expenditure** Revised **COVID-Responsive** Expenditure Code Code Estimates 2020 Jan - May 2020 Estimates 2020 or Not 2 Ħ Ħ 22020305 02101 Printing of Non Security Documents 400,000 200,000 Non COVID Response 22020307 | 02102 | Drugs & Medical Supplies 22020310 02101 Teaching Aid/Instruction Materials 0 22020309 02101 Uniform & Other Clothing 0 220204 **MAINTENANCE SERVICES - GENERAL** 1,000,000 22020401 02101 Maintenance of Motor Vehicle/Transport Equipment 250,000 500,000 Non COVID Response 22020402 02101 Maintenance of Office/Government Quarters Furniture 250,000 Non COVID Response 500,000 22020403 02101 Maintenance of Office Building / Residential Qtrs 100,000 Non COVID Response 22020406 02101 Other Maintenance Services 200,000 220205 TRAINING - GENERAL 22020501 | 02101 | Local Training 750,000 Non COVID Response 1,500,000 220208 FUEL & LUBRICANTS - GENERAL 22020801 02101 Motor Vehicle fuel Cost 1,000,000 30,000 530,000 Non COVID Response 298,000 Non COVID Response 22020803 02101 Plant / Generator Fuel Cost 500,000 48,000 220210 MISCELLANEOUS EXPENSES GENERAL 22021001 02101 Refreshment & Meals 1,000,000 500,000 Non COVID Response 22021002 02101 Honorarium & Sitting Allowance 1,220,000 Non COVID Response 2,000,000 220,000 22021003 02101 Publicity & Advertisements 200,000 Non COVID Response 22021021 02101 Special Days/Celebrations 3,000,000 500,000 Non COVID Response

OVERHEAD COST TOTAL

RECURRENT EXPENDITURE TOTAL

16,400,000

120,878,585

548,000

47,792,559

8,498,000

115,250,637

MDA: **HEALTH CONTRIBUTARY MANAGEMENT AGENCY** ADMIN CODE 052100200100 Actual **Approved** Economic Fund **Approved COVID-Responsive Details of Expenditure** Expenditure Revised Code Code **Estimates 2020** Jan - May 2020 or Not **Estimates 2020** 2 M M M 21 PERSONNEL COST 2101 SALARIES AND WAGES 210101 SALARIES AND WAGES 21010101 02101 B/SALARY 0 HAZARD ALLOWANCE **PERSONNEL COST TOTAL** 0 0 **OVERHEAD COST** 2202 220201 TRAVEL& TRANSPORT - GENERAL 22020101 02101 Local Travel & Transport - Training 3,000,000 1,500,000 Non COVID Response 22020102 | 02101 | Local Travel & Transport - others 585,750 1,287,000 Non COVID Response 2,500,000 220202 **UTILITIES - GENERAL** 22020201 02101 Electricity 112,000 Non COVID Response 144,000 50,000 22020202 02101 Telephone 22020203 | 02101 | Internet Charges 22020204 02101 Satelites Broadcasting Access Charges 22020205 02101 Water Rates 100,000 50,000 Non COVID Response 22020208 02101 License Renewal MATERIALS & SUPPLIES - GENERAL 220203 22020301 02101 Office Stationeris/Computer Consumables 2,500,000 1,391,100 Non COVID Response 164,100 22020302 02101 Books 22020303 | 02101 | Newspaper 22020304 02101 Magazines & Periodicals 22020305 02101 Printing of Non Security Documents 1,000,000 500,000 Non COVID Response 251,000 22020308 02101 | Field & Campaign Materials supply 500,000 Non COVID Response 1,000,000 220204 MAINTENANCE SERVICES - GENERAL 22020401 02101 Maintenance of motor vehicle/Transport Equipment 1,000,000 Non COVID Response 2,000,000 22020402 02101 Maintenance of office furniture 150,000 300,000 22020403 02101 Maintenance of office building/residential guarters 22020404 02101 Maintenance of Office/IT Equipment 22020405 02101 Maintenance of Plant/Generators 1,000,000 531,800 Non COVID Response 31,800 22020406 02101 Other maintainance Services 3,000,000 1,126,350 1,770,100 Non COVID Response

MDA: **HEALTH CONTRIBUTARY MANAGEMENT AGENCY ADMIN CODE** 052100200100 Actual Approved Fund Economic **Approved** Expenditure Revised **COVID-Responsive Details of Expenditure** Estimates 2020 Code Code Jan - May 2020 Estimates 2020 or Not 2 Ħ Ħ Ħ 220205 TRAINING - GENERAL 22020501 02101 Local Training 3,000,000 1,985,000 1,500,000 Non COVID Response 220206 OTHER SERVICES GENERAL 22020601 02101 Security Services 1,000,000 Non COVID Response 2,000,000 480,000 22020605 02101 Cleaning and Fumigation Services 100,000 Non COVID Response 200,000 12,000 CONSULTING & PROFESSIONAL SERVICES - GEN 220207 22020702 02101 Information Technology Consulting 0 22020708 02101 Medical Consulting 22020701 02101 Financial consulting 220208 FUEL & LUBRICANTS - GENERAL 22020801 02101 Motor Vehicle fuel Cost 2,000,000 1,000,000 Non COVID Response 22020803 02101 Plant / Generator Fuel Cost 1,500,000 750,000 Non COVID Response 220209 FINANCIAL CHARGES - GENERAL 22020901 | 02101 | Bank Charges 300,000 150,000 Non COVID Response 220210 MISCELLANEOUS EXPENSES GENERAL 22021001 02101 Refreshment & Meals 0 22021002 02101 Honorarium & Sitting Allowances 360,000 Non COVID Response 22021003 02101 Publicity & Advertisement 100,000 10,000 10,000 Non COVID Response 22021007 02101 Welfare Packages 2,000,000 829,000 1,000,000 Non COVID Response 22021014 02102 Annual Budget Expenses and Administration 27,644,000 5,675,000 14,512,000 **OVERHEAD COST TOTAL**

RECURRENT EXPENDITURE TOTAL

27,644,000

5,675,000

14,512,000

MDA:		BAUCHI STATE HEALTH TRUST FUND		ADMIN CODE	052111700100	
Economic Code	Fund Code	Details of Expenditure	Approved Estimates 2020	Actual Expenditure Jan - May 2020	Approved Revised Estimates 2020	COVID-Responsive or Not
2			N	N	N	Ī
21		PERSONNEL COST				
2101		SALARIES AND WAGES				
210101		SALARIES AND WAGES				
	02101	B/SALARY				
21010101	02101	PERSONNEL COST TOTAL	0	0	0	
2202		OVERHEAD COST				†
220201		TRAVEL& TRANSPORT - GENERAL				
22020102	02101	Local Travel & Transport - Others	3,000,000	837,800	2,172,000	Non COVID Response
220202	00101	UTILITIES - GENERAL	200 000		100.000	
22020202 220203	02101	Telephone Charges MATERIALS & SUPPLIES - GENERAL	200,000		100,000	Non COVID Response
220203	02101	Office Stationeries/Computer Consumables	2,500,000	56,000	1 306 000	Non COVID Response
22020301	02101	Rooks	2,300,000	30,000	1,300,000	Non COVID Response
22020302	02101	Magazines & Periodicals	Ŏ		300.000	Non COVID Response
		Printing of non Security Document	750,000		375,000	Non COVID Response
22020306	02101	Printing of Security Documents	1,000,000	60,000		Non COVID Response
22020307	02101	Drugs & Medical Supplies	2,000,000	,	200,000	Non COVID Response
220204		MAINTENANCE SERVICES - GENERAL			0	
22020401	02101	Maintenance of Motor Vehicle/Transport Equipment	3,000,000	45,000	1,545,000	Non COVID Response
22020402	02101	Maintenance of Office/Govt .Quarters Furniture	0		0	
22020403	02101	Maintenance of Office Building / Resid.Qtrs Maintenance of Office / IT Equipments	0		U	
22020404	02101	Maintenance of Office / 11 Equipments	1,000,000		500 000	Non COVID Response
22020405	02101	Other Maintenance Services	2,500,000	1,569,100		Non COVID Response
220205	02101	TRAINING - GENERAL	2,300,000	1,303,100	2,313,100	Non COVID Response
22020501	02101	Local Training	3,000,000		1,500,000	Non COVID Response
220208		FUEL & LUBRICANTS - GENERAL			0	
22020801	02101	Motor Vehicle fuel Cost	2,500,000	85,000	335,000	Non COVID Response
22020803	02101	Plant / Generator Fuel Cost	3,000,000	24,000	524,000	Non COVID Response
220207	02101	CONSULTING & PROFESSIONAL SERVICES - GEN	_		0	
22020708	02101	Medical Consulting Financial Consulting	0		0	
22020 701 220210	02101	MISCELLANEOUS EXPENSES GENERAL				
	02101	Refreshment & Meals	n		1 000 000	Non COVID Response
		Honorarium & Sitting Allowance	500,000	465,000		Non COVID Response
22021003	02101	Publicity & Advertisements	0	.55,500	500,000	Non COVID Response
22021014	02101	Annual Budget Expenses	0		500,000	Non COVID Response
		OVERHEAD COST TOTAL	24,950,000	3,141,900	15,201,100	
		RECURRENT EXPENDITURE TOTAL	24,950,000	3,141,900	15,201,100	

MDA: MINISTRY OF YOUTH AND SPORTS DEVELOPMENT ADMIN CODE 053900100100

1DA:	IAIT	NISIRI OF TOUTH AND SPORTS DEVELOPMENT		ADMIN CODE	022300100100	
Economic Code	Fund Code	Details of Expenditure	Approved Estimates 2020	Actual Expenditure Jan - May 2020	Approved Revised Estimates 2020	COVID-Responsive or Not
2			N	N	N	
21		PERSONNEL COST				
2101		SALARIES AND WAGES				
210101		SALARIES AND WAGES				
21010101	02101	Basic Salary	128,289,198	127,337,455	150,000,000	Non COVID Response
	02101	Rent Subsidy	9,522,888	4,163,951	9,701,936	Non COVID Response
	02101	Meal Subsidy	542,406	220,089	541,248	Non COVID Response
	02101	Transport Allowance	2,996,396	1,188,486	2,978,809	Non COVID Response
	02101	Utility Allowance	1,331,730	526,105	1,322,647	Non COVID Response
	02101	Furniture Allowance	1,655,393	645,336	1,638,925	Non COVID Response
	02101	Shifting Allowance	5,224,203	3,710,986	7,000,000	Non COVID Response
	02101	Leave Grant	0		0	
		PERSONNEL COST TOTAL	149,562,214	137,792,410	173,183,564	
2202		OVERHEAD COST				
		Local Travel & Transport- Training	5,000,000	26,950	2,526,950	Non COVID Response
22020102	02101	Local Travel & Transport –others	3,000,000		1,500,000	Non COVID Response
	02101	International Travel & Transports:	0		0	
220202		UTILITIES - GENERAL			0	
22020203	02101	internet access charges	0		0	
		Water Rates	0		0	
220203		MATERIALS & SUPPLIES - GENERAL			0	
		Office Stationeries/Computer Consumables	2,000,000	531,145	1,270,000	Non COVID Response
22020302			0		0	
		Magazines & Periodicals	0		0	
		Printing of Non Security Documents	0		0	
		Uniforms & Other Clothing	0		0	
		Teaching Aid/Instruction Materials	0		0	
220204		MAINTENANCE SERVICES - GENERAL			0	
		Maintenance of Motor Vehicle/Transport Equipment	2,000,000			Non COVID Response
22020402	02101	Maintenance of Office/Government Quarters Furniture	500,000		250,000	Non COVID Response

MDA: MINISTRY OF YOUTH AND SPORTS DEVELOPMENT ADMIN CODE 053900100100

MDA:	IAIT	NISTRY OF YOUTH AND SPORTS DEVELOPMENT		ADMIN CODE	053900100100	
Economic Code	Fund Code	Details of Expenditure	Approved Estimates 2020	Actual Expenditure Jan - May 2020	Approved Revised Estimates 2020	COVID-Responsive or Not
2			N	N	#	
22020403	02101	maintenance of office building / residential qtrs	0		0	
		Maintenance of Office / IT Equipments	0		0	
22020405	02101	Maintenance of Plants/Generators	1,500,000	20,000	770,000	Non COVID Response
	02101	Other Maintenance Services	300,000		150,000	Non COVID Response
220205		TRAINING - GENERAL			0	
22020501	02101	Local Training	15,000,000		7,500,000	Non COVID Response
220206		other services - general			0	
22020601	02101	security services	0		0	
220207		CONSULTING & PROFESSIONAL SERVICES - GEN			0	
		engineering services	0		0	
		architectural services	0		0	
		Surveying Services	0		0	
220208		fuel & lubricants - general			0	
		motor vehicle fuel cost	3,000,000	240,500		Non COVID Response
	02101	Plant/Generator Fuel Cost	500000		250,000	Non COVID Response
220209		FINANCIAL CHARGES - GENERAL			0	
	02101	Bank Charges (Other Than Interest)	500,000	188,323	438,323	Non COVID Response
220210		MISCELLANEOUS EXPENSES GENERAL			0	
		refreshment & meals	0		0	
		Honorarium & Sitting Allowance	0		0	
		Publicity & Advertisements	100,000	46,000	96,000	Non COVID Response
		Medical Expenses - Local	0		0	
		Welfare Packages	15,000,000	502,050	8,002,050	Non COVID Response
		subscription to professional bodies	0		0	
		Sporting Activities	20,000,000	11,475,200		Non COVID Response
	02101	Special Day/Celebration	20,000,000		10,000,000	Non COVID Response
220401		LOCAL GRANTS AND CONTRIBUTIONS			0	
22040109	02101	Grants to Communities/NGOs	0		0	
		OVERHEAD COST TOTAL	88,400,000		56,969,023	
		RECURRENT EXPENDITURE TOTAL	237,962,214	150,822,577	230,152,587	

MDA: BAUCHI STATE COMM. FOR YOUTH AND WOMEN REHAB AND DEV. ADMIN CODE 053900200100 Actual Approved Fund Economic Approved **COVID-Responsive Details of Expenditure Expenditure** Revised Code Code Estimates 2020 Jan - May 2020 **Estimates 2020** or Not 2 Ħ Ħ # 21 PERSONNEL COST 2101 SALARIES AND WAGES 210101 SALARIES AND WAGES 21010101 02101 Basic Salary 16,364,759 Non COVID Response 16,080,619 7,174,834 02101 Utillity Allow. 286,993 664,975 Non COVID Response 657,071 02101 Meal Subsidy 279,003 113,718 277,483 Non COVID Response 02101 Rent Subsidy 4,807,256 Non COVID Response 4,687,957 2,152,450 02101 Transport Allow. 1,503,550 645,735 1,515,049 Non COVID Response 942,345 400,543 947,043 Non COVID Response 02101 Furniture Allow. 02101 Enter, Allow. 9,241 3,850 9,241 Non COVID Response 232,592 96,919 232,595 Non COVID Response 02101 Domestic Servant 02101 YESSO Allow. 3,600,000 3,600,000 Non COVID Response 1,500,000 02101 Leave Transport Grant 02101 Yealy Increament/Promotions 12,375,043 **PERSONNEL COST TOTAL** 27,992,379 28,418,402 2202 **OVERHEAD COST** 220201 TRAVEL& TRANSPORT - GENERAL 1,250,000 Non COVID Response 22020101 02101 Local travel & transport: Training 2,200,000 366,000 22020102 02101 Local Travel & Transport - Others 2,500,000 9,707,000 Non COVID Response 2,113,000 220202 **UTILITIES - GENERAL** 22020202 02101 Telephone Charges 0 22020203 02101 Internet Access Charges 4,000,000 Non COVID Response 0 MATERIALS & SUPPLIES - GENERAL 220203 22020301 02101 Office Stationeries/Computer Consumables 7,000,000 6,658,420 12,610,920 Non COVID Response 200,000 Non COVID Response 22020303 | 02101 | Newspapers 22020305 02101 Printing of Non Security Documents 2,000,000 1,362,000 7,362,000 Non COVID Response 22020309 02101 uniforms & other clothing

MDA: BAUCHI STATE COMM. FOR YOUTH AND WOMEN REHAB AND DEV. ADMIN CODE 053900200100 Actual **Approved Fund** Economic **Approved Details of Expenditure** Expenditure Revised **COVID-Responsive** Estimates 2020 Code Code Jan - May 2020 Estimates 2020 or Not 2 Ħ Ħ Ħ 220204 **MAINTENANCE SERVICES - GENERAL** 22020401 | 02101 | Maintenance of Motor Vehicle/Transport Equipment 93,200 2,000,000 5,066,700 Non COVID Response 22020402 02101 Maintenance of Office/Government Quarters Furniture 2,000,000 Non COVID Response 22020403 02101 Maintenance of office building /residential guarters 500,000 7,235,200 Non COVID Response 235,200 22020405 | 02101 | Maintenace of plants / Generators 1,200,000 39,500 4,500,000 Non COVID Response 22020406 02101 Other maintenance services 4,700,000 11,284,550 Non COVID Response 4,144,850 220205 TRAINING - GENERAL 25,024,900 Non COVID Response 22020501 | 02101 | Local Training 50,000,000 750,000 220206 OTHER SERVICES - GENERAL 22020601 02101 Security Services 60,000,000 30,000,000 Non COVID Response 24,900 22020605 02101 Cleaning & Fumigation Services 50,000,000 Non COVID Response 40,000,000 33,035,100 220207 CONSULTING & PROFESSIONAL SERVICES - GEN 22020701 02101 Financial Consulting 0 **220208** | 02101 | fuel & lubricants - general 5,195,000 Non COVID Response 22020801 02101 motor vehicle fuel cost 1,350,000 496,250 22020803 | 02101 | plant / generator fuel cost 1,500,000 390,000 6,260,000 Non COVID Response financial charges - general 220209 22020901 02101 bank charges (other than interest) 300,000 300,000 Non COVID Response 220210 miscellaneous expenses general 5,365,000 Non COVID Response 22021001 02101 Refreshment & Meals 500,000 396,500 22021002 02101 Honorarium & Sitting Allowance 9,659,400 Non COVID Response 1,300,000 1,206,400 22021003 02101 Publicity & Advertisements 4,970,500 Non COVID Response 2,300,000 2,080,500 22021004 02101 medical expenses-local 22021006 02101 Postages & Courier Services 22021007 | 02101 | welfare packages 11,635,000 Non COVID Response 2,200,000 2,185,000 220401 LOCAL GRANTS AND CONTRIBUTIONS 22040109 02101 Grants to Communities/NGOs 181,550,000 213,626,170 **OVERHEAD COST TOTAL** 55,576,820

209,542,379

67,951,863

242,044,572

RECURRENT EXPENDITURE TOTAL

MDA: **SPORTS COUNCIL** ADMIN CODE 053900300100 Actual **Approved** Economic Fund **Approved COVID-Responsive Details of Expenditure** Expenditure Revised Code Code Estimates 2020 Jan - May 2020 Estimates 2020 or Not 2 Ħ Ħ Ħ 21 PERSONNEL COST 2101 SALARIES AND WAGES 210101 SALARIES AND WAGES 198,679,810 Non COVID Response 21010101 02101 BASIC SALARY 182,498,178 107,434,239 02101 Meal Subsidy 14,016,151 454,736 10,785,365 Non COVID Response 02101 Rent Subsidy 25,967,480 26,030,868 Non COVID Response 10,900,114 02101 Trans. Allow. 7,790,244 3,270,034 7,809,260 Non COVID Response 02101 Utility Allow. 3,470,783 Non COVID Response 3,462,331 1,453,348 4,993,877 02101 Furniture Allow. 1,980,167 4,936,584 Non COVID Response 02101 Entertainment Allow. 15,840 Non COVID Response 15,840 6,600 02101 Domestic Allow 232,604 96,919 232,604 Non COVID Response 02101 Leave Transport Grant 0 02101 | Yearly Increament/Promotion 125,596,157 251,961,114 **PERSONNEL COST TOTAL** 238,976,705 2202 **OVERHEAD COST** 220201 TRAVEL& TRANSPORT - GENERAL 22020102 02101 Local Travel & Transport - Others 5,000,000 2,500,000 Non COVID Response 220202 **UTILITIES - GENERAL** 22020203 | 02101 | Internet Access Charges 0 220203 **MATERIALS & SUPPLIES - GENERAL** 22020301 02101 Office Stationeries/Computer Consumables 500,000 250,000 Non COVID Response 22020302 | 02101 | newspapers 22020305 02101 printing of non security documents 200,000 100,000 Non COVID Response 22020307 02101 Drugs & Medical Supplies 400,000 200,000 Non COVID Response 22020308 02101 field & camping materials supplies 300,000 150,000 Non COVID Response

MDA: **SPORTS COUNCIL** ADMIN CODE 053900300100 Actual Approved Economic Fund Approved **COVID-Responsive Details of Expenditure** Expenditure Revised Code Code Estimates 2020 Jan - May 2020 Estimates 2020 or Not Ħ Ħ Ħ 2 220204 **MAINTENANCE SERVICES - GENERAL** 22020401 | 02101 | Maintenance of Motor Vehicle/Transport Equipment 100,000 1,750,000 Non COVID Response 3,500,000 22020402 02101 Maintenance of Office/Government Quarters Furniture 300,000 150,000 Non COVID Response 22020403 02101 Maintenance of Office Building / Residential Qtrs 0 22020404 02101 Maintenance of Office / IT Equipments 22020405 02101 maintenance of plants/generators 500,000 250,000 Non COVID Response 3,000,000 22020406 02101 Other Maintenance Services 1,625,000 Non COVID Response 143,000 220205 TRAINING - GENERAL 22020501 | 02101 | Local Training 500,000 250,000 Non COVID Response 220206 OTHER SERVICES - GENERAL 22020606 02101 | Cleaning and Fumigation 500,000 250,000 Non COVID Response 220208 fuel & lubricants - general 22020801 02101 motor vehicle fuel cost 5,000,000 2,500,000 Non COVID Response 220210 MISCELLANEOUS EXPENSES GENERAL 22021001 | 02101 | Refreshment & Meals 200,000 100,000 Non COVID Response 22021002 02101 Honorarium & Sitting Allowance 250,000 125,000 Non COVID Response 22021003 02101 Publicity & Advertisements 300,000 150,000 Non COVID Response 22021006 02101 Postages & Courier Services 50,000 25,000 Non COVID Response 22021007 | 02101 | Welfare Packages 0 22021009 02101 Sporting Activities 50,000,000 60,000,000 Non COVID Response 10,342,000 22021021 02101 Special days/celebrations 1,000,000 500,000 Non COVID Response 220401 LOCAL GRANTS AND CONTRIBUTIONS 22040109 02101 Grants to Communities/NGOs 71,500,000 **OVERHEAD COST TOTAL** 10,585,000 70,875,000 310,476,705 136,181,157 322,836,114 RECURRENT EXPENDITURE TOTAL

MDA: WIKKI TOURISTS FOOTBALL CLUB, BAUCHI ADMIN CODE: 053900400100

IIDA.	AATIVIVA	100KISIS 100TBALL CLOB, BAUCHI		ADMIN CODE.	033300700100	
Economic Code	Fund Code	Details of Expenditure	Approved Estimates 2020	Actual Expenditure Jan - May 2020	Approved Revised Estimates 2020	COVID-Responsive or Not
2			N	N	N	
21		PERSONNEL COST				
2101		SALARIES AND WAGES				
210101		SALARIES AND WAGES				
21010101	02101	BASIC SALARY	0		0	<u> </u>
		PERSONNEL COST TOTAL	0	0	0	<u> </u>
2202		OVERHEAD COST				
220201		TRAVEL& TRANSPORT - GENERAL				
22020102	02101	Local Travel & Transport - Others	70,000,000	335,000	30,000,000	Non COVID Response
220202		UTILITIES - GENERAL				
22020203	02101	Internet Access Charges	0		0	
220203		MATERIALS & SUPPLIES - GENERAL				
22020301	02101	Office Stationeries/Computer Consumables	250,000		125,000	Non COVID Response
22020302	02101	newspapers	0		0	
22020305	02101	printing of non security documents	130,000		65,000	Non COVID Response
22020307	02101	Drugs & Medical Supplies	350,000	337,000	487,000	Non COVID Response
22020308	02101	field & camping materials supplies	0		0	
220204		MAINTENANCE SERVICES - GENERAL				
22020401	02101	Maintenance of Motor Vehicle/Transport Equipment	3,000,000	1,071,500	4,000,000	Non COVID Response
22020403	02101	Maintenance of Office Building / Residential Qtrs	500,000	352,500	0	
22020404	02101	Maintenance of Office / IT Equipments	0	0	0	
22020406	02101	Other Maintenance Services	2,000,000	0	1,000,000	Non COVID Response
220205		TRAINING - GENERAL				
22020501	02101	Local Training	2,000,000	100,000	1,000,000	Non COVID Response
220206		OTHER SERVICES - GENERAL				
22020603		Residential Rent	900,000		450,000	Non COVID Response
22020606	02101	Cleaning and Fumigation	370,000		185,000	Non COVID Response

WIKKI TOURISTS FOOTBALL CLUB, BAUCHI **ADMIN CODE:** MDA: 053900400100 **Approved** Actual **Approved** Economic Fund **Details of Expenditure COVID-Responsive** Expenditure Revised Code Code Estimates 2020 Jan - May 2020 **Estimates 2020** or Not 2 Ħ Ħ Ħ 220208 fuel & lubricants - general 22020801 02101 motor vehicle fuel cost 4,000,000 3,107,000 Non COVID Response 1,027,000 FINANCIAL CHARGES-GENERAL 220209 22020901 02101 Bank charges (Other than Interest) 70,000 35,000 Non COVID Response 220210 MISCELLANEOUS EXPENSES GENERAL 22021001 02101 Refreshment & Meals 200,000 72,000 672,000 Non COVID Response 22021002 02101 Honorarium & Sitting Allowance 2,000,000 500,000 Non COVID Response 22021003 02101 Publicity & Advertisements 2,500,000 2,037,000 3,287,000 Non COVID Response 22021004 02101 Medical Expenses - Local 0 22021014 02101 Annual Budget Expenses & Administration 22021007 | 02101 | Welfare Packages 7,000,000 1,490,000 4,490,000 Non COVID Response 22021009 02101 | Sporting Activities 50,000,000 62,237,600 Non COVID Response 37,237,600 220401 LOCAL GRANTS AND CONTRIBUTIONS 22040109 02101 Grants to Communities/NGOs 500,000 250,000 Non COVID Response 145,770,000 **OVERHEAD COST TOTAL** 44,059,600 111,890,600 145,770,000 44,059,600 111,890,600 RECURRENT EXPENDITURE TOTAL

FUNCTIONAL CODE: ADMIN CODE 011100200100

MDA:		DEPUTY G	OVERNOR'S OFFICE			ADMIN CODE	011100200100	
Economic Code	Fund Code	Geo Code	Programme Code	Details of Expenditure	Approved Estimates 2020	Actual Expenditure Jan - May 2020	Approved Revised Estimates 2020	COVID-Responsive or Not
2					N	*	N	
23030101				Rehabilitation / Repairs of Residential Building	100,000,000	0	50,000,000	
	03101	20530203	000001	Renovation of Deputy Governor's Resident	100,000,000	0	50,000,000	Non COVID Response
				CAPITAL EXPENDITURE TOTAL	100,000,000	0	50,000,000	

MDA:	STATE I	BOUNDARY	COMMISSION			ADMIN CODE	011100300100	
Economic Code	Fund Code		Programme Code	Details of Expenditure	Approved Estimates 2020	Actual Expenditure Jan - May 2020	Approved Revised Estimates 2020	COVID-Responsive or Not
2					N	N	N	
23				CAPITAL EXPENDITURE				
2301				FIXED ASSETS PURCHASED				
230101				PURCHASE OF FIXED ASSETS - GENERAL				
23010112	03101	20530203		purchase of office furniture and fittings	0		0	
23010113	03101	20530203		purchase of computers	0		0	
23010114	03101	20530203		purchase of computer printers	0		0	
23010115	03101	20530203		purchase of photocopying machines	0		0	
23010117	03101	20530203		purchase of shredding machines	0		0	
23010118	03101	20530203		purchase of scanners	0		0	
23010119	03101	20530203	000002	purchase of power generating set	2,000,000		1,000,000	Non COVID Response
23010123	03101	20530203	000003	purchase of fire fighting equipment	500,000		250,000	Non COVID Response
23010125				purchase of library books & equipment	0	0	0	
	03101	20530203	18090000151023	Purchase of Books and other related Equipments for Boundary Activities.	0		0	
23010133				Purchases of Surveying Equipment	30,000,000	0	15,000,000	
	03101	20530203	18090000041031	Purchase of Survey Equipments for Boundary Demarcation and other Activities	30,000,000		15,000,000	Non COVID Response
230201				Contruction/Provision of Fixed Assets - General				
23020106				Construction of Dispensary	0	0	0	
	03101	20510517		Construction of Dispensary at Yautare in Darazo LGA	0		0	
	03101	20531807		Construction of Dispensary at Ribina in Toro LGA	0		0	
				Construction of One Block of Class rooms And Store at Hanafari	-			
23020107	03101	20521105		Jama'are LGA	0	0	0	
23020116				Construction of Solar Borehole Construction of Solar Boreholes Along Boubdary Towns and	0	0	0	
	03101	20521110		Communities.	0		0	
23020122				Construction of Boundary Pillars/ Right of Ways	24,000,000	0	12,000,000	
	03101	20530200	18090000051054	(both inter and intra State, Local Government/District boundaries)	24,000,000		12,000,000	Non COVID Response
230501				ACQUISITION OF NON TANGIBLE ASSETS				
23050101	03101	20530200		research and development	0		0	
23050102	03101	20530200		computer software acquisition	0		0	
23050103	03101	20530200		monitoring and evaluation	0		0	
23050104	03101	20530200		anniversaries/celebrations	0		0	
				CAPITAL EXPENDITURE TOTAL	56,500,000	0	28,250,000	

FUNCTIONAL CODE:70133

MDA:	BUDGET	MONITOR	ING. PRICE INTELI	IGENCE AND PUBLIC PROCUREMENT UNIT		ADMIN CODE:	011101000100	
Economic Code	Fund Code		Programme Code		Approved Estimates 2020	Actual Expenditure Jan - May 2020	Approved Revised Estimates 2020	COVID-Responsive or Not
2					N	N	N	
23				CAPITAL EXPENDITURE				
2301				FIXED ASSETS PURCHASED				
230101				PURCHASE OF FIXED ASSETS - GENERAL				
23010104		20530200		PURCHASE MOTOR CYCLES	0		0	
23010105	03101	20530200		PURCHASE OF MOTOR VEHICLES	0		0	
23010112	03101	20530200	19130000062010	PURCHASE OF OFFICE FURNITURE AND FITTINGS	1,000,000		500,000	Non COVID Response
23010113	03101	20530200	19130000072011	PURCHASE OF COMPUTERS	5,000,000	2,996,800	5,000,000	Non COVID Response
23010114	03101	20530200	19130000082012	PURCHASE OF COMPUTER PRINTERS	1,000,000		500,000	Non COVID Response
23010123	03101	20530200		PURCHASE OF FIRE FIGHTING EQUIPMENT	0		0	
23010125	03101	20530200		PURCHASE OF LIBRARY BOOKS & EQUIPMENT	0		0	
23010128	03101	20530200		PURCHASE OF SECURITY EQUIPMENT	0		0	
23010130	03101	20530200		PURCHASE OF RECREATIONAL FACILITIES	0		0	
23010133	03101	20530200		PURCHASES OF SURVEYING EQUIPMENT	0		0	
230201				CONST. / PROVISION OF FIXED ASSETS - GENERAL				
23020101	03101	20530200		CONSTRUCTION / PROVISION OF OFFICE BUILDINGS	0		0	
23020103		20530200		Construction/Provision of Electricity	0		0	
23020105		20530200		Construction/Provision of Water Facility	0		0	
23020118			000009	Construction/Provision of Infrastructure	7,000,000		10.000.000	Non COVID Response
23020110	03101	20330200	000003		7,000,000		10/000/000	Non COVID Response
				REHABILITATION / REPAIRS OF FIXED ASSETS - GENERAL			0	
23030104	03101	20530200		REHABILITATION / REPAIRS - WATER FACILITIES			0	
23030121	03101	20530200		REHABILITATION / REPAIRS OF OFFICE BUILDINGS	0		0	
230501				ACQUISITION OF NON TANGIBLE ASSETS			0	
				RESEARCH AND DEVELOPMENT	0		0	
23050102	03101	20530200	19130000106185	COMPUTER SOFTWARE ACQUISITION	3,000,000		60,000,000	Non COVID Response
23050103				MONITORING AND EVALUATION	0		0	
23050103				MARGIN FOR INCREASE IN COST	0		0	
				CAPITAL EXPENDITURE TOTAL	17,000,000	2,996,800	76,000,000	

FUNCTIONAL CODE:70111
ADMIN CODE 0111013

MDA:	GOVER	NOR'S OFFI	CE			ADMIN CODE 011101300100					
Economic Code	Fund Code	Geo Code	Programme Code	Details of Expenditure	Approved Estimates 2020	Actual Expenditure Jan - May 2020	Approved Revised Estimates 2020	COVID-Responsive or Not			
2					N	N	N				
23				CAPITAL EXPENDITURE							
2301				FIXED ASSETS PURCHASED							
230101				PURCHASE OF FIXED ASSETS - GENERAL							
23010101				Purchase/Acquisition of Land	20,000,000	8,000,000	15,000,000				
	03101	20530200	07130000112001	Purchase of Land in Bauchi	20,000,000	8,000,000	15,000,000	Non COVID Response			
23010109				Purchase of Generator	0	0	0				
	03101	20530200	07130000632017	Purchase of Generator in the SSG's Office	0		0				
23010112				Purchase of Office Furniture and Fittings	3,000,000	0	8,500,000	Non COVID Response			
	03101	20530204	07130000642010	Furnishing of Emirs Palaces Bauchi	0		0				
	03101	20530202	07130000652010	Furnishing of Government Guest houses	0		0				
	03101	73700000	07130000662010	Furnishing at Liaison Office Abuja	0		0				
		73700000	07130000662010	Furnishing and Equipping of Bauchi Broadcasting Services (BBS) Executive Chairman's Office			7,000,000				
	03101	73700000	07130000122010	Furnishing of SDGs Office	3,000,000		1,500,000	Non COVID Response			
23010113				Purchase of Computers	0	0	0				
	03101	20530200	07130000672011	Purchase of Computers	0		0				
2302				CONSTRUCTION / PROVISION							
230201				CONST. / PROVISION OF FIXED ASSETS - GENERAL							
23020101				Construction / Provision of Office Buildings	430,000,000	100,000,000	400,000,000				
	03101	20530210	07130000132039	Construction of Hajj Camp	430,000,000	100,000,000	400,000,000	Non COVID Response			
	03101	700000	07130000702039	Construction of New Liaison Office Abuja	0		0				

MDA:	GOVER	NOR'S OFFI	CE			ADMIN CODE	011101300100	
Economic Code	Fund Code	Geo Code	Programme Code	Details of Expenditure	Approved Estimates 2020	Actual Expenditure Jan - May 2020	Approved Revised Estimates 2020	COVID-Responsive or Not
2					N	N	N	
23020118				Construction / Provision of Infrastructure	1,011,000,000	10,201,937	1,512,000,000	
	03101	20530200		Special Projects	11,000,000	10,201,937	12,000,000	Non COVID Response
				Aids and Grants				
	03101	20530200	07130000142052	SDG (Sustainable Development Goals)	500,000,000		250,000,000	Non COVID Response
	03101	20530200	07130000152052	SDG (Counterpart Funding (CF)	500,000,000		250,000,000	Non COVID Response
	03101	20530200	07130000142052	COVID 19 Enforcement and other Related Matters	0		1,000,000,000	COVID Response
23020127				Construction of ICT Infrastructures	0	0	0	
	03101	20530203		Construction of ICT Infrastructures (ICT Bureau)	0		0	
2303				REHABILITATION / REPAIRS				
230301				REHABILITATION / REPAIRS OF FIXED ASSETS - GEN.				
23030101				Rehabilitation / Repairs of Residential Building	65,000,000	0	32,500,000	
	03101	20530203	07130000152060	Rehab and Repairs of Office and Resid. Building for SDGs Office.	5,000,000		2,500,000	Non COVID Response
	03101	20530203	07130000162060	Rehabilitation of Shira LGA Secretariat	60,000,000		30,000,000	Non COVID Response
	03101	73700000		Abuja Liaison Office	0		0	
	03101	20530204		Emir's palaces Bauchi	0		0	
	03101	20530200		Liaison Office Kaduna	0		0	
23030121				Rehabilitation / Repairs of Office Buildings	0	0	0	
	03101	20530200		Improvement of Government House	0		0	
	03101	20530200		Renovavtion of CSC Building	0		0	
				CAPITAL EXPENDITURE TOTAL	1,529,000,000	118,201,937	1,968,000,000	

FUNCTIONAL CODE:70133
ADMIN CODE 011101

MDA:	SEMA					ADMIN CODE	011101300200	
Economic Code	Fund Code	Geo Code	Programme Code	Details of Expenditure	Approved Estimates 2020	Actual Expenditure Jan - May 2020	Approved Revised Estimates 2020	COVID-Responsive or Not
2					N	N	N	
23				CAPITAL EXPENDITURE				
2301				FIXED ASSETS PURCHASED				
230101				PURCHASE OF FIXED ASSETS - GENERAL				
23020118				Construction / Provision of Infrastructure	100,000,000	0	450,000,000	
	03101	20530200	06130000170361	Intervention in Construction and Provision of Infrastructures to Victims of Disasters.	100,000,000		50,000,000	Non COVID Response
	03102	20530201	06130000170361	Palliatives (COVID 19 Response)	0		400,000,000	COVID Response
23030103				Rehabilitation / Repairs - Housing	50,000,000	0	25,000,000	
	03101	20530200	06130000180361	Rehabilitation and Repairs of Houses.	50,000,000		25,000,000	Non COVID Response
				CAPITAL EXPENDITURE TOTAL	150,000,000	0	475,000,000	

FUNCTIONAL CODE:70111 ADMIN CODE 011101300400

MDA:		BAUCHI ST	TATE SOCIAL INVE	STMENT OFFICE		ADMIN CODE	011101300400	
Economic Code	Fund Code	Geo Code	Programme Code	Details of Expenditure	Approved Estimates 2020	Actual Expenditure Jan - May 2020	Approved Revised Estimates 2020	COVID-Responsive or Not
2					N	N	N	
2301				FIXED ASSETS PURCHASED				
230101				PURCHASE OF FIXED ASSETS - GENERAL				
23010104	03101	20530200	19130000192004	Purchase of Motor Cycles	20,000,000		10,000,000	Non COVID Response
23010112	03101	20530200		Purchase of Office Funiture and Fittings	0		0	
23010113	03101	20530200	19130000202010	Purchase of Computers	10,000,000		5,000,000	Non COVID Response
23010114	03101	20530200	19130000212011	Purchase of Computer Printers	500,000		250,000	Non COVID Response
23010115	03101	20530200		Purchase of Photocpy Machines	0		0	
23010117	03101	20530200		Purchase of Shredding Machines	0		0	
23010119	03101	20530200		Purchase of Power Generating Sets	0		0	
23010105	03101	20530200		Purchase of Fire Fighting Equipments	0		0	
23010126	03101	20530200		Purchase of Sporting/ Gaming Equipments	0		0	
23010128	03101	20530200		Purchase of Security Equipments	0		0	
				AIDS AND GRANTS				
23020118				Construction / Provision of Infrastructure	1,234,701,392	0	320,000,000	
	03102	20530200	09130000222052	Bauchi State Investment Fund	1,000,000,000	0	20,000,000	Non COVID Response
	03101	20530200	09130000232052	Bauchi State Investment Fund (Counterpart Funding)	200,000,000		20,000,000	Non COVID Response
				CARES Project	0		180,000,000	COVID Response
	03101	20530200	09130000242052	State Women Poultry Empowerment Programme (COVID 19 Response)	34,701,392		100,000,000	COVID Response
				CAPITAL EXPENDITURE TOTAL	1,265,201,392	0	335,250,000	

MDA:	CIVIL S	ERVICE CO	MMISSION			ADMIN CODE	011101300500	
Economic Code	Fund Code	Geo Code	Programme Code	Details of Expenditure	Approved Estimates 2020	Actual Expenditure Jan - May 2020	Approved Revised Estimates 2020	COVID-Responsive or Not
2					N	N	N	
23				CAPITAL EXPENDITURE				
2302				construction / provision				
230201				construction / provision of fixed assets - general				
23020105				construction / provision of water facilities	7,000,000	0	4,500,000	
	03101	20530200	30130000252043	Drilling of Borehole [Well]	7,000,000		4,500,000	Non COVID Response
	03102	20530200		Overhead tank of 500,000.00 Gallons.	0		0	
230301				REHAB./ REPAIRS OF FIXED ASSETS - GENERAL				
23030121	03101	20530200	05130000310139	rehabilitation / repairs of office buildings	25,000,000	0	20,000,000	Non COVID Response
2305				OTHER CAPITAL PROJECTS				
230501				ACQUISITION OF NON TANGIBLE ASSETS				
23050102	03101	20530200	30130000262086	computer software acquisition	25,000,000		17,000,000	Non COVID Response
				CAPITAL EXPENDITURE TOTAL	57,000,000	0	41,500,000	

MDA:	LOCAL (GOVERNME	NT SERVICE COMM	SSION		ADMIN CODE	011101300600	
Economic Code	Fund Code	Geo Code	Programme Code	Details of Expenditure	Approved Estimates 2020	Actual Expenditure Jan - May 2020	Approved Revised Estimates 2020	COVID-Responsive or Not
2					N	N	N	
230101				PURCHASE OF FIXED ASSETS GENERAL				
23010112				Purchase of Office Funutures and Fittings	1,000,000	0	500,000	
	03101	20530200		Purchase of Visitors Chairs (Dan'iya Ward)	0		0	
	03101	20530200	30130000272010	Purchase of Comfrence Hall Table (Dan'iya Ward)	1,000,000		500,000	Non COVID Response
	03101	20530200		Purchase of Executive Table with Extension (Dan'iya Ward)	0		0	
23010113				Purchase of Computer	0	0	0	
	03101	20530200		Purchase of 5 Laptop Computers (Dan'iya Ward)	0		0	
23010114				Purchase of Computer Printers	0	0	0	
	03101	20530200		Purchase of 2 Printers (Dan'iya Ward)	0		0	
23010115				Purchase of Photocopy Machines	1,200,000	0	600,000	
	03101	20530200	30130000282013	Purchase of 2 Photocopy Machines (Dan'iya Ward)	1,200,000		600,000	Non COVID Response
23010117				Purchase of Shredding Machine	0	0	0	
	03101	20530200		Purchase of 2 Shredding Machine (Dan'iya Ward)	0		0	
23010118				Purchase of Scanners	0	0	0	
	03101	20530200		Purchase of 3 Scanners (Dan'iya Ward)	0		0	
23010119				Purchase of Power Generating Sets	7,000,000	0	3,500,000	
	03101	20530200	30130000292017	Purchase of 60 (KVA) Power Generating Sets (Dan'iya Ward)	7,000,000		3,500,000	Non COVID Response
23010132				Purchase of Security Equipments	0	0	0	
	03101	20530200		Purchase of Security Equipments (Dan'iya Ward)	0		0	
230201				CONST./PROVISION OF FIXED ASSET GEN.				
23020127				Construction of ICT Infrastructures				
	03101	20530200		Const. of ICT Infrastr. In 3 Senatorial Districts of Bauchi State.	0		0	
230501				ACQUISITION OF NON TANGIBLE ASSETS				
23050102				Computer Software Acquisition	0	0	0	
	03101	20530200		Acquisition of Web Site and E-mail Saver	0		0	
				CAPITAL EXPENDITURE TOTAL	9,200,000	0	4,600,000	

MDA:	STATE INDEPENDENT ELECTORAL COMMISSION ADMIN CODE 011101300700							
Economic Code	Fund Code	Geo Code	Programme Code	Details of Expenditure	Approved Estimates 2020	Actual Expenditure Jan - May 2020	Approved Revised Estimates 2020	COVID-Responsive or Not
2					N	N	N	
23				CAPITAL EXPENDITURE				
2301				FIXED ASSETS PURCHASED				
230101				PURCHASE OF FIXED ASSETS - GENERAL				
23010104				purchase motor cycles	17,000,000	0	8,500,000	
	03101	20530200	05130000300104	48 Motorcycles for BASIEC Headquarters	17,000,000		8,500,000	Non COVID Response
23010105				purchase of motor vehicles	0	0	0	
	03101	20530200		Hilux for Headquarters	0		0	
23010108				purchase of buses	0	0	0	
	03101	20530200		Headquarters	0		0	
	03101	20510108		Misau Senatorial Zone	0		0	
	03101	20521200		Katagum Senatorial Zone	0		0	
23010132	03101	20530200		purchase of security equipment	0		0	
23010112	03101	20530200		Purchase of Office Furniture and Fittings	0		0	
23010113	03101	20530200		Purchase of Computers	0		0	
23010114	03101	20530200		Purchase of Computer Printers	0		0	
23010115	03101	20530200		purchase of photocopying machines	0		0	
23010118	03101	20530200		Purchase of Scanners	0		0	
23010119	03101	20530200		Purchase of Power Generating Set	0		0	
23010123	03101	20530200		purchase of fire fighting equipment	0		0	
230201				CONST./ PROVISION OF FIXED ASSETS - GENERAL				
23020101				construction / provision of office buildings	0	0	0	
	03101	20510108		Const. of Office Building at 3 Senatorial Districts of Bauchi State.	0		0	
230301				REHAB./ REPAIRS OF FIXED ASSETS - GENERAL				
23030121	03101	20530200	05130000310139	rehabilitation / repairs of office buildings	25,000,000	0	12,500,000	Non COVID Response
23020118				Construction / Provision of Infrastructure	1,000,000,000	0	500,000,000	
	03101	20530200	05130000320152	Election Projects	1,000,000,000		500,000,000	Non COVID Response
				CAPITAL EXPENDITURE TOTAL	1,042,000,000	0	521,000,000	

MDA:	AGENC	/ EOD ODDL	IANS AND VULNER	ARI E CHILIDDEN		ADMIN CODE	011101300800	
Economic Code	Fund Code		Programme Code	Details of Expenditure	Approved Estimates 2020	Actual Expenditure Jan - May 2020	Approved Revised Estimates 2020	COVID-Responsive or Not
2					N	N	N	
23				CAPITAL EXPENDITURE				
2301				FIXED ASSETS PURCHASED				
230101				PURCHASE OF FIXED ASSETS - GENERAL				
23010104				Purchase Motor Cycles	0	0	0	
	03101	20530203	001627	Purchase of Motor Cycles to OVC headquarters in Dan'iya ward Bauchi	0		0	
23010105	03101	2053200	001628	Purchase of Motor Vehicles	0		0	
23010112				Purchase of Office Furniture and Fittings	0	0	0	
	03101	20530203		Purchase of offices chairs	0		0	
23010113				Purchase of Computers	0	0	0	
	08306	20530203		Purchase of Computers	0		0	
23010114				Purchase of computer printers	0	0	0	
	03101	20530203		Purchse of 20 (units) of Computes Printers to OVC headquters in Dan'iya ward Bauchi	0		0	
23010115				Purchase of photocopying machines	4,000,000	0	2,000,000	
	03101	20530203	000032	Purchase of 10 (units) of photocopying machines to OVC headquarters in Dan'iya ward Bauchi	4,000,000		2,000,000	Non COVID Response
23010120				Purchase of canteen / kitchen equipment	34,200,000	0	17,100,000	
	03101	20530200	000033	Purchase of Kitchen equipment to skill acquisition centers Accross the State.	34,200,000		17,100,000	Non COVID Response
23010123	03101	20530203	000034	Purchase of fire fighting equipment	2,700,000		1,350,000	Non COVID Response
23010125	03101	20530200	000035	Purchase of Library Books and Equipments	10,000,000		5,000,000	Non COVID Response
23010126	08306	20530200	000036	Purchase of Sporting /Gaming Equipments	8,000,000			Non COVID Response
23010124				Purchase of teaching / learning aid equipment	7,000,000	0	12,000,000	
	03101	20530203	000036	Purchase of Scholastic Materials	7,000,000		12,000,000	Non COVID Response
23010128	03101			Purchase of security equipment	7,000,000	0	3,500,000	
	03101	20530203	000037	Purchase of Security equipments to OVC headquarters at Dan'iya ward Bauchi	7,000,000			Non COVID Response
23010130				Purchase of recreational facilities	7,000,000	0	3,500,000	
	03101	20530203	000038	Bauchi State Orphanage Nursery and Primary School.	7,000,000		3,500,000	Non COVID Response
23010129				Purchase of Industrial Equipment	32,000,000	0	16,000,000	
	08306	20530203	000039	Purchase of Equipments for OVC Skill Acquisitions Centres Accross the State.	32,000,000			Non COVID Response

FUNCTIONAL CODE:71090

AGENCY FOR ORPHANS AND VULNERABLE CHILDREN ADMIN CODE 011101300800 MDA: Actual **Approved Economic** Fund Approved Geo Code Programme Code **Details of Expenditure** Expenditure Revised COVID-Responsive Code Code Estimates 2020 Jan - May 2020 Estimates 2020 or Not 2 N Ħ Ħ 2302 **CONSTRUCTION / PROVISION** 230201 CONST. / PROVISION OF FIXED ASSETS - GENERAL 23020102 Construction/Provision of Residential Buildings 0 0 0 0 03101 20530203 0 Const. of Res. Houses Accross the State for OVCs. 100,000,000 23020107 Const./Provisions of Public Schools 50,000,000 08306 20530200 000040 Construction/Provision of 3 Skills Acquisition Centres Across the State. 100,000,000 50,000,000 Non COVID Response **23020111** 03101 20530200 000041 Const./Provisions of Libraries 5,000,000 2,500,000 Non COVID Response 3,500,000 **23020112** 03101 20530200 000042 Const./Provision of Sporting Facilities 1,750,000 Non COVID Response 23020118 Const. / Provision of Infrastructure 195,000,000 142,500,000 Const. and Provision of Infrastructure in the 7 Thematic Areas of OVC Intervention (Public Officers/Civil Servants Contribution to 08306 20530200 000043 OVC (Trust Funds)) 70,000,000 30,000,000 Non COVID Response Integrated Child Health and Social Services (USAID Project) 50,000,000 Non COVID Response 08306 20530200 000044 100,000,000 Integrated Child Health and Social Services (USAID Project) 03101 | 20530203 000045 Counterpart Funding 25,000,000 12,500,000 Non COVID Response 03101 | 20530203 000045 International Organization for Relief Welfare and Development 50,000,000 Non COVID Response 0 08306 23050103 20530203 000046 **Monitoring and Evaluation** 0 **CAPITAL EXPENDITURE TOTAL** 415,400,000 261,200,000

MDA:	MINICI	DV OF SDE	CIAL DUTIES			ADMIN CODE 011101900100			
Economic Code	Fund Code		Programme Code	Details of Expenditure	Approved Estimates 2020	Actual Expenditure Jan - May 2020	Approved Revised Estimates 2020	COVID-Responsive or Not	
2					N	N	N		
23				CAPITAL EXPENDITURE					
2301				FIXED ASSETS PURCHASED					
230101				PURCHASE OF FIXED ASSETS - GENERAL					
23010105				Purchase of Motor Vehicles	0	0	0		
23010112	03101	20530200	000047	Purchase of Office Furniture and Fittings	5,000,000		2,500,000	Non COVID Response	
23010113	03101	20530200		Purchase of Computers	0		0		
23010114	03101	20530200		Purchase of Computer Printers	0		0		
23010115	03101	20530200		Purchase of Photocopying Machine	0		0		
23010118	03101	20530200		Purchase of Scanners	0		0		
23010119	03101	20530200		Purchase of Power Generating Set	0		0		
23010120	03101	20530200		Purchase of Fire Fighting Equipments	0		0		
23020118				Construction /Provision of Infrastructure	550,000,000	0	250,000,000		
	03101	20530200	02090000480546	Special Projects	550,000,000		250,000,000	Non COVID Response	
23030101	03101	20510802		Rehabilitation/Repairs of Residential Building	0	0	0		
	03101	20530200		Rehabilitation and Repairs of Residential Buildings Across the State Including Governor's Lodges and Liaisons Offices	0		0		
230501				Acquisition of Non-Tangible Assets					
23050103	03101	20530203		Monitoring and Evaluation	0		0		
				CAPITAL EXPENDITURE TOTAL	555,000,000	0	252,500,000		

						TONCTIONAL CODE		
MDA:	OFFICE	OF THE CH	IEF OF STAFF			ADMIN CODE	011110500100	
Economic Code	Fund Code	Geo Code	Programme Code	Details of Expenditure	Approved Estimates 2020	Actual Expenditure Jan - May 2020	Approved Revised Estimates 2020	COVID-Responsive or Not
2					N	*	N	
23				CAPITAL EXPENDITURE				
2301				FIXED ASSETS PURCHASED				
230101				PURCHASE OF FIXED ASSETS - GENERAL				
23010112				Purchase of Furniture and Fittings	50,000,000	0	15,000,000	
	03101	20530200	000049	Purchase of Furniture and Fittings	30,000,000		15,000,000	Non COVID Response
	03101	20530200	000050	Provision of Furniture at Liason Offices	20,000,000		0	
23020118				Construction / Provision of Residential Buildings	0	0	0	
	03101	20530200		construction of residential Accommodation.	0		0	
23030102				Construction / Provision of Office Buildings	0	0	0	
	03101	20530200		Construction of Offices in Liaison Offices	0	0	0	
				Additional Liaison Offices and others Places	0		0	
				Aids and Grants				
23020118				Construction / Provision of Infrastructure	0	0	0	
	03101	20530200		FGN Social Investment Programme	0		0	
	03101	20530200		Counterpart Funding (Social Investment Programme)	0		0	
	03101	20530200		SDG (Sustainable Development Goals)	0		0	
	03101	20530200		SDG (Counterpart Funding (CF)	0		0	
23030101				Rehabilitation/Repairs Residential Bulding	100,000,000	0	0	
	03101		000051	Rehabilition of Government Lodges.	100,000,000		0	
				CAPITAL EXPENDITURE TOTAL	150,000,000	0	15,000,000	

MDA: MINISTRY OF RELIGIOUS AFFAIRS AND SOCIAL WELFARE

FUNCTIONAL CODE:70840 ADMIN CODE 015400

015400100100

Economic Code	Fund Code	Geo Code	Programme Code	Details of Expenditure	Approved Estimates 2020	Actual Expenditure Jan - May 2020	Approved Revised Estimates 2020	COVID-Responsive or Not
2					*	N	#	
23				CAPITAL EXPENDITURE				
2301				FIXED ASSETS PURCHASED				
230101				PURCHASE OF FIXED ASSETS - GENERAL				
23010112				Purchase of Office furniture and fittings	5,000,000	0	2,500,000	
	3101	20530200		Purchase motor cycles	0		0	
	3101	20530215		Purchase of office furniture and fittings at HQT in Makama (B)	0		0	
	3101	20530200	1408000052109	Blind Workshop Centres across the state	5,000,000		2,500,000	Non COVID Response
23010129				purchase of industrial equipment	50,000,000	0	25,000,000	
	03101	20530200		Procurement of Slashing Machine Bauchi, BH.LGA.	0		0	
	3101	20530200	14080000530126	Blind Workshop	50,000,000		25,000,000	Non COVID Response
	3101	20530200		Procurement of slashing machine across the state	0		0	
23010113	3101	20530600		Purchase of computers	0	0	0	
23010114	3101	20530600		Purchase of computer printers	0		0	
23010115	03101	20530600		purchase of photocopying machines	0		0	
23010119				Purchase of power Generating Set	2,500,000	0	1,250,000	
	03101	20530215	1408000540116	Generating Set at S.D.I Ningi (250KVA)	2,500,000		1,250,000	Non COVID Response
	03101	20530200		Purchase of equipments for training across the state	0		0	
				CONSTRUCTION / PROVISION				
230201				CONST/ PROVISION OF FIXED ASSETS - GENERAL				
23020101				Construction / Provision of Office Buildings	0	0	0	
	03101	20511400		Construction of office Building Misau, Misau LGA	0		0	
23020102				Construction/Provision of Office/Residential Buildings	0	0	0	
	3101	20511515		Construction of New Remand home across the state	0		0	
23020118				Construction / Provision of Infrastructure	100,000,000	0	300,000,000	
	03101	20511400		Construction/provision of Infrastructure Misau, Misau LGA.	0		0	
	03101	20521219		Const/provision of Infrastructure Azare/Tsakuwa/Kofar Gabas, KTG LGA.	0		0	
	03101	20530200		CARES Project	0		100,000,000	COVID Response
	03101	21020162	38020000550352	Old age financial assistance scheme (COVID 19 Response)	100,000,000		200,000,000	COVID Response

MDA:		MINISTRY	OF RELIGIOUS AF	FAIRS AND SOCIAL WELFARE		ADMIN CODE	015400100100	
Economic Code	Fund Code	Geo Code	Programme Code	Details of Expenditure	Approved Estimates 2020	Actual Expenditure Jan - May 2020	Approved Revised Estimates 2020	COVID-Responsive or Not
2					N	Ħ	N	
23020126				construction/provision of cemeteries	100,000,000	0	40,000,000	
	03101	20530200		Construction and Provision of Cemeteries	0		0	
	03101	20530200	38020000560358	Construction and Provision of Cemeteries	50,000,000		20,000,000	Non COVID Response
	03101	20530200	14080000570138	Construction/Provision of public schools auditorium, male hostels and wall fencing of S.D.I Ningi	50,000,000		20,000,000	Non COVID Response
	03101	20530200		Construction of lecture hall at SDI Ningi	0		0	
	03101	20530200		Construction/provision of Cemeteries across the state	0		0	
23030121				Rehabilitation/Repairs of Office buildings	0	0	50,000,000	
	03101	20530200		Rehabilitation Blind Workshop across the state	0		0	
	03101	20530200		Rehabilitation/Repairs of Zonal Office across the state	0		50,000,000	Non COVID Response
2305				OTHER CAPITAL PROJECTS			0	
230501				ACQUISITION OF NON TANGIBLE ASSETS			0	
23050103	03101	20530200		monitoring and evaluation	0		0	
				CAPITAL EXPENDITURE TOTAL	257,500,000	0	418,750,000	

					I ONCITONAL CODE IN COST			
MDA:	MUSLIN	MS PILGRIM	IS WELFARE BOAR	D		ADMIN CODE	015400300100	
Economic Code	Fund Code	Geo Code	Programme Code	Details of Expenditure	Approved Estimates 2020	Actual Expenditure Jan - May 2020	Approved Revised Estimates 2020	COVID-Responsive or Not
2					N	¥	N	
23				CAPITAL EXPENDITURE				
2301				FIXED ASSETS PURCHASED				
23010112				purchase of office furniture and fittings	0	0	0	
	03101	20530200		Purchase of Funitures for MPWB Office and Hajj Camp	0		0	
23010135	03101	20530200	10020000580310	PURCHASE OF SUITCASE	35,000,000		16,000,000	Non COVID Response
23010113	03101	20530200		Purchase of Computers	0		0	
2302				CONSTRUCTION / PROVISION				
230201				CONST. / PROVISION OF FIXED ASSETS - GENERAL				
23020101				construction / provision of office buildings	20,000,000	0	0	
	03101	20530200	10020000600339	Construction of Office Building in Bauchi Local Govt.	20,000,000		0	
2303				REHABILITATION / REPAIRS			0	
230301				REHABILITATION / REPAIRS OF FIXED ASSETS - GEN			0	
23030121				rehabilitation / repairs of office buildings	0	0	10,000,000	
	03101	20530200		Office Building	0		0	
	03101			Rehabilitation of Hajj Camp	0		10,000,000	Non COVID Response
				CAPITAL EXPENDITURE TOTAL	55,000,000	0	26,000,000	·

MDA:	CHRIST	IAN PILGR	IMS WELFARE BOA	RD		ADMIN CODE	015400400100	
Economic Code	Fund Code	Geo Code	Programme Code	Details of Expenditure	Approved Estimates 2020	Actual Expenditure Jan - May 2020	Approved Revised Estimates 2020	COVID-Responsive or Not
2					N	N	N	
23				CAPITAL EXPENDITURE				
2301				FIXED ASSETS PURCHASED				
230101				PURCHASE OF FIXED ASSETS - GENERAL				
23010101	03101	20530200	08020000610301	PURCHASE / ACQUISITION OF LAND	23,000,000		11,500,000	Non COVID Response
23010112	03101	20530200		PURCHASE OF OFFICE FURNITURE AND FITTINGS	0		0	
23010113	03101	20530200		PURCHASE OF COMPUTERS	0		0	
23010135	03101	20530200	08020000620336	PURCHASE OF SUITCASE	9,000,000		5,000,000	Non COVID Response
230201				CONST./ PROVISION OF FIXED ASSETS - GENERAL				
23020101	03101	20530200		CONSTRUCTION / PROVISION OF OFFICE BUILDINGS	0		0	
				CAPITAL EXPENDITURE TOTAL	32,000,000	0	16,500,000	

FUNCTIONAL CODE:70111 ADMIN CODE 011200300100

MDA:	BAUCHI	STATE HO	USE OF ASSEMBLY			ADMIN CODE	011200300100	
Economic Code	Fund Code	Geo Code	Programme Code	Details of Expenditure	Approved Estimates 2020	Actual Expenditure Jan - May 2020	Approved Revised Estimates 2020	COVID-Responsive or Not
2					N	N	N	
23				CAPITAL EXPENDITURE				
2301				FIXED ASSETS PURCHASED				
230101				PURCHASE OF FIXED ASSETS - GENERAL				
23010105	03101	20530206	16130000630405	purchase of motor vehicles	0		0	
23010112	03101	20530206	16130000640410	Purchase of Office Furniture and Fittings	50,000,000		23,000,000	Non COVID Response
23010113	03101	20530206	16130000640411	Purchase of Computers	5,000,000		0	
23010115	03101	20530206	16130000650413	purchase of photocopying machines	1,000,000		500,000	Non COVID Response
23010118	03101	20530206	16130000660416	purchase of scanners	500,000		250,000	Non COVID Response
23010123	03101	20530206	16130000670421	purchase of fire fighting equipment	500,000		250,000	Non COVID Response
23010125	03101	20530206	16130000680423	purchase of library books & equipment	500,000		250,000	Non COVID Response
23010128	03101	20530206	16130000690426	purchase of security equipment	2,000,000		1,000,000	Non COVID Response
2302				CONSTRUCTION / PROVISION				
230201				CONST. / PROVISION OF FIXED ASSETS - GENERAL				
23020102	03101	20530206		Construction/Provision of Residential Buildings	0		0	
23020101	03101	20530206	16130000700439	Construction / Provision of Office Buildings	100,000,000		0	
23020104	03101	20530206		construction / provision of housing	0		0	
23020111	03101	20530206		Construction / Provision of Libraries	0		0	
23020118				Construction / Provision of Infrastructure	0	0	0	
	03101	20530100		Provision of Infrastructure in Alkaleri LGA Constituencies	0		0	
	03101	20530200		Provision of Infrastructure in Bauchi LGA Constituencies	0		0	
	03101	20530300		Provision of Infrastructure in Bogoro LGA Constituencies	0		0	
	03101	20530600		Provision of Infrastructure in Dass LGA Constituencies	0		0	
	03101	20510400		Provision of Infrastructure in Dambam LGA Constituencies	0		0	
	03101	20510500		Provision of Infrastructure in Darazo LGA Constituencies	0		0	
	03101	20510800		Provision of Infrastructure in Ganjuwa LGA Constituencies	0		0	
	03101	20520700		Provision of Infrastructure in Gamawa LGA Constituencies	0		0	
	03101	20520900		Provision of Infrastructure in Giade LGA Constituencies	0		0	
	03101	20521000		Provision of Infrastructure in Itas-Gadau LGA Constituencies				

MDA:	BAUCH	STATE HO	USE OF ASSEMBLY	ADMIN CODE 011200300100				
Economic Code	Fund Code	Geo Code	Programme Code	Details of Expenditure	Approved Estimates 2020	Actual Expenditure Jan - May 2020	Approved Revised Estimates 2020	COVID-Responsive or Not
2					N	N	N	
	03101	20521100		Provision of Infrastructure in Jama'are LGA Constituencies	0		0	
	03101	20521200		Provision of Infrastructure in Katagum LGA Constituencies	0		0	
	03101	20531300		Provision of Infrastructure in Kirfi LGA Constituencies	0		0	
	03101	20511400		Provision of Infrastructure in Misau LGA Constituencies	0		0	
	03101	20511500		Provision of Infrastructure in Ningi LGA Constituencies	0		0	
	03101	20521600		Provision of Infrastructure in Shira LGA Constituencies	0		0	
	03101	20531700		Provision of Infrastructure in T/Balewa LGA Constituencies	0		0	
	03101	20531800		Provision of Infrastructure in Toro LGA Constituencies	0		0	
	03101	20511900		Provision of Infrastructure in Warji LGA Constituencies	0		0	
	03101	20522000		Provision of Infrastructure in Zaki LGA Constituencies	0		0	
2303				REHABILITATION / REPAIRS				
230301				REHABILITATION / REPAIRS OF FIXED ASSETS - GENERAL				
23030121	03101	20530206	16130000710473	Rehabilitation / Repairs of Office Buildings	100,000,000		30,000,000	Non COVID Response
2305				OTHER CAPITAL PROJECTS				
230501				ACQUISITION OF NON TANGIBLE ASSETS				
23050101	03101	20530206		Research and Development	0		0	
23050102	03101	20530206		computer software acquisition	0		0	
23050105	03101	20530206		Annaversaries/Celebration	0		0	
				CAPITAL EXPENDITURE TOTAL	259,500,000	0	55,250,000	

FUNCTIONAL CODE:70111

MDA:	BAUCHI	STATE HO	USE OF ASSEBMLY	SERVICE COMMISSION		ADMIN CODE	101200400100	
Economic Code	Fund Code		Programme Code		Approved Estimates 2020	Actual Expenditure Jan - May 2020	Approved Revised Estimates 2020	COVID-Responsive or Not
2					N	Ħ	N	
23				CAPITAL EXPENDITURE				
2301				FIXED ASSETS PURCHASED				
230101				PURCHASE OF FIXED ASSETS - GENERAL				
23010112	03101	20530218		Purchase of Office Furniture and Fittings	0		0	
23010113	03101	20530218		Purchase of Computers	0		0	
23010114	03101	20530218		Purchase of Computer Printers	0		0	
23010115	03101	20530218		Purchase of Photocopying Machines	0		0	
23010117	03101	20530218		Purchase of Shredding Machines	0		0	
23010118	03101	20530219		Purchase of Scanner	0		0	
23010119	03101	20530218		Purchase of Power Generating Set	0		0	
2302				CONSTRUCTION / PROVISION				
230201				CONST. / PROVISION OF FIXED ASSETS - GENERAL				
23020101	03101	20530218	171300000720485	Construction/Provision of Office Building	30,000,000		15,000,000	Non COVID Response
23020114	03101	20530218	171300000730485	CONSTRUCTION / PROVISION OF ROADS	30,000,000		15,000,000	Non COVID Response
230301				REHABILITATION / REPAIRS OF FIXED ASSETS - GENERAL				
23030121			171300000740485	Rehabilitation / Repairs of Office Buildings	10,000,000		5,000,000	Non COVID Response
				Rehabilitation of Power Generating Set	0		0	
2305				OTHER CAPITAL PROJECTS				
23050101	03101	20530206		Research and Development	0		0	
		20530206		computer software acquisition	0		0	
		20530206		Annaversaries/Celebration	0		0	
	35151	_35552		CAPITAL EXPENDITURE TOTAL	70,000,000	0		

MDA:	MINIST	RY OF INFO	DRMATION AND CO	MMUNICATION		ADMIN CODE	012300100100				
Economic Code	Fund Code	Geo Code	Programme Code	Details of Expenditure	Approved Estimates 2020	Actual Expenditure Jan - May 2020	Approved Revised Estimates 2020	COVID-Responsive or Not			
2					N	N	N				
23				CAPITAL EXPENDITURE							
2301				FIXED ASSETS PURCHASED							
230101				PURCHASE OF FIXED ASSETS - GENERAL							
23010112	03101	20530203		Purchase of Furniture, Electrical & IT Fittings at Hqts. Bauchi.	0		0				
23010129				PURCHASE OF INDUSTRIAL EQUIPMENT.	0	0	0				
	03101	20530203		Purchase of complete set of Editing Machine for Film/Cinema Unit at Hqts. Bauchi. (Dan'iya ward)	0		0				
2302				CONSTRUCTION/PROVISION							
230201				CONSTRUCTION/PROVISION OF FIXED ASSETS-GENERAL							
23020101				Construction/Provision of Office BuildingS	0	0	0				
	03101	20530203		Construction/Provision of Office Building for proposed Government Printing Press at Bauchi. (Dan'iya ward)	0		0				
23020118				CONSTRUCTION/PROVISION OF INFRASTRUCTURE	2,000,000,000	14,626,428	600,000,000				
	03101	20530203	000075	Provision of Digital Studio/Equipment at BATV Hqts. Bauchi. (Miri ward)	1,350,000,000	4,532,925	400,000,000	Non COVID Response			
	03101	20530203	000076	Provision of Digital Studio/Equipment at BRC Hqts. Bauchi (Dan'iya ward)	650,000,000	10,093,503	200,000,000	Non COVID Response			
2305				OTHER CAPITAL PROJECTS							
230501				ACQUISITION OF NON TANGIBLE ASSETS							
23050101	03101	20530203		Research and Development	0		0				
23050103	03101	20530203		Monitoring and Evaluation	0		0				
23050104	03101	20530203		Anniversaries/Celebrations	0		0				
				CAPITAL EXPENDITURE TOTAL	2,000,000,000	14,626,428	600,000,000				

MDA.	DUDEAL	L FOR THEO	DMATION TECHNO	1067		ADMIN CODE:				
Economic Code	Fund Code		Programme Code		Approved Estimates 2020	ADMIN CODE: Actual Expenditure Jan - May 2020	Approved Revised Estimates 2020	COVID-Responsive or Not		
2					*	*	N			
23				CAPITAL EXPENDITURE						
2301				FIXED ASSETS PURCHASED						
230101				PURCHASE OF FIXED ASSETS - GENERAL						
23010112	03101	20530200		PURCHASE OF OFFICE FURNITURE AND FITTINGS	0		0			
23010113	03101	20530200		PURCHASE OF COMPUTERS	0		0			
23010114	03101	20530200		PURCHASE OF COMPUTER PRINTERS	0		0			
23010115	03101	20530200		PURCHASE OF PHOTOCOPYING MACHINES	0		0			
23010117	03101	20530200		PURCHASE OF SHREDDING MACHINES	0		0			
23010118	03101	20530200		PURCHASE OF SCANNERS	0		0			
23010119	03101	20530200		PURCHASE OFPOWER GENERATING SET	0		0			
23010123	03101	20530200		PURCHASE OF FIRE FIGHTING EQUIPMENTS	0		0			
23010128	03101	20530200		PURCHASE OF SECURITY EQUIPMENT	0		0			
230201				CONSTRUCTION / PROVISION OF FIXED ASSETS - GEN.						
23020127	03101	20530200	19130000762026	CONSTRUCTION OF ICT INFRASTRUCTURES	40,000,000		5,000,000	Non COVID Response		
23030121	03101	20530200		REHABILITATION / REPAIRS OF OFFICE BUILDINGS	0		20,000,000	Non COVID Response		
23030102	03101	20530200		REHABILITATION / REPAIRS - ELECTRICITY	0		0			
23020105	03101	20530200		Construction/Provision of Water Facility	0		0			
23030127	03101	20530200	19130000772026	REHABILITATION/REPAIRS- ICT INFRASTRUCTURES	65,000,000		22,500,000	Non COVID Response		
230501				ACQUISITION OF NON TANGIBLE ASSETS			0			
23050101	03101	20530200		RESEARCH AND DEVELOPMENT	0		0			
23050102	03101	20530200	19130000786185	COMPUTER SOFTWARE ACQUISITION	10,000,000		20,000,000	Non COVID Response		
23050103	03101	20530200		MONITORING AND EVALUATION	0		0			
				CAPITAL EXPENDITURE TOTAL	115,000,000	0	67,500,000			

MDA:	MINIST	RY OF TOU	RISM AND CULTUR	RE .		ADMIN CODE	013600100100	
Economic Code	Fund Code		Programme Code		Approved Estimates 2020	Actual Expenditure Jan - May 2020	Approved Revised Estimates 2020	COVID-Responsive or Not
2					Ħ	N	N	
23				CAPITAL EXPENDITURE				
2301				FIXED ASSETS PURCHASED				
230101				PURCHASE OF FIXED ASSETS - GENERAL				
23020101				Construction / Provision of Office Buildings	0	0	0	
	03101	20530206		Conctruction of outpost stations in 13 locations (6 rooms each)	0		0	
	03101	20530206		Construction of Guest Restaurant Sumu Park	0		0	
23020103		20530200		Construction/Provision of Electricity	50,000,000	0	25,000,000	
	03101	20530206	1613000790439	Provision of Solar Power at Yankari GR	50,000,000		25,000,000	Non COVID Response
23020118				CONSTRUCTION/PROVISION OF INFRASTRUCTURE	145,588,000	0	72,794,000	
	03101	20531802	1613000800439	Lame Bura Game Reserve Improvement	30,000,000		15,000,000	Non COVID Response
	03101	20530200		Abubakar Tafawa Balewa Tomb	0		0	
	03101	20530200		Open Air Thearter	0		0	
	03101	20530200		Consultancy Services	0		0	
	03101	20530200	1613000810439	Rebuilding of Museum	40,000,000		20,000,000	Non COVID Response
	03101	20530206	1613000810439	Development of Amusement Park at Yankari	20,000,000		10,000,000	Non COVID Response
	03101	20531802	1613000820439	Construction of Earth Dams at Sumu Park	20,000,000		10,000,000	Non COVID Response
	03101	20530206	1613000830439	Upgrading of Track route and cut lines at Yankari Game Reserve	10,588,000		5,294,000	Non COVID Response
	03101	20531802	1613000840439	Extension of holding area Sumu Park (41km2)	25,000,000		12,500,000	Non COVID Response
23030127				Rehabilitation/Repair of ICT Infrastructure	0	0	0	
	03101	20530206		Rehabilitation/Repair Yankari Mast	0		0	
230501				ACQUISITION OF NON TANGIBLE ASSETS				
23050101	03101	20530200		Research and Development	0		0	
23050103	03101	20530200		Monitoring and Evaluation	0		0	
23050104		20530200		Anniversaries/Celebrations	0		0	
				CAPITAL EXPENDITURE TOTAL	195,588,000	0	97,794,000	

MDA:	OFFICE	OF THE HE	AD OF CIVIL SERV	ICE		ADMIN CODE	012500100100	
Economic Code	Fund Code		Programme Code	Details of Expenditure	Approved Estimates 2020	Actual Expenditure Jan - May 2020	Approved Revised Estimates 2020	COVID-Responsive
2					Ħ	N	Ħ	
23				CAPITAL EXPENDITURE				
2301				FIXED ASSETS PURCHASED				
230101				PURCHASE OF FIXED ASSETS - GENERAL				
23010112				Purchase of Office Furniture and Fittings	0	0	-	
	03101	20530208		Purchase of Office Furniture and Fittings at OHCS	0		0	
23010113				purchase of computers	0	0	0	
	03101	20530208		Purchase of Computer at OHCS	0		0	
23010114	00404	2052222		purchase of computer printers	0	0	_	
22010115	03101	20530208		Purchase of Compute Printers at OHCS	0		0	
23010115	03101	20530208		purchase of photocopying machines	0	0	0	
23010118	03101	20530208		Purchase of Photocopy Machine at OHCS purchase of scanners	0	0	0	
23010118	03101	20530208		Purchase of Scanner at OHCS	0	U	0	
23010119	03101	20330208		purchase of power generating set	0	0	0	
25010115	03101	20530208		Purchase of Power Generating Set at OHCS	0		0	
23020101	00101			Construction / Provision of Office Buildings	70,000,000	0	35,000,000	
	03101	20530208	30130000852039	Construction/Provision of Office Buildings at OHCS	40,000,000		• •	Non COVID Response
	03101	20530208	50150000052005	Construction of Crèche at State Secretariate	0		0	Tron de VID Respons
	03101		30130000862039	Parameter fencing of AUS Bauchi	30,000,000		15,000,000	Non COVID Response
23020114				Construction / Provision of Roads	20,000,000	0	<i>'</i>	'
	03101	20530208	30130000872050	Construction/Provision of Roads at OHCS	20,000,000			Non COVID Response
23020118				Construction / Provision of Infrastructure	0	0	0	
				Construction & Provision of Insfrastructure	0		0	
	03101	20530208		Provision of solar power for inter- come at AUS Bauchi	0		0	
230301				REHAB./ REPAIRS OF FIXED ASSETS - GENERAL				
23030113	03101	20530208	30130000882050	Rehabilitation and Provision of Roads at AUS Bauchi	30,000,000		30,000,000	Non COVID Response
23030121				Rehabilitation / Repairs of Office Buildings	0	0	0	
	03101	20530213		Rehab of Techno Buildings at Adamu Jumba Road Bh	0		0	
	03101	20530219		Rehabilitation of Buildings at CABS Azare	0		0	
230501				ACQUISITION OF NON TANGIBLE ASSETS				
23050103	03101	20530203		Monitoring and Evaluation	0	0	0	
				CAPITAL EXPENDITURE TOTAL	120,000,000	0	75,000,000	

MDA:	OFFICE	OF STATE A	<u>AUDITOR GENERAL</u>	•		ADMIN CODE	014000100100	
Economic Code	Fund Code	Geo Code	Programme Code	Details of Expenditure	Approved Estimates 2020	Actual Expenditure Jan - May 2020	Approved Revised Estimates 2020	COVID-Responsive or Not
2					N	*	N	
23				CAPITAL EXPENDITURE				
2302				CONSTRUCTION / PROVISION				
230201				CONST./ PROVISION OF FIXED ASSETS - GENERAL				
23020101	03101	20530200	21130000891639	construction / provision of office buildings	78,000,000		78,000,000	Non COVID Response
23010106	03101	20530200		purchase of vans	0		0	
23010112	03101	20530200		purchase of office furniture and fittings	0		0	
2305				other capital projects				
230501				acquisition of non tangible assets				
23050102	03101	20530200	21130000901686	computer software acquisition	19,956,064		9,978,032	Non COVID Response
				CAPITAL EXPENDITURE TOTAL	97,956,064	0	87,978,032	

MDA:	OFFICE	OF AUDITO	OR GENERAL FOR L	OCAL GOVERNMENT		ADMIN CODE	014000200100	
Economic Code	Fund Code	Geo Code	Programme Code	Details of Expenditure	Approved Estimates 2020	Actual Expenditure Jan - May 2020	Approved Revised Estimates 2020	COVID-Responsive or Not
2					N	N	N	
2302				construction / provision				
230201				construction / provision of fixed assets - general				
23020101				construction / provision of office buildings	30,000,000	0	15,000,099	
	03101	20530200		Bauchi	0		0	
	03101	20511500		Ningi	0		0	
	03101	20530600		Dass	0		15,000,099	Non COVID Response
	03101	20511400	21130000911639	Misau	15,000,000		0	
	03101	20521200	21130000921639	Katagum	15,000,000		0	
	03101	20521100		Jama'are	0		0	
				CAPITAL EXPENDITURE TOTAL	30,000,000	0	15,000,099	

MDA:		MINISTRY	FOR LOCAL GOVT	AND CHIEFTANCY AFFAIRS		ADMIN CODE	015500100100	
Economic Code	Fund Code	Geo Code	Programme Code	Details of Expenditure	Approved Estimates 2020	Actual Expenditure Jan - May 2020	Approved Revised Estimates 2020	COVID-Responsive or Not
2					N	N	N	
23				CAPITAL EXPENDITURE				
2301				FIXED ASSETS PURCHASED				
230101				PURCHASE OF FIXED ASSETS - GENERAL				
23010104	03101	20530200		Purchase Motor Cycles/Bicycles	0		0	
23010105	03101	20530200		Purchase of Motor Vehicles	0		40,000,000	Non COVID Response
23010112	03101	20530200	000093	purchase of office furniture and fittings	6,000,000		3,000,000	Non COVID Response
23010113	03101	20530200		Purchase of Computers	0		0	
23010114	03101	20530200		purchase of computer printers	0		0	
23010115	03101	20530200		purchase of photocopying machines	0		0	
23010118	03101	20530200		purchase of scanners	0		0	
23010119	03101	20530200		Purchase of Power Generating Set	0		0	
23010123	03101	20530200		purchase of fire fighting equipment	0		0	
2302				CONSTRUCTION / PROVISION				
230201				CONST/ PROVISION OF FIXED ASSETS - GENERAL				
23020101				Construction / Provision of Office Buildings	30,000,000	0	15,000,000	
	03101	20530200	000094	Construction of Warehouse (Store) HQS and Area Offices.	30,000,000		15,000,000	Non COVID Response
23020102				construction / provision of residential buildings	1,020,000,000	0	80,000,000	
	03101	20530200	000095	Construction of Residential Building in Area Offices	20,000,000		10,000,000	Non COVID Response
	03101	20530200	000096	Rehabilitation of 20 LGC Secretariats	1,000,000,000		70,000,000	Non COVID Response
2303				REHABILITATION / REPAIRS				
230301				REHABILITATION / REPAIRS OF FIXED ASSETS - GEN.				
23030101				rehabilitation / repairs of residential building	2,000,000	0	1,000,000	
	03101	20521200	000097	Rehabilitation of Dass Area Office Residential Building	2,000,000		1,000,000	Non COVID Response
2305				OTHER CAPITAL PROJECTS				
230501				ACQUISITION OF NON TANGIBLE ASSETS				
23050101	03101	20530200		research and development	0		0	
23050102	03101	20530200		computer software acquisition	0		0	
23050103	03101	20530200		Monitoring and Evaluation	0		0	
				CAPITAL EXPENDITURE TOTAL	1,058,000,000	0	139,000,000	

FUNCTIONAL CODE:70421 ADMIN CODE

MDA:	A: MINISTRY OF AGRICULTURE AND RURAL DEVELOPMENT ADMIN CODE 021500100100							
Economic Code	Fund Code		Programme Code		Approved Estimates 2020	Actual Expenditure Jan - May 2020	Approved Revised Estimates 2020	COVID-Responsive or Not
2					N	N	N	
23				CAPITAL EXPENDITURE				
2301				FIXED ASSETS PURCHASED				
230101				PURCHASE OF FIXED ASSETS - GENERAL				
2301011	03101	20530203	20530203	Purch. of land and establish of Modern Fish market at Tirwun	50,000,000		25,000,000	Non COVID Response
23010107	,			Purchase of Trucks	0	0	0	
	03101	20530200		Purch. of Trucks and Machineries for Community Dev. Projects.	0		0	
23010127	,			PURCHASE OF AGRICULTURAL EQUIPMENT	602,000,000	11,026,766	254,385,266	
	03101	20530203	20530203	Purchase of Tractors and other Farmg Machineries	500,000,000	7,641,500	200,000,000	Non COVID Response
	03101	20530203		Refurbishing of 32 units of assorted tractors for MANR	32,000,000			Non COVID Response
	03101	20530200		Purchase of Vaccination syringes and Needles.	0	3/303/200	15/505/200	THOM COVID RESPONSE
		20530200		• •	30,000,000		10,000,000	N 001/75 5
	03101	20530200	20530200	Purchase of Pest control chemicals	20,000,000		10,000,000	Non COVID Response
	03101	20521215	20521215	Purch. of Vaccine carriers/Vaccines for Annual Vaccination prog.	50,000,000		25,000,000	Non COVID Response
	03101	20530200		Purchase of feeds for Govt. Livestock farms	0		0	
23010140		20330200	20330200	Purchase of fertilizer/chemicals	220,000,000	0	110,000,000	
23010140	03101	20530203	20530203	Purchase of 15,000 Metric tons of Assorted Fertilizer	220,000,000			Non COVID Response
	03101	20530203		Purchase of Pest control chemicals	220,000,000		110,000,000	Non COVID Response
	03101	20530203		Purchase of Agro-chemicals for Ecto-Parasites	0		0	
	03101	20330203		Purchase of Agro-chemicals for the control of Zoonotic	0		0	
	03101	20530203		Diseases(Turberclosis, Brucellosis)	0		0	
239201				CONSTRUCTION/PROVISION OF FIXED ASSESTS GEN				
23020101		20530101		Construction/provision of office Buildings	0		0	
23020111		20530101		Construction/Provision of Libraries	0	0	0	
	03101	20530101		Construction of Community Development Area Alkaleri	0		0	
23020103		20000101		Construction / Provision of Electricity	370,000,000	0	0	
				Supply/Installation of dedicated Transformers to some Govt.	270,000,000			
	03101	20530200	20530200	Institution and Towns within the State.	20,000,000		0	
	00101	20520206	20520206	Flori I. F. Louis and D. Touil of course dive According Code	252 222 222			
	03101	20530206	20530206	Electr'. Extension and Re-Instil. of communities Across the State.	350,000,000		0	
23020114				Construction / Provision of Roads	2,550,000,000		1,150,000,000	
	09101	20530200		Rural Roads (RAAMP)	2,100,000,000	15,000,000		Non COVID Response
	09101	20530200		RAAM (Counterpart Funding)	350,000,000			Non COVID Response
	09101	20530200		North East Development Commission (Rural Development)	100,000,000		50,000,000	Non COVID Response
	02101	20530200		Rehabilitation and Upgrading of Magama - Gumau - Rishi - Rahama			0	
	03101	20330200		and Rishi - Hayin Kanawa 100km road in Toro L.G.A Construction of 4 cell culverts Linking Bar- Yola Nora - Bununu ward	0		U	
	03101	20530200		of Tafawa Balewa L.G.A	n		n	
				-				

MDA:	MINIST	RY OF AGR	ICULTURE AND RU	RAL DEVELOPMENT		ADMIN CODE	021500100100	
Economic Code	Fund Code	Geo Code	Programme Code	Details of Expenditure	Approved Estimates 2020	Actual Expenditure Jan - May 2020	Approved Revised Estimates 2020	COVID-Responsive or Not
2					N	Ħ	N	
23020118				Construction / Provision of Infrastructure	2,167,000,000	1,000,000	1,083,500,000	
	03101	20530200		Rural Projects	500,000,000		250,000,000	Non COVID Response
	09101	20530200		MEDA	50,000,000		25,000,000	Non COVID Response
	09101	20530200		OXFAM/LINE PROJECT	50,000,000		25,000,000	Non COVID Response
	09101	20530200		FAWOYDI/ACTION AID	50,000,000		25,000,000	Non COVID Response
	09101	20530200		Livestock Productivity and Resilience support Project (L-Press	1,000,000,000		300,000,000	Non COVID Response
	09101	20530200		National Livestock Transformation Plan	400,000,000	1,000,000	200,000,000	Non COVID Response
				CARES Project	0		200,000,000	COVID Response
	03101	20530202		Bauchi Meat Product Company (Dan Dango Ward)	100,000,000		50,000,000	Non COVID Response
	03101	20530202		Bauchi Fertilizer Company Granulator	17,000,000			Non COVID Response
23020113				Construction / Provision of Agricultural facilities	240,000,000	0	130,000,000	
	03101			Construction of Rice Mills in the State	0		0	
	03101			Resuscitation of Groundnut production in the state	0		0	
	03101	20530203		Accelerated Agric development scheme	0		0	
	03101			Livestock Productivity and Resilient proj. L-press (CF)	120,000,000	0	60,000,000	Non COVID Response
	03101	20530200		OCP AFRICA, Bauchi state collaboration	20,000,000			Non COVID Response
	03101	20530200		Construction of stock route in 4 LGAs	0		0	
	03101	20530200		Const. of Solar borehole/Earth Dam in 4 Lives. Farms	0		0	
	03101	20521617		Prov. Of 18ha Grazing pasture	0		0	
	03101	20530217		Construction of surveillance Station and Loading Rump in 8 Markets	0		0	
	03101	20530217			100,000,000		E0 000 000	Non COVID Response
	03101	20530203		Construction of veterinary Hospitals at Bauchi	100,000,000		30,000,000	Non COVID Response
				Construction of new veterinary clinics in 3 LGAs	0		0	
	03101	20510816		Construction of Modern Indoor Fish Hatchery at Gubi Rehabilitation of 2 fish farms	0		0	
220201	03101	20530210		REHABILITATION/REPAIRS OF FIXED ASSETS-GENERAL	U		U	
230301 23030112				Rehabilitation / repairs-Agricultural Facilities	0	0	100,000,000	
23030112				Rehab. and upgrading of Farm service centres and other Agric.	U	U	100,000,000	
	03101	20530210		Infrast. Across the State.	0		0	
				Renovation of Warehouse and Silos			100,000,000	COVID Response
23030102				Rehabilitation / Repairs - Electricity	0	0	0	
	03101	20530200		Rehab. of broken down electrical network in three sen. zones	0		0	
230501				ACQUISITION OF NON TANGIBLE ASSETS				
23050101				Research and development	50,000,000	0	25,000,000	
	03101			Gadan Maiwa Cotton Dev. Project	50,000,000		25,000,000	Non COVID Response
	03101			Groundnut Production (Tiny Oil)	0	<u>-</u>	0	
		20530200		Research and Development.	0		0	
	03101			Youth Empowerment in Agric Prog. (YEAP)	0		0	
23050103	03101	20530200		Monitoring and Evaluation	0		0	
				CAPITAL EXPENDITURE TOTAL	6,249,000,000	27,026,766	2,877,885,266	

						TOTAL CODE, 0421			
MDA:	COLLEG	E OF AGRIC	CULTURE			ADMIN CODE	021500700100		
Economic Code	Fund Code	Geo Code	Programme Code	Details of Expenditure	Approved Estimates 2020	Actual Expenditure Jan - May 2020	Approved Revised Estimates 2020	COVID-Responsive or Not	
2					N	*	N		
23				CAPITAL EXPENDITURE					
2301				FIXED ASSETS PURCHASED					
230101				PURCHASE OF FIXED ASSETS - GENERAL					
23010104	03101	20530201	40010004060404	Purchase of Motor cycle	750,000		375,000	Non COVID Response	
23010105	03101	20530201	40010004070405	Purchase of Motor Vehicles (Birshi Ward)	0		0		
23010112	03101	20530201	40010004080410	purchase of office furniture and fittings	3,000,000		1,500,000	Non COVID Response	
23010113	03101	20530201	40010004090411	purchase of computers	1,250,000		625,000	Non COVID Response	
23010108	03101	20530201	40010004100408	Purchase of Buses (Birshi Ward)	0		0		
2302				CONSTRUCTION / PROVISION					
230201				CONSTRUCTION / PROVISION OF FIXED ASSETS - GENERAL					
23020114	03101	20530201	40010004110450	Construction / Provision of Roads (Birshi Ward)	0		0		
23020101	03101	20530201	40010004120439	Construction/provision of office buildings	20,000,000		10,000,000	Non COVID Response	
23020107	03101	20530201	40010004120439	Construction / Provision of Classroom Block	30,000,000		15,000,000	Non COVID Response	
23020107	03101	20530201	40010004130444	Costruction/provision of hospital / health centres	0		0		
23020118	03101	20530201	40010004140452	Construction/provision of infrastructure	50,000,000		25,000,000	Non COVID Response	
2303				REHABILITATION / REPAIRS					
230301				REHABILITATION / REPAIRS OF FIXED ASSETS - GENERAL					
23030121	03101	20530201	40010004150473	rehabiliation /repairs of office buildings	4,046,191		2,023,096	Non COVID Response	
				CAPITAL EXPENDITURE TOTAL	109,046,191	0	54,523,096		

FUNCTIONAL CODE:70421 ADMIN CODE 021500300100

Economic Code 2 23 2301 230101 23010104 03101 23010107 03101 23010112 03101 23010113 03101	20530203 20530203 20530203 20530203 20530203 20530203 20530203	40010004243511 40010004253512	CAPITAL EXPENDITURE FIXED ASSETS PURCHASED PURCHASE OF FIXED ASSETS - GENERAL purchase motor cycles purchase of trucks purchase of office furniture and fittings	Approved Estimates 2020 ** 0 0	ADMIN CODE Actual Expenditure Jan - May 2020	021500300100 Approved Revised Estimates 2020 ₩	COVID-Responsive or Not
2301 230101 23010104 03101 23010107 03101 23010112 03101 23010113 03101	20530203 20530203 20530203 20530203 20530203	40010004243511 40010004253512	FIXED ASSETS PURCHASED PURCHASE OF FIXED ASSETS - GENERAL purchase motor cycles purchase of trucks purchase of office furniture and fittings	0	*		
23010104 03101 23010107 03101 23010107 03101 23010112 03101 23010113 03101	20530203 20530203 20530203 20530203 20530203	40010004243511 40010004253512	FIXED ASSETS PURCHASED PURCHASE OF FIXED ASSETS - GENERAL purchase motor cycles purchase of trucks purchase of office furniture and fittings			0	
230101 03101 23010104 03101 23010107 03101 23010112 03101 23010113 03101	20530203 20530203 20530203 20530203 20530203	40010004243511 40010004253512	PURCHASE OF FIXED ASSETS - GENERAL purchase motor cycles purchase of trucks purchase of office furniture and fittings			0	
23010104 03101 23010107 03101 23010112 03101 23010113 03101	20530203 20530203 20530203 20530203 20530203	40010004243511 40010004253512	purchase motor cycles purchase of trucks purchase of office furniture and fittings			0	
23010107 03101 23010112 03101 23010113 03101	20530203 20530203 20530203 20530203 20530203	40010004243511 40010004253512	purchase of trucks purchase of office furniture and fittings			0	
23010112 03101 23010113 03101	20530203 20530203 20530203 20530203	40010004243511 40010004253512	purchase of office furniture and fittings	0			
23010113 03101	20530203 20530203 20530203	40010004243511 40010004253512				0	
	20530203 20530203	40010004253512		0		0	
23010114 03101	20530203		Purchase of Computers	0		0	
23010117 03101			purchase of computer printers	0		0	
23010115 03101		40010004263513	purchase of photocopying machines	0		0	
23010119 03101	20530203	40010004273517	purchase of power generating set	0		0	
23010127 03101	20530203		Purchase of Agricultural Equipment	17,445,284	0	8,722,642	Non COVID Response
230201			CONST. / PROVISION OF FIXED ASSETS - GENERAL				
23020113			Construction / Provision of Agricultural Facilities	100,000,000	14,811,453	429,660,580	
03101	20530203	40010004313549	NATSP	100,000,000	14,811,453		Non COVID Response
03101	20530203		NFDP 1	0	,		Non COVID Response
	20530203			0			Non COVID Response
	20530203			0			Non COVID Response
	20530203			0			Non COVID Response
	20530203		NFDP 111 (CARES Project)	0			COVID Response
	20530203			0		0	•
03101	20530203	40010004383549	SG 2000	0		0	
	20530203			0		0	
03101	20530203	40010004403549	UNICEF	0		0	
· · · · · · · · · · · · · · · · · · ·	20530203			0		0	
03101	20530203		Support to Farmers Capital Enhancement	0		0	
230301			REHABILITATION / REPAIRS OF FIXED ASSETS - GEN				
23030101 03101	20530203	40010004483573	rehabilitation / repairs of residential building	0		0	
	20530203		Rehabilitation / Repairs of Office Buildings BASDP	87,935,016		0	
230501			ACQUISITION OF NON TANGIBLE ASSETS				
23050101			Research and Development	0	0	0	
			Seed Multiplication				
03101	20531801	40010004623585	Jama'a Ward BSADP Seed Multi. Nabardo	0		0	
	20510812		Miya South West BSADP Miya Seed Mult.	0		0	
	20522120		Azare Bakin Kasuwa A Ward BSADP Seed Mult.Azare	0		0	
	20530203		Nasarawa South Wailo Seed Multiplication	0		0	
	20530815		Nasarawa South Wailo Seed Mult. (BSADP) Hqts	0		0	
	20530203		Daniya Ward (BSADP Hgs) Bauchi	0		0	
03101	20530203		Daniya Ward (BSADP Hqs) Bauchi	0		0	
33131		. 302003 1003303	CAPITAL EXPENDITURE TOTAL	205,380,300	14,811,453	438,383,222	

MDA:	BASAC					ADMIN CODE	021500300100	
Economic Code	Fund Code	Geo Code	Programme Code	Details of Expenditure	Approved Estimates 2020	Actual Expenditure Jan - May 2020	Approved Revised Estimates 2020	COVID-Responsive or Not
2					N	N	N	
23				CAPITAL EXPENDITURE				
2301				FIXED ASSETS PURCHASED				
230101				PURCHASE OF FIXED ASSETS - GENERAL				
23010105	03101	20530200	40010004690605	purchase of motor vehicles	0		0	
23010106	03101	20530200	40010004700606	purchase of vans	0		0	
23010119	03101	20530200	40010004710617	purchase of power generating set	0		0	
23010127	03101	20530200	40010004720625	Purchase of Agricultural Equipment	0		0	
23010140	03101	20530200	40010004730638	Purchase of Fertilizer/Agrochemical	150,000,000	42,570,100	400,000,000	COVID Response
23010140	03101	20530200		Purchase of Fertilizer/Agrochemical	30,000,000		15,000,000	Non COVID Response
2302				CONSTRUCTION / PROVISION				
230201				CONSTRUCTION / PROVISION OF FIXED ASSETS - GENERAL				
23020101	03101	20530200	40010004740639	Construction/Provision of Office Building	0		0	
23020118	03101	20530200	40010004750652	Construction / Provision of Infrastructure	0		0	
2303				REHABILITATION / REPAIRS				
230301				REHABILITATION / REPAIRS OF FIXED ASSETS - GENERAL				
23030112	03101	20530200	40010004760669	Rehabilitation / Repairs - Agricultural Facilities	0		0	
23030121	03101	20530200	40010004770673	Rehabilitation / repairs of office buildings	0		0	
				CAPITAL EXPENDITURE TOTAL	180,000,000	42,570,100	415,000,000	

MDA:	GALAMI	BI RANCHII	NG COMPANY			ADMIN CODE	021500400100	
Economic Code	Fund Code	Geo Code	Programme Code	Details of Expenditure	Approved Estimates 2020	Actual Expenditure Jan - May 2020	Proposed Revised Estimates 2020	COVID-Responsive or Not
2					N	N	N	
2301				fixed assets purchased				
230101				purchase of fixed assets - general				
23010104	03101	20530200		PURCHASE MOTOR CYCLES	0		0	
23010105	03101	20530200		PURCHASE OF MOTOR VEHICLES	0		0	
23010112	03101	20530200		PURCHASE OF OFFICE FURNITURE AND FITTINGS	0		0	
23010113	03101	20530200	04010004780611	Purchase of Computers	0		0	
23010114	03101	20530200	04010004790612	Purchase of Computer Printer	0		0	
23010115	03101	20530200	04010004800613	Purchase of Photocopying Machine	0		0	
23010119	03101	20530200	04010004810617	Purchase of Power Generating Set	0		0	
23010139	03101	20530200	04010004820637	Purchase of Livestock	50,000,000		25,000,000	Non COVID Response
23010127	03101	20530200	04010004830625	purchase of agricultural equipment	0		0	
23020105	03101	20530200		CONSTRUCTION / PROVISION OF WATER FACILITIES	0		0	
23020113	03101	20530200	04010004840649	construction / provision of agricultural facilities	5,000,000		2,500,000	Non COVID Response
23020122	03101	20530200		CONSTRUCTION OF BOUNDARY PILLARS/ RIGHT OF WAYS	0		0	
2303				rehabilitation / repairs			0	
230301				rehabilitation / repairs of fixed assets - general			0	
23030112	03101	20530200	04010004850669	rehabilitation / repairs - agricicultural facilities	3,000,000		1,500,000	Non COVID Response
23030303	03101	20530200	04010004860662	Rehabilitation/Repair of Housing	0		0	
				CAPITAL EXPENDITURE TOTAL	58,000,000	0	29,000,000	

						I DITCH TOTAL CODE	., 0111	
MDA:	MINIST	RY OF FINA	NCE			ADMIN CODE	022000100100	
Economic Code	Fund Code	Geo Code	Programme Code	Details of Expenditure	Approved Estimates 2020	Actual Expenditure Jan - May 2020	Approved Revised Estimates 2020	COVID-Responsive or Not
2					N	N	N	
23				CAPITAL EXPENDITURE				
2301				FIXED ASSETS PURCHASED				
230101				PURCHASE OF FIXED ASSETS - GENERAL				
23010105	03101	20530200	24130004871905	Purchase of Motor Vehicles	1,000,000,000		500,000,000	Non COVID Response
23010112	03101	20530200	24130004881910	Purchase of Office Furniture and Fittings	0		0	
23010113	03101	20530200	24130004881910	Purchase of Computers	0		0	
2302				CONSTRUCTION / PROVISION				
230201				CONSTRUCTION / PROVISION OF FIXED ASSETS - GENERAL				
23020101	03101	20530200	24130004891939	Construction / Provision of Office Buildings	0		0	
23020118				Construction / Provision of Infrastructure	50,000,000	0	25,000,000	
	03101	20530200		Bauchi State Investment Agency	50,000,000		25,000,000	Non COVID Response
	03101	20530200	12030005860252	Bauchi State Agency for Sustainable Microfinance	0		0	
	03101	20530200		Bauchi Micro-Finance Bank	0		0	
2303				REHABILITATION / REPAIRS				
230301				REHABILITATION / REPAIRS OF FIXED ASSETS - GENERAL				
23030121	03101	20530200	24130004911973	Rehabilitation / Repairs of Office Buildings	30,000,000		15,000,000	Non COVID Response
2305				OTHER CAPITAL PROJECTS				
230501				ACQUISITION OF NON TANGIBLE ASSETS				
23050102	03101	20530200	24130004921986	Computer Software Acquisition	20,000,000		10,000,000	Non COVID Response
				CAPITAL EXPENDITURE TOTAL	1,100,000,000	0	550,000,000	

MDA:	OFFICE	OF THE AC	COUNTANT GENERA	AL .		ADMIN CODE	022000700100	
Economic Code	Fund Code		Programme Code	Details of Expenditure	Approved Estimates 2020	Actual Expenditure Jan - May 2020	Approved Revised Estimates 2020	COVID-Responsive or Not
2					N	N	N	
23				CAPITAL EXPENDITURE				
2301				FIXED ASSETS PURCHASED				
230101				PURCHASE OF FIXED ASSETS - GENERAL				
23010112	03101	20530203		Purchase of Office Furniture and Fittings	4,000,000	3,687,926	50,000,000	Non COVID Response
23010113	03101	20530203		Purchase of Computers	5,600,000	5,532,500	13,000,000	Non COVID Response
23010114	03101	20530203		Purchase of Computer Printers	0		2,000,000	
23010115	03101	20530203		Purchase of Photocopying Machines	0		2,000,000	
23010117	03101	20530203		Purchase of Shredding Machines	0		0	
23010118	03101	20530203		Purchase of Scanners	0		0	
23010132	03101	20530203		purchase of security equipment	20,000,000	13,471,000	15,000,000	Non COVID Response
23010119	03101	20530203		Purchase of Power Generating Set	0		0	
230201				CONSTRUCTION / PROVISION OF FIXED ASSETS - GENERAL				
23020101				Construction / Provision of Office Buildings	0	0	0	
	03101	20520700	21130005011939	Construction of Sub-Treasuries	0		0	
	03101	20530203	21130005061939	Construction of IPSAS Project Office at Treasury Headquarters	0		0	
23020118				CONSTRUCTION / PROVISION OF INFRASTRUCTURE	160,000,000	105,932,400	356,200,000	
	03101	20530203	21130005071952	IFMIS Project	100,000,000	74,132,400	250,000,000	Non COVID Response
	03101	20530203	21130005081952	IPSAS Project	40,000,000	24,300,000	76,200,000	Non COVID Response
	03102	20530203		Implementation of TSA Project	20,000,000	7,500,000	30,000,000	Non COVID Response
	03102	20530203		Construction of Public Conviniences	0		0	
230301				REHABILITATION / REPAIRS OF FIXED ASSETS - GENERAL				
23030121				Rehabilitation / Repairs of Office Buildings	0	0	0	
	03101	20530203	21130005091973	Rehabilitation of Office Treasury Headquarters	0		0	
23030125				Rehabilitation / Repairs of power Generating plant	0	0	0	
	03101	20530203	21130005101977	Rehabilitation of Treasury Headquarters Generating plant	0		0	
23030121				Rehabilitation / Repairs of Office Buildings	0	0	0	
	03101	20530203	21130005111973	Rehabilitation of Sub-Treasuries	0		0	
				CAPITAL EXPENDITURE TOTAL	189,600,000	128,623,826	438,200,000	

BOARD OF INTERNAL REVENUE

MDA:

FUNCTIONAL CODE:70112 ADMIN CODE 022000800100

			AL KLVLINGL			ADMIN CODE	022000000100	
Economic Code	Fund Code	Geo Code	Programme Code	Details of Expenditure	Approved Estimates 2020	Actual Expenditure Jan - May 2020	Approved Revised Estimates 2020	COVID-Responsive or Not
2					N	×	N	
23				CAPITAL EXPENDITURE				
2301				FIXED ASSETS PURCHASED				
230101				PURCHASE OF FIXED ASSETS - GENERAL			_	
23010101		20530200		Purchase and Acquisition of Land	0		0	
23010105				Purchase of Motor Vehicles	0		0	
23010105	03101			Purchase of Motor Cycles	0		10,000,000	
23010112	03101	20530200	23130005142310	purchase of office furniture and fittings	10,000,000		15,000,000	
23010113	03101	20530200	23130005152311	purchase of computers	5,000,000		10,000,000	
23010114	03101	20530200	23130005162312	purchase of computer printers	0		0	
23010115	03101	20530200	23130005172313	purchase of photocopying machines	0		0	
23010117	03101	20530200	23130005182315	purchase of shredding machines	0		0	
23010118	03101	20530200	23130005192316	purchase of scanners	0		0	
23010119	03101	20530200	23130005202317	purchase of power generating set	0		0	
23010124	03101	20530200	23130005212322	purchase of teaching / learning aid equipment	0		0	
23010125	03101	20530200		purchase of library books & equipment	0		0	
230201				CONST. / PROVISION OF FIXED ASSETS - GENERAL				
23020101	03101	20530200	23130005232339	Construction / Provision of Office Buildings	0	0	0	
23020101				Construction of Office Building in selected Areas in the State.	0	0	0	
23020127				construction of ICT infrastructures	50,000,000	60,000	25 060 000	Non COVID Response
23020127	03101	20330200	23130003232333	construction of for minustructures	30,000,000	00,000	25,000,000	Non COVID Response
230301				REHABILITATION / REPAIRS OF FIXED ASSETS - GENERAL				
23030121	03101	20530200	23130005262373	Rehabilitation / Repairs of Office Buildings	30,000,000	500,000	45,000,000	Non COVID Response
2305				OTHER CAPITAL PROJECTS				
230501				ACQUISITION OF NON TANGIBLE ASSETS				
23050101	03101	20530200	23130005272385	research and development	0		5,000,000	Non COVID Response
23050102	03101	20530200	23130005282385	Computer Software Acquisition	100,000,000	97,010,550	150,000,000	Non COVID Response
23050103	03101	20530200	23130005292387	monitoring and evaluation	0		10,000,000	Non COVID Response
23050104	03101	20530200	23130005302388	anniversaries/celebrations	0		0	
23050107	03101	20530200	23130005312389	margin for increases in costs	0		0	
				CAPITAL EXPENDITURE TOTAL	195,000,000	97,570,550	270,060,000	

MDA:	DEBT M	ANAGEMEN	IT AGENCY			ADMIN CODE	022000200100	
Economic Code	Fund Code	Geo Code	Programme Code	Details of Expenditure	Approved Estimates 2020	Actual Expenditure Jan - May 2020	Approved Revised Estimates 2020	COVID-Responsive or Not
2					N	N	N	
23				CAPITAL EXPENDITURE				
2301				FIXED ASSETS PURCHASED				
230101				PURCHASE OF FIXED ASSESTS - GENERAL				
23010104	03101	20530200	000100	Purchase of 1 No. of Motorcycle	400,000		200,000	Non COVID Response
23010112	03101	20530200	000101	Purchase of Office Furniture and Fittings	3,000,000		1,500,000	Non COVID Response
23010113	03101	20530200	000102	Purchase of Computers	2,700,000		1,350,000	Non COVID Response
23010114	03101	20530200	000103	Purchase of Computer Printers	420,000		210,000	Non COVID Response
23010115	03101	20530200	000104	Purchase of Photocopying Machine	550,000		275,000	Non COVID Response
23010117	03101	20530200	000105	Purchase of Shredding Machines	200,000		100,000	Non COVID Response
23010119	03101	20530200	000106	Purchase of Power Generating Set	500,000		250,000	Non COVID Response
2302				CONSTRUCTION / POVISION				
230201				CONSTRUCTION / POVISION OF FIXXED ASSETS GENERAL				
23020101	03101	20530200	000109	Construction / Provision of Office Buildings	2,500,000		1,250,000	Non COVID Response
				CAPITAL EXPENDITURE TOTAL	10,270,000	0	5,135,000	

MDA:	MINIST	RY OF COM	MERCE AND INDUS	STRY		ADMIN CODE	022200100100	
Economic Code	Fund Code		Programme Code	Details of Expenditure	Approved Estimates 2020	Actual Expenditure Jan - May 2020	Approved Revised Estimates 2020	COVID-Responsive or Not
2					N	*	N	
23				CAPITAL EXPENDITURE				
2301				FIXED ASSETS PURCHASED				
230101				PURCHASE OF FIXED ASSETS - GENERAL				
23010104				Purchase Motor Cycles/Bicycles	0	0	0	
	03101	20530203	12030005320204	BH South	0		0	
	03101	20511400	12030005330204	BH Central	0		0	
	03101	20521200	12030005340204	BH North	0		0	
23010108	03101	20521200	12030005340204	Purchase of Buses	0		0	
23010113	03101	20521200	12030005340204	Purchase of computers	0		0	
23010114	03101	20521200	12030005340204	purchase of computer printers	0		0	
23010118	03101	20521200	12030005340204	purchase of scanners	0		0	
23010119	03101	20521200	12030005340204	purchase of power generating set	0		0	
23010140				Purchase of Fertilizer/Agrochemical	0		0	
	03101	20530200	12030005430225	Purchase of Fertilizer Chemicals to Bauchi Fertilizer Blending Co.	0		0	
23010129				purchase of industrial equipment	0	0	0	
	03101	20530200	12030005440227	Kuda Nails for Expansion at Furniture Company	0		0	
2302				CONSTRUCTION / PROVISION				
230201				CONST. / PROVISION OF FIXED ASSETS - GENERAL				
23020101				Construction / Provision of Office Buildings	0		0	
	03101	20530206	12030005510239	Construction/Provision of Office Buildings (GalambI)	0		0	
23020104				Construction / Provision of Housing	70,000,000	0	35,000,000	
	09101	20530216	12030005520242	Federal Mortgage Housing Scheme (Tambari Phase II)	0		0	
	03101	20530216	12030005530242	BOI Matching Fund	0		0	
	03101	20530200	12030005540242	Acquisition of Mustapha Katagum Shopping Complex.	70,000,000		35,000,000	Non COVID Response
23020118				Construction / Provision of Infrastructure	1,071,000,000	0	535,000,000	
				CAPITAL RECEIPTS				
	09101	20530216	12030005540242	Federal Mortgage BanK Loan - Housing Estate	200,000,000		100,000,000	Non COVID Response
	09101	20530216	12030005540242	Loans for Purchase of Buses by Yankari Express	260,000,000		100,000,000	Non COVID Response
	09101	20530216	12030005540242	Commercial Agric Credit Scheme - BAFCO	250,000,000		100,000,000	Non COVID Response
	03101	20530216	12030005650252	Bauchi Hotel Limited [Zaranda Hotel Miri Ward]	0		0	
	03101	20530200		Bauchi State Special Economic Zone	10,000,000		5,000,000	Non COVID Response
	03101			Export Promotion Villages (Alkaler LGA)	10,000,000			Non COVID Response
	03101			Bauchi State Hotel (on Lease)	0		0	·
	03101	20530100		Nigeria Agribusiness and Agro-Industry Dev. Initiative (NAADI)			5,000,000	Non COVID Response
	03101	20530100		Bauchi State Bureau for Privatisation and Economic Reforms				Non COVID Response

MDA: MINISTRY OF COMMERCE AND INDUSTRY

FUNCTIONAL CODE:70411 ADMIN CODE 022200100100

I'IDA.	11211201	<u> </u>	HERCE AND INDU	Z 1 1 1 1 1 1 1 1 1 1 1 1 1 1 1 1 1 1 1		ADMIN CODE	022200100100	
Economic Code	Fund Code	Geo Code	Programme Code	Details of Expenditure	Approved Estimates 2020	Actual Expenditure Jan - May 2020	Approved Revised Estimates 2020	COVID-Responsive or Not
2					Ħ	N	Ħ	
	03101	20522000	12030005670252	Export Promotion Villages (Zaki LGA)	0		0	
	03101	20530203	12030005680252	PVC (Flexible Pipes) Company (Dan Iya Ward)	0		0	
	03101	20530203	12030005690252	Bazamri PVC Tiles Company	0		0	
	03101	20530203	12030005700252	Bauchi Plastic Company (Dan Iya Ward)	130,000,000		50,000,000	Non COVID Response
	03101	20520300	12030005720252	Pavilion at Trade Fair Complex	0		0	
	03101	20530600	12030005760252	Tomato Puree Processing Company	0		0	
	03101	20530200	12030005770252	Bauchi Dry Port	150,000,000		75,000,000	Non COVID Response
	03101	20530200	12030005780252	Industrial Development Centre	0		0	
	03101	20530200	12030005790252	Technological Incubation Centre	0		0	
	03101	20530110	12030005810252	Bauchi Cement Factory (Gwana)	11,000,000		0	
	03101	20530200	12030005810252	Yakari Saving and Loan	0		0	
	03101	20530203	12030005830252	WikkI Hotel and Tours (Protea Hotel Bauchi) Dan'iya Ward	0		0	
	03101	20521213	12030005840252	Egg, Milk and Powder Project in Azare at Madara Ward	0		0	
	03101	20530216	12030005850252	Tambari Housing Unit, Infrastructure	0		0	
	03101	20521200	12030005940252	PPP(Share in Holyphant Coy)	0		0	
	03101	20521200	12030005940252	Bauchi Furniture Company	50,000,000		25,000,000	Non COVID Response
	03101	20521200	12030005940252	Sesame seed(Ridi) processing Coy OLAM at Miya	0		0	
	03101	20530200	12030006120252	Yankari Savings and Loans Limited	0		0	
	03101	20530200	12030006120252	Agency for Sustainable Micro Finance	0		20,000,000	Non COVID Response
230301				REHABILITATION / REPAIRS OF FIXED ASSETS - GEN.				
23030121				Rehabilitation / Repairs of Office Buildings	6,000,000	5,000,000	10,000,000	
	03101	20530206	12030006140273	Rehabilitation/Repairs of Office Buildings (Galambi)	0		0	
	03101	20530207		Rehabilitation of Bauchi State Hotels Jama'are	0		0	
	03101	20530207	12030006150273	Rehabilitation/Repairs of Office Buildings (IBB Square)	6,000,000	5,000,000	10,000,000	Non COVID Response
230501				ACQUISITION OF NON TANGIBLE ASSETS				
23050101				Research and Development	0		0	
23050102		20530200	12030006190286	computer software acquisition	0		0	
23050103	03101	20530200	12030006200287	monitoring and evaluation	0		0	
				CAPITAL EXPENDITURE TOTAL	1,147,000,000	5,000,000	580,000,000	

MDA: MINISTRY OF COOPERATIVES AND SME DEVELOPMENT

FUNCTIONAL CODE:70411 ADMIN CODE 022205100100

MDA.	LITITIO	KI OI COC	TERATIVES AND S	DME DEVELOPMENT		ADMIN CODE	022203100100	
Economic Code	Fund Code	Geo Code	Programme Code	Details of Expenditure	Approved Estimates 2020	Actual Expenditure Jan - May 2020	Approved Revised Estimates 2020	COVID-Responsive or Not
2					N	*	Ħ	
23				CAPITAL EXPENDITURE				
2301				FIXED ASSETS PURCHASED				
230101				PURCHASE OF FIXED ASSETS - GENERAL	70 000 000	0	15 000 000	
23010104	02101	20520202	12020005220204	Purchase Motor Cycles/Bicycles BH South	70,000,000	U	15,000,000	
	03101	20530203 20511400			30,000,000 20,000,000			Non COVID Response Non COVID Response
	03101	20511400		BH Central	20,000,000			Non COVID Response
22010112	03101	20521200	12030005340204		20,000,000		5,000,000	
23010113				Purchase of computers	210,000,000	0	125,000,000	
23010129				purchase of industrial equipment Purchase of Skill Acquisition Tools to Beneficiaries Across the 3	210,000,000	U	125,000,000	
	03101	20530200	12030005460227	Senatorial District of the State.	60,000,000		40.000.000	Non COVID Response
	03101	20530200		Rural Women Empowerment Scheme	150,000,000			Non COVID Response
	03101	20530200		Retirees Empowerment Scheme	130,000,000			Non COVID Response
	03101	20330200	12030003300227	Retirees Empowerment Scheme	0		10,000,000	Non COVID Response
23010139				Purchase of Tricycles (Keke NAPEP Loan COVID 19 Response	200,000,000		1,000,000,000	COVID Response
230201				CONST./ PROVISION OF FIXED ASSETS - GENERAL				
23020118				Construction / Provision of Infrastructure	1,420,000,000	0	1,760,000,000	
	03101	20530200		Bank of Industry Loan	500,000,000		150,000,000	Non COVID Response
	03101	20530200	12030005500227	Bank of Industry Matching Fund	500,000,000		150,000,000	Non COVID Response
				Bank of Industry Loan (NURTW Vehicle Loan COVID 19 Response)			500 000 000	COVID Response
	03101	20530200	12030005870252	Engaging Cooperative Societies for Environmental Sanitation	90,000,000			Non COVID Response
	03101	20330200	12030003070232	Traders and Artisan Associations (COVID 19 Response)	30/000/000			COVID Response
				CARES Project	0		, ,	COVID Response
	03101	20511400	12030007010252	Economic Empowerment Window	100,000,000			Non COVID Response
	03101	20530200		Co-operative Extension Services	0			Non COVID Response
	03101	20530200			10,000,000			Non COVID Response
	03101	20530200		Enterpreneuer Development Programme Equipment	200,000,000			Non COVID Response
	03101	20530200		SMSE Growth Scheme BH South	0			Non COVID Response
	03101	20530200		SMSE Growth Scheme BH Central	0			Non COVID Response
	03101	20530200		SMSE Growth Scheme BH North	0			Non COVID Response
	03101	20511400			10,000,000			Non COVID Response
	03101	20511400		Arewa Ceramic Misau (Misau LGA)	10,000,000			Non COVID Response
	03101	20530202		Alind Nigeria Limited- Right Issues (Dan Dango Ward)	0			Non COVID Response
	3101	20530202		Superco Industries	0			Non COVID Response
230301				REHABILITATION / REPAIRS OF FIXED ASSETS - GEN.				
23030121				Rehabilitation / Repairs of Office Buildings	0		20,000,000	Non COVID Response
230501				ACQUISITION OF NON TANGIBLE ASSETS				
23050102		20530200		computer software acquisition	3,000,000			Non COVID Response
23050103	03101	20530200	12030006200287	monitoring and evaluation	5,000,000			Non COVID Response
				CAPITAL EXPENDITURE TOTAL	1,908,000,000	0	2,924,000,000	

MDA: MINISTRY OF POWER, SCIENCE & TECHNOLOGY

FUNCTIONAL CODE:70133 ADMIN CODE 022800100100

MDA:	MINIST	RY OF POW	ER, SCIENCE & TE	CHNOLOGY		ADMIN CODE	022800100100	
Economic Code	Fund Code	Geo Code	Programme Code	Details of Expenditure	Approved Estimates 2020	Actual Expenditure Jan - May 2020	Approved Revised Estimates 2020	COVID-Responsive or Not
2					N	N	N	
23				CAPITAL EXPENDITURE				
2301				FIXED ASSETS PURCHASED				
230101				PURCHASE OF FIXED ASSETS - GENERAL				
23010101	03101	20530211	25110006281612	purchase / acquisition of land	40,000,000		5,000,000	Non COVID Response
23010112	03101	20530211	25110006281612	Purchase of Office Furniture and Fittings	0		0	
23010113	03101	20530211	25110006281612	Purchase of Computers	0		0	
23010114	03101	20530211	25110006281612	purchase of computer printers	0		0	
23010117	03101	20530211	25110006291615	purchase of shredding machines	0		0	
23010118	03101	20530211	25110006301616	purchase of scanners	0		0	
23010119	03101	20530211	25110006311617	Purchase of Power Generating Set	0		0	
23010129				Purchase of Industrial Equipment	70,000,000	0	208,000,000	
	03101	20530211	25110006341627	Purchase of Transformers	0		200,000,000	Non COVID Response
	03101	20530211	25110006351627	Purchase and Installation of Indutrial Equipments (HEMEDI)	50,000,000		5,000,000	Non COVID Response
	03101	20530200	25110006381627	Purch. of Mat. and Tools for State Technology Incubation Centre	20,000,000		3,000,000	Non COVID Response
23010130				Purchase of Recreational Facilities	0	0	0	
	03101	20530211	25110006391628	Purchase of Recreational Equipments	0		0	
230201				CONST./ PROVISION OF FIXED ASSETS - GENERAL				
23020101				Construction/Provision of Office Building	0	0	0	
	03101	20530211	25110006401639	Const. and Provision of 2 Workshops and Admin Block for HEMEDI	0		0	
23020111				Construction / Provision of Libraries	0	0	0	
	03101	20530211	25110006421647	Construction of Libraries in Science Technical Colleges in the State	0		0	
23020127	03101	20530211		Construction of ICT Infrastructures	0		0	
23020103				Construction / Provision of Electricity	0	0	400,000,000	
	03101	20530200	20530200	Supply/Installation of dedicated Transformers to some Govt. Institution and Towns within the State.	0		,	Non COVID Response
	03101	20530206	20530206	Electr'. Extension and Re-Instil. of communities Across the State.	0		200,000,000	Non COVID Response
	03101	20530206	20530206	Construction of Solar Power Generation.	0		50,000,000	Non COVID Response

MDA:	MINIST	RY OF POW	ER, SCIENCE & TE	CHNOLOGY		ADMIN CODE	022800100100	
Economic Code	Fund Code	Geo Code	Programme Code	Details of Expenditure	Approved Estimates 2020	Actual Expenditure Jan - May 2020	Approved Revised Estimates 2020	COVID-Responsive or Not
2					N	N	N	
230301				REHABILITATION / REPAIRS OF FIXED ASSETS - GEN.				
23030102				Rehabilitation/Repairs of Electricity	250,000,000	73,183,186	319,466,522	
	03101	20530211	25110006441661	Electrificaion Projects	100,000,000	58,183,186	79,466,522	Non COVID Response
	03101	20530211	25110006441661		100,000,000	0	50,000,000	Non COVID Response
	03102	20530212	25110006441661	Electrification of Rahama - Peddo - Wala Kero - Garin Kweri - Pantami - Twarra - Barkat in Alkaleri LGA	50,000,000	15,000,000	40,000,000	Non COVID Response
	03103	20530213	25110006441661	Rehabilitation and Repairs of Electrical Networks Across the State.	0		150,000,000	
23030104	03101	20530211	25110006451663	rehabilitation / repairs - water facilities	0		0	
23030121	03101	20530211	25110006471673	rehabilitation / repairs of office buildings	0		0	
23030125	03101	20530211	25110006491677	rehabilitation/repairs- power generating plants	0		0	
23030127	03101	20530211	25110006501679	rehabilitation/repairs- ICT infrastructures	0		0	
230501				ACQUISITION OF NON TANGIBLE ASSETS				
23050101				Research and Development	180,000,000	2,782,000	22,782,000	
	3101	20530200	02090009690585	Geological Survey & Research Activities	80,000,000	2,782,000	12,782,000	Non COVID Response
	3101	20530200	02090009700585	Petroleum Exploration & Development	100,000,000		10,000,000	Non COVID Response
23050102	03101	20530211	25110006541685	computer software acquisition	0		0	
23050103	03101	20530211	25110006551687	monitoring and evaluation	0		7,000,000	Non COVID Response
				CAPITAL EXPENDITURE TOTAL	540,000,000	75,965,186	962,248,522	

MDA:	MINIST	RY OF NATI	JRAL RESOURCES			ADMIN CODE	23200100100	
Economic Code	Fund Code	Geo Code	Programme Code	Details of Expenditure	Approved Estimates 2020	Actual Expenditure Jan - May 2020	Approved Revised Estimates 2020	COVID-Responsive or Not
2					N	Ħ	N	
23				CAPITAL EXPENDITURE				
2301				FIXED ASSETS PURCHASED				
230101				PURCHASE OF FIXED ASSETS - GENERAL				
23010101	03101	20530211	25110006281612	purchase / acquisition of land	70,000,000	0	65,000,000	
	3101	20530101	0209009300501	Acquisition of Land at Alkaleri and Gwaram (License)	15,000,000		15,000,000	Non COVID Response
	3101	20531812	020900093105501	Acquisition Of Land in some Selected LGAs (License)	25,000,000		20,000,000	Non COVID Response
	3101	205302200	205302200	Acquisition Of Land Within The State For Min. Exploration	30,000,000		30,000,000	Non COVID Response
23010112	03101	20530211	25110006281612	Purchase of Office Furniture and Fittings	5,000,000		5,000,000	Non COVID Response
23010113	03101	20530211	25110006281612	Purchase of Computers	1,000,000		1,000,000	Non COVID Response
23010114	03101	20530211	25110006281612	purchase of computer printers	500,000		500,000	Non COVID Response
23010129				Purchase of Industrial Equipment	20,000,000	0	20,000,000	
	03101	20530211	25110006341627	Purchase Industrial Equipments for Re-activation of Zalanga Crushing Plant.	20,000,000		20,000,000	Non COVID Response
230201				CONST./ PROVISION OF FIXED ASSETS - GENERAL				
23020118				Construction / Provision of Infrastructure	50,000,000	0	50,000,000	
	03101	20530200	12030005500227	BAMSEL Take-Off Grant	30,000,000		30,000,000	Non COVID Response
	03101	20530200	12030005500227	Establishment of World Standard Laboratory	20,000,000		20,000,000	Non COVID Response
230301				REHABILITATION / REPAIRS OF FIXED ASSETS - GEN.				
23030121				rehabilitation / repairs of office buildings	10,000,000	0	10,000,000	
	03101	20530211	25110006471673	Rehabilitation of Zalanga Crusher Plant	10,000,000		10,000,000	Non COVID Response
230501				ACQUISITION OF NON TANGIBLE ASSETS				
23050101				Research and Development	10,000,000	0	10,000,000	
	3101	20530200	02090009690585	Research Activities	10,000,000		10,000,000	Non COVID Response
23050102	03101	20530211	25110006541685	computer software acquisition	2,500,000			Non COVID Response
23050103	03101	20530211	25110006551687	Monitoring and Evaluation	5,000,000		5,000,000	Non COVID Response
				CAPITAL EXPENDITURE TOTAL	174,000,000	0	169,000,000	

FUNCTIONAL CODE: 70451

ADMIN CODE 023400100100

MDA:	MINIST	RY OF WOR	RKS AND TRANSPO	RT	ADMIN CODE					
Economic Code	Fund Code		Programme Code	Details of Expenditure	Approved Estimates 2020	Actual Expenditure Jan - May 2020	023400100100 Approved Revised Estimates 2020	COVID-Responsive or Not		
2					N	Ħ	N			
23				CAPITAL EXPENDITURE						
2301				FIXED ASSETS PURCHASED						
230101				PURCHASE OF FIXED ASSETS - GENERAL						
23010101				Purchase / Acquisition of Land	0	0	0			
	03101	20531812		Purchase of 2no.VIO offices at Ringin-Gani, Toro	0		0			
	03101	20530200	54170006570101	Upgrading of Material Testing Lab.	0		0			
23010104				Purchase motor cycles	0	0	0			
	03101	20530200	54170006830104	Purchase of Heavy duty VIO patrol mortor cycles	0		0			
23010107				Purchase of Trucks	0	0	0			
	03101	20521201	54170006840107	Purchase of trucks and other Transport Equipment for VIO and Fires Services offices across the state.	0		0			
23010119				Purchase of Power Generating Set	21,000,000	20,620,000	20,620,000			
	03101	20530200	54170006970117	Purchase of Soudproof Generators	21,000,000	20,620,000	20,620,000	Non COVID Response		
23010123	03101	20530200	54170006970117	Purchase of Fire Fighting Equipment	50,000,000	37,500,000	40,000,000	Non COVID Response		
23010142	03101	20530200	54170006970117	Purchase of Cannoe	5,000,000		2,000,000	Non COVID Response		
230201				CONST./ PROVISION OF FIXED ASSETS - GENERAL	,			·		
23020101				Construction / Provision of Office Buildings	0	0	20,000,000			
	03101	20530601	54170007001139	Construction of Government Offices, Fire service sub-station and VIO Offices across the state.	0		20,000,000	Non COVID Response		
23020119				Construction/Provision of Recreational Facilities	0	0	10,000,000			
	03101	20530203	54170007140153	Construction of Recreational Facilities at Fire Service Stations Across Bauchi State	0		10,000,000	Non COVID Response		
23020114				Construction / Provision of Roads	3,829,000,000	1,019,571,838	2,046,832,721			
	03101	20521215	54170007250150	Azare-Isawa-Giade-Kurba-Basirka(phase II)	100,000,000		20,000,000	Non COVID Response		
	03101	20511410	54170007260150	Misau-Udubo	100,000,000		30,000,000	Non COVID Response		
	03101	20530101	54170007270150	Alkaleri-Pali-Futuk	59,000,000			Non COVID Response		
	03101	20511515			150,000,000			Non COVID Response		
	03101			Lanzai-Papa - Dukkuyel	70,000,000			Non COVID Response		
	03101	20530215		Construction of Access road(ATBU & Uni Jos)	50,000,000			Non COVID Response		
	03101	20530213		Yelwan Duguri-Kumbala-Kundak-Burga	400,000,000	28,000,000		Non COVID Response		
				Construction of Yalo to Gobirawa Road	· · · · ·	20,000,000				
	03101				160,000,000		30,000,000	Non COVID Response		
	03101	20531/13	54170007330150	Lere-Gindiri	0		0			

MDA: MINISTRY OF WORKS AND TRANSPORT

FUNCTIONAL CODE:70451

023400100100

ADMIN CODE

Economic Code	Fund Code	Geo Code	Programme Code	Details of Expenditure	Approved Estimates 2020	Actual Expenditure Jan - May 2020	Approved Revised Estimates 2020	COVID-Responsive or Not
2					N	N	N	
	03101	20521013	54170007340150	Itas-Atafowa-Magarya	0		15,000,000	Non COVID Response
	03101	20521005	54170007350150	Itas - Buzawa	0		20,000,000	Non COVID Response
	03101	20510505	54170007360150	Darazo-Gabchiyari	70,000,000		15,000,000	Non COVID Response
	03101	20530600	54170007370150	Dass-Bayan Dutse	300,000,000		20,000,000	Non COVID Response
	03101	20530102	54170007380150	Maina Maji-Badara-Kuka-Pali	300,000,000		0	
	03101	20531712	54170007390150	Construction of Bridge at Lere and Boto	0		0	
	03101	20531713	54170007400150	Construction of Zwall - Boto Road	0		0	
	03101	20531705	54170007410150	Construction of Burga Bridge	0		0	
	03101	20531712	54170007420150	Construction of Boto-Majuju road	0		0	
	03101	20511407	54170007430150	Construction of Gwaram Bridge	0		0	
	03101	20530102	54170007440150	Dindima-Mainamaji-Wikki road	0		0	
	03101	20511415	54170007450150	Zadawa-Hardawa-Gwaram	50,000,000		25,000,000	Non COVID Response
	03101	20511400	54170007460150	Misau-Gwaram-Akuyam Jalam-Dagauda	1,000,000,000	991,571,838	1,184,832,721	Non COVID Response
	03101	20510402	54170007470150	Dambam-Garuza-Zindiwa road	0		0	
	03101	20521014	54170007480150	Hanafari - Jurara - G/Babani - S/Kafi - Mashema Road (Infrastructure	0		15 000 000	Non COVID Response
				Mararaba Ganye - Jajuwa - Ganye Gwalfada - Dokayel - Bakin Kogi	22 222 222		, ,	
	03101			(Infrastructure Funds 2016)	80,000,000			Non COVID Response
	03101			Construction of Soro Bye-Pass	100,000,000		10,000,000	
	03101			Katanga Warji Gwaram Road	100,000,000		10,000,000	Non COVID Response
	03101	20511900	541/000/520150	Rehabilitation of Marraban Miya-Miya - Warji Road Construction of Kamfanin Kutare - Kubi-Shango-Balan Kanawa -	0		0	
	03101	20510800	54170007530150	Gungaru - Soro 98km	100,000,000		30,000,000	Non COVID Response
	03101	20530200	54170007530150	Rehabilitation of Udubo - Gamawa Road	150,000,000		30,000,000	Non COVID Response
	03101	20530200	54170007530150	Sakwa- Gamawa	0		0	
	03101	20530200	54170007530150	Construction of Mainamaji-Badara- Kuka -Pali	50,000,000		15,000,000	Non COVID Response
	03101	20530200	54170007530150	Construction of 3 km road network in Ajiya Adamu COE Kangere	100,000,000		30,000,000	Non COVID Response
	03101			Construction of Dewu-Wanka	400,000,000		•	Non COVID Response

MDA:	MINISTRY OF WORKS AND TRANSPORT ADMIN CODE 023400100100							
Economic Code	Fund Code		Programme Code		Approved Estimates 2020	Actual Expenditure Jan - May 2020	Approved Revised Estimates 2020	COVID-Responsive or Not
2					N	N	N	
23020117				Construction / Provision of Air-Port / Aerodromes	40,000,000	20,749,647	30,000,000	
	03101	20530210	54170007560190	Construction of New Bauchi Airport	0		0	
	03101	20530116	54170007560190	Construction of Airstrip at Yankari Game Reserve	0		0	
	03101	20530210	54170007560190	Construction of Hanger at New Bauchi Airport	40,000,000	20,749,647	30,000,000	Non COVID Response
230301				REHABILITATION / REPAIRS OF FIXED ASSETS - GENERAL				
23030101				Rehabilitation / Repairs of Residential Building	272,100,000	8,654,780	67,500,000	
	03101	20530203	54170007680160	Rehabilitation/Repairs of Govt. qtrs at GRA-Bauchi	0		0	
	03101	20530203	54170007690160	Rehabilitation of BAHA Guest House	50,000,000	8,654,780	20,000,000	Non COVID Response
	03101	20530203	54170007700160	Renovation/Improvement of Governor's Lodge Abuja	100,000,000		20,000,000	Non COVID Respons
	03101	20511400	54170007720160	Rehabilitation and Upgrading of Emir's Palace Misau	10,000,000		0	
	03101	20530203	54170007730160	Rehabilitation of Ramat House	15,000,000		7,500,000	Non COVID Respons
	03101	20530203		Upgrading of VIP1 (Infrastructure Funds 2016)	0		0	
	03101	20530200		Rehabilitation and Upgrading of Emir's Palace Katagum	0		0	
	03101	20530203	54170007750160	Upgrading of VIP5 (Infrastructure Funds 2016)	50,000,000		10.000.000	Non COVID Respons
	03101	20530203		Renovation of Deputy Governor's Office	0		0	
	03101			Completion and Furnishing of VIP 10 (Infrastructure Funds 2016)	0		0	
	03101			Rehab. of Governor's Lodge Azare (Infrastructure Funds 2016)	47,100,000		10,000,000	Non COVID Respons
	03101			Rehab. of Governor's Lodge Misau (Infrastructure Funds 2016)	0		0	
	03101			Rehab. of Governor's Lodge Jama'are (Infrastructure Funds 2016)	0		0	
23030113				REHABILITATION / REPAIRS - ROADS	100,000,000	939,540	60,939,540	
	03101	20520717	54170007810170	Rehab. of Udubo - Gamawa Road (Infrastructure Funds 2016)	0		50,000,000	
	03101			Dualization of Bauchi - Kano Road in Ningi Town	100,000,000	939,540	10,939,540	Non COVID Respons
23020118				Construction / Provision of Infrastructure	20,000,000	4,823,135	14,823,135	
	03101	20530200	54170007840152	Take-off Road Traffic mgt Agency	20,000,000	4,823,135	14,823,135	Non COVID Respons
	03101	20530203	54170007850152	Provision of dedicated power supply line for Government House	0		0	
23030121				Rehabilitation / Repairs of Office Buildings	0	0	0	
	03101	20530215	54170007870173	Rehab. and Repairs of Govt. Offices within and Outside the State.	0		0	
230401				PRESERVATION OF THE ENVIRONMENT - GENERAL				
23040102				Erosion & Flood Control	200,000,000	0	50,000,000	
	03101	20511900	54170007980181	Construction and Provision of Erosion and Flood Control Infrastructures Across the State.	200,000,000		50 000 000	Non COVID Response
230501	00101	20311700	31170007300101	acquisition of non tangible assets	200,000,000		30,000,000	THOIT COVID RESPONS
23050103	03101	20530203	54170008150187	monitoring and evaluation	5,000,000	4,491,500	5,491.500	Non COVID Respons
23050107		23050107		Margin for increases in cost	0	.,	0	
				CAPITAL EXPENDITURE TOTAL	4,542,100,000	1,117,350,439	2,368,206,895	

MDA:	STATE I	DEVELOPME	NT BOARD			ADMIN CODE	023400200100	
Economic Code	Fund Code	Geo Code	Programme Code	Details of Expenditure	Approved Estimates 2020	Actual Expenditure Jan - May 2020	Approved Revised Estimates 2020	COVID-Responsive or Not
2					N	N	N	
23				CAPITAL EXPENDITURE				
2301				FIXED ASSETS PURCHASED				
230101				PURCHASE OF FIXED ASSETS - GENERAL				
23010101				Purchase and Acquision of Land/compensation(for parks/Markets)	0	0	0	
	03101	20530200	44170008170201	Purchase and Acquision of Land/compensation(for parks/Markets	0		0	
23010107				Purchase of trucks	70,000,000	0	0	
	03101	20530200	44170008180207	Purchase of 2 nos. trucks	70,000,000		0	
23010119				Purchase of Power Generating Set	100,000,000	0	0	
	03101	20530200	44170008210217	Purchase of Power Generating Set	100,000,000		0	
23010133				Purchase of Survey Equipment	1,000,000	0	500,000	
	03101	20530200	44170008240217	Purchase of Survey Equipment	1,000,000		500,000	Non COVID Response
2302				CONSTRUCTION / PROVISION				
230201				CONST. / PROVISION OF FIXED ASSETS - GENERAL				
23020101				Construction / Provision of office buildings	0	0	0	
	03101	20530200	44170008250239	construction of office building	0		0	
	00101	2052222	444700007070	Construction of design studio at headquarters and some urban areas				
2222422	03101	20530200	44170008270239		0		15.000.000	
23020103				CONSTRUCTION / PROVISION OF ELECTRICITY Construction and Provision of Electricity Infrastructures in Urban	0	0	15,000,000	
				Centres of the State.	0	0	15,000,000	Non COVID Response
23020114				Construction / Provision of Roads	4,954,092,600	1,536,751,143		
	03101	20530200	44170008500250	Bauchi Ring Road	50,000,000		0	
	03101	20530200	44170008520250	Daulization of Ningi Town Main Road	100,000,000		30,000,000	Non COVID Response
	03101	20521200	44170008560250	Construction of Azare township road	323,000,000	322,195,950		Non COVID Response
	03101	20511400		Const.of some selected Roads in Misau	100,000,000	, ,,,,,,,,,,,,,,,,,,,,,,,,,,,,,,,,,,,,,	0	,
	03101			Construction of 20km dual carriage way along Ningi road from Awalah round about to airport junction	100,000,000		0	
	03101	20530218	44170008700250	Const. of dual carriege way from Awalah round about to Uli	0		0	
	03101	20521219	44170008710250	Const. of 2.3 km Anguwan Dankawu road in Azare	15,000,000		7,500,000	Non COVID Response
	03101	20521216	44170008720250	Construction of 3.087km Shira /Jama'are bye pass	100,000,000		30,000.000	Non COVID Response

MDA:	STATE I	DEVELOPME	NT BOARD					
Economic Code	Fund Code		Programme Code	Details of Expenditure	Approved Estimates 2020	Actual Expenditure Jan - May 2020	Approved Revised Estimates 2020	COVID-Responsive or Not
2					N	N	N	
	03101	20530200	44170008740250	Dualization of CBN-Round About -Railway Round About in Bauchi	500,000,000	125,784,295	620,000,000	Non COVID Response
	03101	20530216	44170008720250	Dualisation of Jama'are Township Road	0		0	
	03101	20521100		Dualization of Jama'are Road and Rehabilitation of Sule Katagum Road Azare.	300,000,000		50,000,000	
	03101	20530200	44170008750250	Construction/Rehabilitation of some selected Roads in Bauchi	139,000,000		0	
	03101			Dualization/Rehabilitation of Awala Round about - Gidan Mai - Zaranda Hotel - Miri Road	500,000,000		500.000.000	Non COVID Response
	03101	20530200		Construction of Road Zango-Gwallagan Mayaka Road Bauchi	50,000,000		0	
	03101			Construction of Wakilin Birni Link Road Bauchi	50,000,000		10,000,000	Non COVID Response
	03101		44170008790250		10,000,000		, ,	Non COVID Response
	03101		44170008800250	Construction of Gombe Road - Tirwun Village -Maiduguri Road	510,000,000	509,395,175		Non COVID Response
	03101	20521200	44170008810250	Construction of Hospital Road Azare	500,000,000	, ,		Non COVID Response
	03101	20530200	44170008820250	Construction of Magaji Quarters - Gubi Dam Road.	150,000,000		0	,
	03101	20530200	44170008830250	Construction of Access Road to Yakubun Bauchi Quarters.	100,000,000		50,000,000	Non COVID Response
	03101	20530200	44170008840250	Construction of 1 Km Road Muda Lawal Market (Sultan Abubakar Road)	400,000,000		200,000,000	Non COVID Response
	03101	20530200	44170008850250	Construction of Hinna Close at New GRA Bauchi	200,000,000		0	
	03101	20530200	44170008860250	Construction of Access Road Sabon Kaura - Jos Road.	600,000,000	579,375,722	580,000,000	Non COVID Response
	03101	20530200	44170008860250	Construction and Provision of Roads Infrastructures within Bauchi Metropolis and other Urban Centres of the State.	157,092,600		0	
	03101	20530200	44170008860250	Construction of Anguwar Alkali-Gwangwangwang-Bakaro-Kofar Dumi Road.	0		580,000,000	Non COVID Response
	03101	20530200	44170008860250	Construction of Mallam Goje-Bakin Kura-Muda Lawal Road.	0		280,000,000	Non COVID Response
23020118				Construction / Provision of Infrastructure	64,601,400	0	0	
	03101	20530200	44170008760252	Construction and Provision of Infrastructures for Beautification and Designing of Urban Centres of the State.	64,601,400		0	
23020123				Construction of Traffic /Street Lights	200,000,000	10,670,000	60,670,000	
	03101	20530200		Construction and Provision Traffic and Street Lights Infrastructure in Urban Centres of the State.	200,000,000	10,670,000		Non COVID Response
23020124				CONSTRUCTION MARKET/PARKS	175,000,000	0	77,500,000	·
	03101	20530200		Construction of Motor Parks and Markets Across the State	150,000,000		65,000,000	Non COVID Response
	03101	20530200		Constr. of Market Shades for Yam Sellers at Mudal Lawal Mkt	25,000,000			Non COVID Response

MDA:	STATE [DEVELOPME	NT BOARD			ADMIN CODE	023400200100	
Economic Code	Fund Code	Geo Code	Programme Code	Details of Expenditure	Approved Estimates 2020	Actual Expenditure Jan - May 2020	Approved Revised Estimates 2020	COVID-Responsive or Not
2					N	N	N	
2303				REHABILITATION / REPAIRS				
230301				REHABILITATION / REPAIRS OF FIXED ASSETS - GEN.				
23030113				Rehabilitation / Repairs - roads	0	0	0	
	03101	20530201	44170008900270	Rehabilitation of the roads leading to christian cementry at yelwa bauchi and the construction of a gate house at yelwa bauchi Rehabilitation of the roads and the construction of drainage at police	0		0	
	03101	20530203	44170008910270	headquarter Bauchi.	0		0	
	03101	20530310	44170008920270	Rehabilitation of School of Amour Roads	0		0	
	03101	20530310	44170008930270	Rehabilitation of (5.5Km) at Shadawanka Army Barrack Roads	0		0	
	03101	20530203	44170008940270	Rehabilitation of ATBU Link Road (Permanent Site)	0		0	
23030121				Rehabilitation / Repairs of Office Buildings	0	0	0	
	03101	20530203	44170008960273	LOT II: Renovation of 2 Office Blocks, Board's room, GM & DAHR Office Block & Civil Engineer Block.	0		0	
	03101	20530203	44170008970273	LOT III: Perimetre wall fencing of the Board's Office premises & Staff Qtrs; Const. of Gate House	0		0	
	03101	20521200	44170008980273	Renovation of Office blocks at Azare Area Office, SDB.	0		0	
	03101	20530203	44170008990273	Renovation of SDB Warehouse and Store office block Bauchi	0		0	
23030124				REHABILITATION/REPAIR MARKET /PARKS	45,000,000	0	22,500,000	
	03101	20530200	44170009010276	Renovation of City round about in Bauchi, Azare and Misau	0		0	
	03101	20530203	44170009010276	Renovation of urban market Bauchi	0		0	
	03101	20530200	44170009010276	Renovation of 3 Motor Parks in Bauchi.	20,000,000		10,000,000	Non COVID Response
				Renovation of Abatoir (Mahauta) at Wunti Market	25,000,000		12,500,000	Non COVID Response
230401				PRESERVATION OF THE ENVIRONMENT - GENERAL				
23040102				Erosion & Flood Control	200,000,000	0	80,000,000	
	03101	20530200	44170009010276	Construction and Provision of Infrastructure for Control of Erosion and Flood in Urban Centres of the State.	200,000,000		80,000,000	Non COVID Response
				CAPITAL EXPENDITURE TOTAL	5,809,694,000	1,547,421,143	4,298,670,000	

MDA:	MINIST	RY OF LAN	DS AND SURVEY			ADMIN CODE	026000100100	
Economic Code	Fund Code	Geo Code	Programme Code	Details of Expenditure	Approved Estimates 2020	Actual Expenditure Jan - May 2020	Approved Revised Estimates 2020	COVID-Responsive or Not
2					N	N	N	
23				CAPITAL EXPENDITURE				
2301				FIXED ASSETS PURCHASED				
230101				PURCHASE OF FIXED ASSETS - GENERAL				
23010101				Purchase / Acquisition of Land	450,000,000	44,422,000	220,000,000	
	03101	20510517	54170006670101	Purchase and Acquisition of Lands	450,000,000	44,422,000	220,000,000	Non COVID Response
23010112				Purchase of Office Furniture and Fittings	0	0	0	
	03101	20521106	54170006820131	Purchase of Furnitures and Fittings	0		0	
23010113	03101	20530200	54170006820131	PURCHASE OF COMPUTERS	0		0	
23010114	03101	20530200	54170006820131	PURCHASE OF COMPUTERS PRINTERS	0		0	
23010133				Purchase of Survey Equipments	0	0	40,000,000	
	03101	20511514		Purchase of Survey Equipments	0		40,000,000	Non COVID Response
23020127				Construction of ICT Infrastructures	250,000,000	0	120,000,000	
	03101	20530203	54170007670159	Construction of ICT Infrastructures(BAGIS)	250,000,000		120,000,000	Non COVID Response
23020118				Construction / Provision of Infrastructure	100,000,000	0	10,000,000	
	03101	20530200		Bauchi Proposed Master Plan (GIS/LIS)with relevant to socio Economic data	100,000,000		10,000,000	Non COVID Response
23030121				Rehabilitation / Repairs of Office Buildings	0	0	0	
	03101	20530200		Rehabilitation and Repairs of Office Buildings	0		0	
2305				other capital projects				
230501				acquisition of non tangible assets				
23050103	03101	20530203	54170008150187	monitoring and evaluation	0		0	
23050104	03101	20530200		ANNIVERSARIES/CELEBRATIONS	0		0	
				CAPITAL EXPENDITURE TOTAL	800,000,000	44,422,000	390,000,000	

MDA:	MINIST	RY OF ENV	IRONMENT AND HO	DUSING		ADMIN CODE	025600100100	
Economic Code	Fund Code	Geo Code	Programme Code	Details of Expenditure	Approved Estimates 2020	Actual Expenditure Jan - May 2020	Approved Revised Estimates 2020	COVID-Responsive or Not
2					N	N	N	
23				CAPITAL EXPENDITURE				
2301				FIXED ASSETS PURCHASED				
230101				PURCHASE OF FIXED ASSETS - GENERAL	200 000 000		100 000 000	
23010101 23010112		20530200	02090009330510	purchase / acquisition of land purchase of office furniture and fittings	200,000,000		100,000,000	
23010112		20530200		purchase of computers	0		0	
23010119		20330200	02070007540511	Purchase of Improved Efficient Cooking Stoves	25,000,000		•	Non COVID Response
230201				CONSTRUCTION / PROVISION OF FIXED ASSETS - GEN				Non colla Response
23020101	1			Construction / Provision of Office Buildings	156,000,000	0	50,000,000	
	03101	20530216	54170007160142	Construction /provision of Housing Tambari (Miri)	156,000,000			Non COVID Response
	03101	20530201		Proposed New GRA Birshi	0		0	
	03101			Construction/ provision of Housing Tirwun	0		0	
	03101			Construction/provision of Housing Dass (Bununu west)	0		0	
	03101	20511411		Construction/provision of Housing Misau (Kukadi sulf)	0		0	
	03101	20511517		Construction/provision of Housing Ningi (Tiffi)	0		0	
	03101			Construction/provision of Housing Jama'are (Jaire D)	0		0	
	03101			Construction/Provision of Housing Azare (Madangala)	0		0	
23020118				Construction /Provision of Infrastructure	12,085,100,000	0	6,342,550,000	
				Identification & Construction of Waste Disposal Sites for some selected				
	03101	20530200	02090009530552	Towns in the State.	20,000,000		10,000,000	Non COVID Response
	03101	20530200	02090009820552	Recycling Plant	65,100,000		32,550,000	Non COVID Response
	03101	20530218	54170007570152	Ecological Funds	0		100,000,000	Non COVID Response
				CARES Project			200,000,000	COVID-Responsive
	03101	20530200	02090009820552	Construction of 2,500 Houses Across the State	12,000,000,000		6,000,000,000	Non COVID Response
230301				rehabilitation / repairs of fixed assets - general				
23030101				Rehabilitation/Repairs of Residential Building	14,000,000	0	7,000,000	
	03101	20510802	02090009820552	Rehabilatation/Construction of Ranger outpost at Yuga	6,000,000			Non COVID Response
	03101	20510802		Rehabilitation/Constructionof Ranger Outpost at Burra	4,000,000			Non COVID Response
	03101	20510802		Rehabilitation/Construction of Ranger Outpost at S/Gari	4,000,000			Non COVID Response
2304				preservation of the environment	.,,		_,,	2
230401				preservation of the environment - general				
23040101			40010003750680	Tree planting	50,000,000	0	25,000,000	
	03101	20510802		Tree Planting Campaign State Wide	50,000,000			Non COVID Response
	55251			WILD LIFE CONSRVATION	23,233,000		20,000,000	The second responde
	03101	20530200	40010003940682	Management of Lame Burra Game Reserve	0		n	
23040102		20330200	10010005540002	Erosion & Flood Control	50,000,000	0	25,000,000	
23040102		20530216	02090009760581	Tambari Housing Estate Gulley Erosion Control	50,000,000			Non COVID Response
	LOTOI	T 70230710	02030003/00361	Transari nousing Estate Guney Erosion Control	50,000,000		23,000,000	Livou covin keshouse

MDA:	MINIST	RY OF ENV	IRONMENT AND HO	DUSING		ADMIN CODE	025600100100	
Economic Code	Fund Code	Geo Code	Programme Code	Details of Expenditure	Approved Estimates 2020	Actual Expenditure Jan - May 2020	Approved Revised Estimates 2020	COVID-Responsive or Not
2					N	×	Ħ	
23040105				Water Pollution Prevention & Control	0	0	0	
	03101	20530200	02090009830584	Dass, Toro and Alkaleri (Public Toilets)	0		0	
	03101	20521200	02090009840584	Azare, Jama"are, Gamawa and Zaki (Public Toilets)	0		0	
	03101	20511400	02090009850584	Misau, Dambam, Ningi and Darazo (Public Toilets)	0		0	
230501				ACQUISITION OF NON TANGIBLE ASSETS				
23050101				Research And Development	0	0	0	
	3101	20530200	02090009690585	Environ. Impact Assess Activities (EIA) Baseline Data Acquis., Social Econ. Survey, Environ Auditing, Public Display of EIA reports	0		0	
23050102	03101	20530200	02090009710586	computer software acquisition	0		0	
23050103	03101	20530200		monitoring and evaluation	0		0	
23050104	03101	20530200	001409	ANNIVERSARIES/CELEBRATIONS	15,000,000		7,500,000	Non COVID Response
23050107	03101	23050107	54170008160189	Margin for increases in cost	0		0	
				CAPITAL EXPENDITURE TOTAL	12,595,100,000	0	6,569,550,000	

MDA:	BASEPA	A				ADMIN CODE	025600200100	
Economic Code	Fund Code	Geo Code	Programme Code	Details of Expenditure	Approved Estimates 2020	Actual Expenditure Jan - May 2020	Approved Revised Estimates 2020	COVID-Responsive or Not
2					N	N	×	
23				CAPITAL EXPENDITURE				
2301				FIXED ASSETS PURCHASED				
230101				PURCHASE OF FIXED ASSETS - GENERAL				
23010101	03101	20511410	002647	Purchase/Acquisition of Land	44,000,000		13,000,000	Non COVID Response
23010107	'			Purchase of Trucks	189,195,000	0	0	
	03101	20530200	002667	20 Numbers of Tippers	107,195,000		0	
	03101	20530200	002668	1 Number of Payloader	70,000,000		0	
	03103	20530200	002669	Purchase of Mowing and slashing machinaries	12,000,000		0	
23010129	03101	20530200	002670	Purchase of Industrial Equipment	75,000,000	0	200,000,000	
				Purchase of Motorized Sprayer, Personal Protective Equipment and Tank Blower.	75,000,000		200,000,000	COVID Response
2302				CONSTRUCTION / PROVISION				
230201				CONST / PROVISION OF FIXED ASSETS - GENERAL				
23020119	03101	20530203		Construction/Provision of Recreational Facilities	3,000,000		0	
23020118	1			Construction / Provision of Infrastructure	43,500,000	1,219,700	22,969,700	
	03101	20530203	002674	Const. of Waste Collection Center in some Designated Areas.	24,000,000	1,219,700	13,219,700	Non COVID Response
	03101	20530208	002685	Construction of VIP Toilets	13,500,000		6,750,000	Non COVID Response
	03101	20530208	002688	Construction of Additional Office Block at BASEPA Hqtrs.	6,000,000		3,000,000	Non COVID Response
	03101	20530200	002691	Compl. of Ongoing Conference Room and Provision of Furnitures	0		0	
230301				REHABILITATION / REPAIRS OF FIXED ASSETS - GEN.				
23030118	3			rehabilitation / repairs - recreational facilities	0	0	0	
	03101	20530203	002692	Towns of the State.	0		0	
230401				PRESERVATION OF THE ENVIRONMENT - GENERAL				
23040101				Tree Planting	14,000,000	0	7,000,000	
	03101	20530109	002698	Woodlot Plantation Across the State for Aforestation Project.	10,000,000		5,000,000	Non COVID Response
	03102	20530209	002708	Establishment of Botanical Garden at Kangere (Bauchi LGA)	4,000,000		2,000,000	Non COVID Response
23040102	!			EROSION & FLOOD CONTROL	20,000,000	0	10,000,000	
	03101	20520709	002709	Flood Control Projects in some key selscted Areas.	20,000,000		10,000,000	Non COVID Response
23040104	03101	20530200	002719	Industrial Pollution Prevention & Control	280,785,500	72,548,913	75,000,000	Non COVID Response
23040104	03102	20530200	002720	Waste - to - Wealth Collection Centre	8,214,500		4,107,250	Non COVID Response
23040105	03101	20530200	002721	Water Pollution Prevention & Control	3,000,000		1,500,000	Non COVID Response
				CAPITAL EXPENDITURE TOTAL	680,695,000	73,768,613	333,576,950	

MDA:	STATE I	DI ANNTNG (COMMISSION			ADMIN CODE	023800100100	
Economic Code	Fund Code		Programme Code	Details of Expenditure	Approved Estimates 2020	Actual Expenditure Jan - May 2020	Approved Revised Estimates 2020	COVID-Responsive or Not
2					N	N	N	
23				CAPITAL EXPENDITURE				
2301				FIXED ASSETS PURCHASED				
230101				PURCHASE OF FIXED ASSETS - GENERAL				
23010104	03101	20530200	22130009861804	purchase motor cycles	0		0	
23010112	03101	20530200	22130009871810	Purchase of Office Furniture and Fittings	0		0	
23010113	03101	20530200	22130009881811	Purchase of Computers	0		0	
23010114	03101	20530200	22130009891812	Purchase of Computer Printer	0		0	
23010115	03101	20530200	22130009901813	purchase of photocopying machines	0		0	
23010117	03101	20530200	22130009911815	purchase of shredding machines	0		0	
2302				CONSTRUCTION / PROVISION				
230201				CONSTRUCTION / PROVISION OF FIXED ASSETS - GENERAL				
23020101	03101	20530200	22130009921839	Construction / Provision of Office Buildings	67,000,000		0	
23020103	03101	20530200	22130009931841	construction / provision of electricity	0		0	
23020118				Construction / Provision of Infrastructure	703,840,000	0	1,042,532,637	
	09221	20530200	22130009941852	YESSO	33,000,000		16,500,000	Non COVID Response
	09221	20530200	22130009951852	GDP State Computation	15,840,000		0	
	09221	20530200	22130009961852	Community and Social Development Project	300,000,000		300,000,000	Non COVID Response
	09221	20530200	22130009971852	Community and Social Development Project (cf)	50,000,000		25,000,000	Non COVID Response
	09222	20530201	22130009971852	CARES Project (CSDA)	0		451,032,637	COVID Response
	09223	20530202	22130009971852	CARES Project Coordination	0		150,000,000	COVID Response
	09221	20530200	22130009981852	Capital Foreign Aids (UNDP)	0		0	
	09221	20530200	22130009991852	Capital Foreign Aids (UNFPA)	0		0	
	09221	20530200	22130010001852	Capital Foreign Aids (UNICEF)	0		0	
	09221	20530200	22130010011852	Capital Foreign Aids (OXFARM)	0		0	
	09221	20530200	22130010011852	Integrated Project (IBSIP)	305,000,000		100,000,000	Non COVID Response

MDA:	STATE I	PLANNING	COMMISSION			ADMIN CODE	023800100100	
Economic Code	Fund Code	Geo Code	Programme Code	Details of Expenditure	Approved Estimates 2020	Actual Expenditure Jan - May 2020	Approved Revised Estimates 2020	COVID-Responsive or Not
2					N	N	*	
230201				CONSTRUCTION / PROVISION OF FIXED ASSETS - GENERAL				
23030121	03101		22130010021873	Rehabilitation / Repairs of Office Buildings	7,800,000		3,900,000	Non COVID Response
2305				OTHER CAPITAL PROJECTS				
230501				ACQUISITION OF NON TANGIBLE ASSETS				
23050102	03101	20530200	22130010031886	Computer Software Acquisition	10,826,000		5,413,000	Non COVID Response
23050103	03101	20530200	22130010041887	Monitoring & Evaluation	23,694,000		11,847,000	Non COVID Response
2305				OTHER CAPITAL PROJECTS				
230501				ACQUISITION OF NON TANGIBLE ASSETS				
23050101				research and development	186,254,000	4,850,000	43,100,000	
	03101	20530200	22130010051885	State Research Institute Development	5,000,000	4,850,000	5,000,000	Non COVID Response
	03101	20530200	22130010061885	Review of 1st Implementation Plan	16,200,000		8,100,000	Non COVID Response
	03101	20530200		Website and Server	10,000,000		5,000,000	Non COVID Response
	03101	20530200		Bauchi State Strategic Plan of Action (2019 - 2024)	50,000,000		25,000,000	Non COVID Response
	03101	20530200		Bauchi State Economic and Investment Summit	100,000,000		0	
	03101	20530200	22130010071885	State/LGA level JPB	5,054,000		0	
	03101	20530200	22130010081885	Study Tour of States and Federal MDAs	0		0	
				CAPITAL EXPENDITURE TOTAL	999,414,000	4,850,000	1,106,792,637	

FUNCTIONAL CODE: 70630

ADMIN CODE 0252001

MDA:	MINIST	RY OF WAT	ER RESOURCES			ADMIN CODE	025200100100	
Economic Code	Fund Code	Geo Code	Programme Code	Details of Expenditure	Approved Estimates 2020	Actual Expenditure Jan - May 2020	Approved Revised Estimates 2020	COVID-Responsive or Not
2					¥	¥	N	
23				CAPITAL EXPENDITURE				
2301				FIXED ASSETS PURCHASED				
230101				PURCHASE OF FIXED ASSETS - GENERAL				
23010105	03101	20530200	27100010110105	purchase of motor vehicles	0		0	
23010113	03101	20530200	27100010120111	purchase of computers	0		0	
23010124	03101	20530200	27100010130122	Purchase of Teaching Learning and Aids Equipments	0		0	
23010127	03101	20530200	2710001014010125	purchase of agricultural equipment	0		0	
23010133	03101	20530200	27100010150131	purchases of surveying equipment	0		0	
23010140	03101	20530200	27100010160138	Purchase of Fertilizer/Agrochemical	0		0	
230201				CONST./ PROVISION OF FIXED ASSETS - GENERAL				
23020105				Construction / Provision of Water Facilities	280,000,000	0	60,000,000	
	03101	20531817	27100010170143	Const. and Prov. of Water Facilities Across the State.	0		0	
	03101	20530200	27100010170143	Construction of Small Earth Dams One (1) in each Senatorial Districts of The State.	150,000,000		0	
	03101	20530200		CapacityBuilding on Intergrated Water Resources Mgt.	10,000,000		0	
	03101	20530100	27100010170143	Construction and Development of 50 Hectres of Duguri Irregation Project in Alkaleri LGA (Gwana Ward)	40,000,000		20,000,000	Non COVID Response
	03101	20530200	27100010170143	Const. and Dev. of 50 Hectres of Gyayin Irrigation	40,000,000		20,000,000	Non COVID Response
	03101	20522000	27100010170143	Construction and Dev. of 50 Hectres of Gara/Sakuwa Irrigation Project in Zaki LGA (Sakuwa "A" Ward)	40,000,000		20,000,000	Non COVID Response
230301				REHAB./ REPAIRS OF FIXED ASSETS - GENERAL				
23030104				Rehabilitation/Repairs of Water Facilities	111,000,000	0	0	
	03101	20530200	27100010890163	Rehabilitation of Water Facilities control by the Ministry across the State.	100,000,000		0	
	03101	20530200	27100010890163	Rehabilitation of Mini Dams	11,000,000		0	
23030121				Rehabilitation / Repairs of office Buildings	18,500,000	0	0	
	03101	20530200	27100010890163	Rehabilitation/Repair of three (3) Zonal Irrigation Office Buildings	18,500,000		0	
230501				ACQUISITION OF NON TANGIBLE ASSETS				
23050101				Research and Development	0	0	0	
	03101	23050101	27100010900185	Research and Dev. (Review of Bauchi state water policy, and dev. of policy implementation guidelines)	0		0	
23050103	03101	20530200	27100010890163	Monitoring and Evaluation	5,000,000	0	2,500,000	Non COVID Response
				CAPITAL EXPENDITURE TOTAL	414,500,000	0	62,500,000	

FUNCTIONAL CODE: 70630
ADMIN CODE 02520020

MDA:	Bauchi	State Urbar	Water and Sewer	rage Corporation		ADMIN CODE	025200200100	
Economic Code	Fund Code	Geo Code	Programme Code	Details of Expenditure	Approved Estimates 2020	Actual Expenditure Jan - May 2020	Approved Revised Estimates 2020	COVID-Responsive or Not
2					N	N	N	
23				CAPITAL EXPENDITURE				
2301				FIXED ASSETS PURCHASED				
230101				PURCHASE OF FIXED ASSETS - GENERAL				
23010119				Purchase of Power Generating Set	150,000,000	0	75,000,000	
	03101	20521212	26100010930417	PURCHASE OF POWER GEN SET (MADANGALA (GILMO))	150,000,000		75,000,000	Non COVID Response
23010141				Purchase of Water Facilities/Equipment	405,000,000	20,000,000	200,000,000	
	0000:	205106:3	2612221222	Delta (Water Feelbare of Feelbare of Color	405.000.000	20.000.000	200 000 222	
	09221	20510816	26100010930417	Purchase of Water Facilities and Equipment for Gubi Dam (NUWRSP3)	405,000,000	20,000,000	200,000,000	Non COVID Response
2302				CONSTRUCTION / PROVISION				
230201				CONST. / PROVISION OF FIXED ASSETS - GEN				
23020105				Construction / Provision of Water Facilities	3,104,946,569	1,432,419,550	2,115,551,539	
	09221	20510816	26100011260443	Construction and Provision of Water Facilites within Bauchi Metropolis (NUWRSP3)	2,714,973,170	1,432,419,550	2,010,564,840	Non COVID Response
	03101	20530101	26100011260443	Construction and Provision of Water Facilites within Bauchi Metropolis (NUWRSP3)(COUNTERPART)	389,973,399		104,986,699	Non COVID Response
	03101	20510816	26100011260443	CHLORINATION EQUIPMENT AND PROTECTIVE WEARS (YALI)	0		0	
2303				REHABILITATION / REPAIRS				
230301				REHABILITATION / REPAIRS OF FIXED ASSETS - GENERAL				
23030103				Rehabilitation / repairs - housing	0	0	0	
	03101	20510816	26100011310442	Rehabilitation/Repairs of Housing				
23030104				Rehabilitation/Repairs of Water Facilities	5,074,169,733	1,745,939,906	2,511,379,458	
	03101	20530200	26100011320463	Rehabilitation of Water Facilities in Bauchi Metropolis	100,000,000		50,000,000	Non COVID Response
	03101	20530101	26100011320463	Rehabilitation and Repairs of Water Schemes in Local Governments Across the State.	300,000,000			Non COVID Response
	09221	20530101	26100011320463	Rehabilitation and Expansion of Water Facilities within Bauchi Metropolis (NUWRSP3)	3,911,700,000	1,745,939,906	2,001,469,592	Non COVID Response
	03101	20530101		Rehabilitation and Expansion of Water Facilities within Bauchi Metropolis (NUWRSP3)(COUNTERPART)	532,469,733		224,909,867	Non COVID Response

MDA:	Bauchi	State Urbar	Water and Sewe	rage Corporation		ADMIN CODE	025200200100	
Economic Code	Fund Code	Geo Code	Programme Code	Details of Expenditure	Approved Estimates 2020	Actual Expenditure Jan - May 2020	Approved Revised Estimates 2020	COVID-Responsive or Not
2					N	N	N	
	03101	20530213		Rehabilitation of Boreholes in Azare/Jamaáre Water Scheme	150,000,000		75,000,000	Non COVID Response
	03101	20530203	26100011540463	Repairs of Leakages	55,000,000		27,500,000	Non COVID Response
	03101	20530203	26100011550463	Assessment/Repairs of Hydrofructure			0	
	03101	20530203	26100011560463	Repairs of Compressor / Rig	25,000,000		12,500,000	Non COVID Response
23030113				rehabilitation / repairs - roads	360,000,000	0	140,000,000	
	03101	20510816		Rehabilitation /Repairs of Gubi Dam Access Road(YALI) (NUWRSP3) Rehabilitation /Repairs of Gubi Dam Access Road(YALI)	324,000,000			Non COVID Response
	03101	20530203	26100011580450	(NUWRSP3)(counterpart)	36,000,000		, ,	Non COVID Response
23030121				rehabilitation / repairs of office buildings	634,150,000	0	197,075,000	
	09221	20530203	26100011590473	REHABILITATION OF HQ OFFICE BUILDINGS AND BUILDING OF CUSTOMER CARE CENTRE (DAN'IYA) (NUWRSP3)	57,834,000		28,917,000	Non COVID Response
	09221	20530203	26100011590473	REHABILITATION OF GUBI QUARTERS BUILDING (NUWRSP3)	550,000,000		155,000,000	Non COVID Response
	09221	20530203	26100011590473	REHABILITATION OF GUBI QUARTERS BUILDING (NUWRSP3) C/F	19,890,000		9,945,000	Non COVID Response
	03101	20530203	26100011600473	REHABILITATION OF HQ OFFICE BUILDINGS AND BUILDING OF CUSTOMER CARE CENTRE (DAN'IYA) (NUWRSP3) (COUNTERPART)	6,426,000		3,213,000	Non COVID Response
				CAPITAL EXPENDITURE TOTAL	9,728,266,303	3,198,359,456	5,239,005,997	

FUNCTIONAL CODE: 70630 ADMIN CODE 025200300100

MDA:	RUWAS	SA				ADMIN CODE	025200300100	
Economic Code	Fund Code	Geo Code	Programme Code	Details of Expenditure	Approved Estimates 2020	Actual Expenditure Jan - May 2020	Approved Revised Estimates 2020	COVID-Responsive or Not
2					N	N	N	
23				CAPITAL EXPENDITURE				
2301				FIXED ASSETS PURCHASED				
230101				PURCHASE OF FIXED ASSETS - GENERAL				
23010107				Purchase of Trucks	190,000,000	0	150,000,000	
	03101	20530200	001177	Purchase of two Trucks	40,000,000		0	
	03101	20530200	001178	Purchase of a Sets of complete fleet of drilling equipment	150,000,000		150,000,000	Non COVID Response
23010133				Purchase of Surveying Equipment	25,000,000	0	0	
	03101	20530200	001179	Purchase of Geophysical investigation equipment	10,000,000		0	
	03101	20530200	001180	Purchase of EM instrument	15,000,000		0	
2302				CONSTRUCTION / PROVISION				
230201				CONSTRUCTION / PROVISION OF FIXED ASSETS - GENERAL				
23020101	03101		001181	Construction / Provision of Office Buildings	0	0	0	
23020105				Construction / Provision of Water Facilities	3,864,891,950	165,000	1,312,445,975	
	03101	20530101	001182	PROVISION OF 5 HAND PUMP FITTED BOREHOLES AND 1 SOLAR POWERED SCHEME ACROSS THE STATE	100,000,000	165,000	50,000,000	Non COVID Response
	09221	20530200	001183	(SHAWN PROJECT) Facilities (CF- foreign) for Selected Areas in the State.	1,700,000,000		550,000,000	Non COVID Response
	03101	20530200	001184	(SHAWN PROJECT) Facilities (CF- Local) for Selected Areas in the State.	100,000,000		50,000,000	Non COVID Response
	09221	20530200	001185	Inclusive Basic Service Delivery and Likelyhood Empowerment Intergrated Programme (IBSDLEIP) AfDB	1,700,000,000		530,000,000	Non COVID Response
	09221	20530200	001186	Water Aid Nigeria	64,891,950		32,445,975	Non COVID Response
	09221	20530200	001187	Partnership Expanded for Water Sanitation and Hygiene (PEWASH FGN)	100,000,000		50,000,000	Non COVID Response
	03101	20530200	001188	Partnership Expanded for Water Sanitation and Hygiene (PEWASH FGN) Counterpart Funding	100,000,000		50,000,000	Non COVID Response

MDA:	RUWAS	SA				ADMIN CODE	025200300100	
Economic Code	Fund Code	Geo Code	Programme Code	Details of Expenditure	Approved Estimates 2020	Actual Expenditure Jan - May 2020	Approved Revised Estimates 2020	COVID-Responsive or Not
2					N	N	N	
23020124				MARKETS/MOTOR PARKS TO SUPPORT SANITATION UPTAKE ON PPP BASIS	49,000,000	0	0	
	03101	20531301	001189	Construction of 5 Mini Solar Scheme in Markets/Parks in some Selected Areas within the State.	49,000,000		0	
2303				REHABILITATION / REPAIRS				
230301				REHABILITATION / REPAIRS OF FIXED ASSETS - GEN.				
23030104				Rehabilitation / Repairs - Water Facilities	100,000,000	0	0	
	03101	20530106	001190	Rehabilitation of Water Facilities Across the State.	100,000,000		0	
23030121				Rehabilitation / Repairs of office buildings	0	0	0	
	03101	20531801	001190	Renovation/Repairs of Zonal office building at Nabordo	0		0	
	03101	20521215	001191	Renovation/Repairs of Zonal Office Azare office building	0		0	
	03101	20511410	001192	Renovation/Repairs of Zonal office Misau office building	0		0	
230401				preservation of the environment - general				
23040105				water pollution prevention & control	300,000,000	0	0	
	03101	20530100	001193	CLTS Training, Triggering & follow-up, WASHCOM establishment, formation of VHP. Across the State.	300,000,000		0	
2305				Other capital projects				
230501				Acquisition of Non Tangible Assets				
23050102				Computer soft ware acquisition	0	0	0	
	03101	20530200	001194	Acquisition of Computer Software at RUWASSA Hqt	0		0	
	03101	20530200	001195	MTN Micro Wave Internet Connectivity at RUWASSA Hqtrs.Bauchi	0		0	
23050103	03101	20530200	001196	Monitoring and Evaluation	0		5,000,000	Non COVID Response
23050104	03101	20530200	001197	ANNIVERSARIES/CELEBRATIONS	30,000,000		0	
				CAPITAL EXPENDITURE TOTAL	4,558,891,950	165,000	1,467,445,975	

MDA:	JUDICI	AL SERVICE	COMMISSION			ADMIN CODE	031801100100	
Economic Code	Fund Code	Geo Code	Programme Code	Details of Expenditure	Approved Estimates 2020	Actual Expenditure Jan - May 2020	Approved Revised Estimates 2020	COVID-Responsive or Not
2					N	N	N	
23				CAPITAL EXPENDITURE				
2301				FIXED ASSETS PURCHASED				
230101				PURCHASE OF FIXED ASSETS - GENERAL				
23010105	03101	20530200	01130000001005	Purchase of motor vehicles	0	0	0	
23010112	03101	20530200	01130000001005	Purchase of office furniture and fittings	0	0	0	
				Purchase of Computers	0		0	
				Purchase of Computer Printers	0		0	
23010112	03101	20530200	01130000001005	Purchase of photocopying Machines	2,000,000		1,000,000	Non COVID Response
23010119	03101	20530200	01130000001005	Purchase of power generating set	20,000,000		10,000,000	Non COVID Response
23010130	03101	20530200	01130000001005	Purchase of Recreational Facilities	0		0	
2303				REHABILITATION / REPAIRS				
230301				REHABILITATION / REPAIRS OF FIXED ASSETS - GENERAL				
23030101	03101	20530200	01130000001005	rehabilitation / repairs of residential building	25,000,000		12,500,000	Non COVID Response
23030121	03101	20530200	01130000001005	Rehabilitation/Repairs of Offfice Building	20,000,000		10,000,000	Non COVID Response
				CAPITAL EXPENDITURE	67,000,000	0	33,500,000	

MDA:	MINIST	RY OF JUST	TICE			ADMIN CODE	032600100100	
Economic Code	Fund Code	Geo Code	Programme Code	Details of Expenditure	Approved Estimates 2020	Actual Expenditure Jan - May 2020	Approved Revised Estimates 2020	COVID-Responsive or Not
2					N	N	N	
23				CAPITAL EXPENDITURE				
2301				FIXED ASSETS PURCHASED				
230101				PURCHASE OF FIXED ASSETS - GENERAL				
23010113	03101	20530200	001414	Purchase of Computers	7,000,000		3,500,000	Non COVID Response
23010125	03101	20530200	001415	purchase of library books & equipment	20,000,000		10,000,000	Non COVID Response
2302				CONSTRUCTION / PROVISION				
230201				CONST./ PROVISION OF FIXED ASSETS - GENERAL				
23020101				Construction / Provision of Office Buildings	10,000,000	0	5,000,000	
	03101	20521200	001416	Construction of Office Building (Azare)	10,000,000		5,000,000	Non COVID Response
				CAPITAL EXPENDITURE TOTAL	37,000,000	0	18,500,000	

MDA: JUDICIARY

FUNCTIONAL CODE:70330
ADMIN CODE 032605100100

MDA:	JODICI	AKY				ADMIN CODE	032605100100	
Economic Code	Fund Code	Geo Code	Programme Code	Details of Expenditure	Approved Estimates 2020	Actual Expenditure Jan - May 2020	Approved Revised Estimates 2020	COVID-Responsive or Not
2					N	N	N	
23				CAPITAL EXPENDITURE				
2301				FIXED ASSETS PURCHASED				
230101				PURCHASE OF FIXED ASSETS - GENERAL				
23010105	03101	20530200	001416	Purchase of Motor Vehicles	200,000,000			Non COVID Response
23010105	03101	20530200	001416	Purchase of 2 No of Vehicles to (31) Magistrate	66,000,000			Non COVID Response
23010112				Purchase of Office Furniture and Fittings	130,000,000			
	03101	20530200	001417	Purchase of Offices Chairs	50,000,000			Non COVID Response
	03101	20530200	001418	Purchase of Offices Tables	60,000,000			Non COVID Response
	03101	20530200	001419	Purchase of Office File Cabinet TV etc	20,000,000		10,000,000	Non COVID Response
23010115				Purchase of Photocopying Machines	0	0	0	
	03101	20530200	001420	Purch. of Photocopy Machines for Judge & Management Staff	0		C	
	03101	20511400	001421	Purchase of Photocopy Machines at Misau Zonal Office	0		C	
	03101	20521200	001422	Purchase of Photocopy Machines at Katagum Zonal Office	0		C	
23010119				Purchase of Power Generating Set	43,000,000	0		
	03101	20530200	001423	Purchase of Generating Set for New Judges	43,000,000		21,500,000	Non COVID Response
230201				CONST./ PROVISION OF FIXED ASSETS - GENERAL				
23020101				Construction / Provision of Office Buildings	267,000,000	0	105,000,000	
	03101	20530200	001425	Construction of High Court Phase II BH	70,000,000		35,000,000	Non COVID Response
	03101	20530200	001426	Construction of Magistrate Courts Across the State.	197,000,000		70,000,000	Non COVID Response
23020102				Construction / Provision of Residential Buildings	46,000,000	10,182,438	10,182,438	
	03101	20530100	001427	Const. of various resid. buildings within Bauchi, Toro, Gumau etc	30,000,000	10,182,438	10,182,438	Non COVID Response
	03101	20510400	001428	Construction of residential/Court building Giade	8,000,000		C	
	03101	20521600	001429	Construction of residential/Court building Shira	8,000,000		0	
23020105	00101		001.23	Construction / Provision of Water Facilities	5,000,000		2,500,000	
	03101	20530100	001430	Const/. of Boreholes at the Resident of Judges & facilities HQTRS.	5,000,000		2 500 000	Non COVID Response
230301	03101	20330100	001130	REHABILITATION / REPAIRS OF FIXED ASSETS - GENERAL	3,000,000		2,300,000	Non COVID Response
23030101				Rehabilitation / Repairs of Residential Building	100,000,000	0	50,000,000	
25050101	02101	20520100	001421	Rehabilitation/Repairs of Hon. Chief Judge Official Guest House and		_		
22020110	03101	20530100	001431	other Residentials etc.	100,000,000			Non COVID Response
23020118	02101	20520200	001122	Construction / Provision of Infrastructure	141,300,000		10,000,000	
	03101	20530200	001432	Judicial Projects	141,300,000			Non COVID Response
23030121				Rehabilitation / Repairs of Office Buildings	80,000,000			
	03101	20530100	001433	Rehabilitation/Repairs of Court Buildings within Bauchi South	50,000,000	7,630,772	20,000,000	
	03101	20510400	001434	Repairs of Court Building/Rehabilitation within Central Zone Misau	20,000,000		С	
	03101	20520700	001435	Repairs of Court Building/Rehabilitation within Northern Zone Azare	10,000,000		C	
				CAPITAL EXPENDITURE TOTAL	1,078,300,000	75,694,460	427,832,438	

MDA:	SHARIA	COURT OF	APPEAL			ADMIN CODE	032605300100	
Economic Code	Fund Code		Programme Code	Details of Expenditure	Approved Estimates 2020	Actual Expenditure Jan - May 2020	Approved Revised Estimates 2020	COVID-Responsive or Not
2					N	#	N	
23				CAPITAL EXPENDITURE				
2301				FIXED ASSETS PURCHASED				
230101				PURCHASE OF FIXED ASSETS - GENERAL				
23010101				Purchase / Acquisition of Land	0	0	0	
	03101	20530200	001436	Purchase/Acquisition of Land	0		0	
23010112	03101	20530200	001437	Purchase of Office Furniture and Fittings	0	0	0	
23010119				Purchase of Power Generating Set	0	0	0	
	03101	20530200	001439	Generator for CR, DCR and Kadis in Bauchi LGA	0		0	
23010125	03101	20530200	001440	Purchase of Library Books & Equipment	1,000,000		500,000	Non COVID Response
23010128	03101	20530200	001441	Purchase of Security Equipment	0		0	
23010130	03101	20530200	001442	Purchase of Recreational Facilities	0		0	
2302				CONSTRUCTION / PROVISION				
230201				CONST / PROVISION OF FIXED ASSETS - GENERAL				
23020101				Construction / Provision of Office Buildings	725,000,000	0	300,000,000	
	03101	20530200	001443	Construction of Sharia Court of Appeal Complex in Bauchi LGA	650,000,000		300,000,000	Non COVID Response
	03101	20520900	001444	Construction of Two (2) Sharia Courts in Giade LGA	50,000,000		0	
	03101	20520800	001445	Construction of Shariah Court Gadau	25,000,000		0	
23020102				Construction / Provision of Residential Buildings	0	0	0	
	03101	20520900	001446	Const. of Two Residential Building for Judge in Giade LGA at Giade	0		0	
				, , , , , , , , , , , , , , , , , , ,				
	03101	20520700	001447	Const. of Two Resid. Building for Judge in Gamawa LGA	0		0	
	03101	20511900	001448	Const. of One Residential Building for Judge in Warji LGA at Warji	0		0	
	03101	20521606	001449	Const. of One Residential Building for Judge in Shira LGA at Disina	0		0	
	03101	20521200	001450	Const. of Two Resid. Building for Insp/Judge at Katagum LGA	0		0	
23020105	03101	20521200	001451	Construction / Provision of Water Facilities				
230301				REHABILITATION / REPAIRS OF FIXED ASSETS - GENERAL				
23030121				Rehabilitation / Repairs of Office Buildings	40,000,000	4,080,544	50,000,000	
	03101	20530200	001452	Rehabilitation/Repairs of Sharia Court of Appeal in Bauchi	40,000,000	4,080,544	50,000,000	Non COVID Response
23030101				rehabilitation / repairs of residential building	0	0	0	
	03101	20530200	001453	Rehabilitation/Repairs of 8 Hon. Kadis Resident in Bauchi	0		0	
				CAPITAL EXPENDITURE TOTAL	766,000,000	4,080,544	350,500,000	

MDA:	MINIST	RY OF WON	MEN AFFAIRS AND	CHILD DEVELOPMENT		ADMIN CODE	051400100100	
Economic Code	Fund Code	Geo Code	Programme Code	Details of Expenditure	Approved Estimates 2020	Actual Expenditure Jan - May 2020	Approved Revised Estimates 2020	COVID-Responsive or Not
2					N	N	N	
23				CAPITAL EXPENDITURE				
2301				FIXED ASSETS PURCHASED				
230101				PURCHASE OF FIXED ASSETS - GENERAL				
23010101				PURCHASE / ACQUISITION OF LAND	0	0	o	
	03101	20530215	001453	Purchase of Land in Bauchi				
23010127	03101	20530215	001454	PURCHASE OF AGRICULTURAL EQUIPMENT	0		0	
23010129	03101	20530215	001455	PURCHASE OF INDUSTRIAL EQUIPMENT	0		0	
23010140	03101	20530215	001456	PURCHASE OF FERTILIZER AND AGRO-CHEMICALS	0		0	
230201				CONSTRUCTION / PROVISION OF FIXED ASSETS - GENERAL				
23020101		<u> </u>		CONSTRUCTION / PROVISION OF OFFICE BUILDINGS	162,000,000	0	0	
	03101	20530215	001457	Construction and Provision of Ultra Modern Women Centre in the State Capital Bauchi (Phase I)	162,000,000		0	
				CAPITAL EXPENDITURE TOTAL	162,000,000	0	0	_

MDA:	MINIST	RY OF EDU	CATION			ADMIN CODE 051700100100				
Economic Code	Fund Code		Programme Code	Details of Expenditure	Approved Estimates 2020	Actual Expenditure Jan - May 2020	Approved Revised Estimates 2020	COVID-Responsive or Not		
2					N	N	N			
23				CAPITAL EXPENDITURE						
2301				FIXED ASSETS PURCHASED						
230101				PURCHASE OF FIXED ASSETS - GENERAL						
23010112				Purchase of Office Furniture and Fittings	50,000,000	0	25,000,000			
	03101	20530200		Student Furniture	50,000,000		25,000,000	Non COVID Response		
	03101	2053200	001458	M O E Bauchi	0		0			
23010113	03101	20530211	001459	purchase of computers	0		0			
23010114	03101	20530211	001460	purchase of computer printers	0		0			
23010115	03101	20530211	001461	Purchase of Photocopying Machines	0		0			
23010119				Purchase of Power Generating Set	0	0	0			
			001462	Purchase of Generating Set for Schools in the State.						
23010124				Purchase of Teaching / Learning Aid Equipment	0	0	0			
	03101	20530214	001463	Zonal Education Offices	0		0			
23010125	03101	20530214	001464	Purchase of Library Books & Equipment	0		0			
23010129	03101	20530214	001465	Purchase of Industrial Equipment	100,000,000		50,000,000	Non COVID Response		
23010130		20530211	001466	Purchase of Recreational Facilities	5,000,000			Non COVID Response		
2302				CONSTRUCTION / PROVISION	.,,		, ,			
230201				CONSTRUCTION / PROVISION OF FIXED ASSETS - GENERAL						
23020101	03101	20530214	001467	Construction / Provision of Office Buildings	0		0			
23020103	1			Construction/Provision Electricity	50,000,000	0	0			
	03101	20530214		Provision of Solar Power Street Lights in Boarding Schools	50,000,000		0			
23020105		20530211	001702	Construction / Provision of Water Facilities	5,000,000		2,500,000			
23020107	1			Construction / Provision of Public Schools	250,000,000	10,825,999	60,825,999	Non COVID Response		
	03101	20530100	001703	Construction of Petroleum Technology Institute at Alkaleri	200,000,000		50,000,000	Non COVID Response		
	03101	20530206	001704	GTC KAFIN MADAKI	30,000,000	10,825,999	10,825,999	Non COVID Response		
	03101	20520806	001705	GSS YUGUDA	20,000,000		0			
	03101	20510401	001706	Construction and Provision of Infrastructure in Government Secondary Schools Across the State.	0		0			

MDA:	MINIST	RY OF EDU	CATION				051700100100	
Economic Code	Fund Code	Geo Code	Programme Code	Details of Expenditure	Approved Estimates 2020	Actual Expenditure Jan - May 2020	Approved Revised Estimates 2020	COVID-Responsive or Not
2					Ħ	Ħ	N	
23020118				Construction / Provision of Infrastructure	1,572,000,000	946,858,703	3,105,942,680	
	09221	20530214	001707	State Education Programme Investment Project (SEPIP)	1,262,000,000	946,858,703	1,065,942,680	Non COVID Response
	09221	13010202	001708	(UNICEF)	280,000,000		40,000,000	Non COVID Response
	09221	20530214	001709	ECR	30,000,000		0	Non COVID Response
	09221	20530214	001709	TETFUND to COVID 19	0		2,000,000,000	COVID Response
23020127				Construction of ICT Infrastructures	15,000,000	0	7,500,000	
	03101	20530214	001710	MINISTRY OF EDUCATION	15,000,000		7,500,000	Non COVID Response
	03101	20511108	001711	GAC JAMA'ARE	0		0	
	03101	20521408	001712	GGC HARDAWA	0		0	
	03101	20530200	001713	Govt Day Army Barrack	0		0	
2303				REHABILITATION / REPAIRS				
230301				REHABILITATION / REPAIRS OF FIXED ASSETS - GEN.				
23030106				Rehabilitation / Repairs - Public Schools	2,000,000,000	41,180,844	300,000,000	
	03101	20530200	001714	Rehablitation of Blown-Off Secondary Schools Across the State.	2,000,000,000	41,180,844	300,000,000	Non COVID Response
23030121	03101	20530214	001715	Rehabilitation / Repairs of Office Buildings	30,000,000		15,000,000	Non COVID Response
23030101				rehabilitation / repairs of residential building	1,000,000,000	1,180,844	201,180,844	
	03101	20530200	001716	Rehabilitation of Staff Quarters Across the State.	1,000,000,000	1,180,844	201,180,844	Non COVID Response
230501				ACQUISITION OF NON TANGIBLE ASSETS				
23050102	03101	20530211	001717	Computer software acquisition	0		0	
23050103				Monitoring and Evaluation	10,000,000	0	5,000,000	
	03101	20530200	001718	M & E	10,000,000		5,000,000	Non COVID Response
				CAPITAL EXPENDITURE TOTAL	5,087,000,000	1,000,046,389	3,775,449,523	

MDA:	STATE U	UNIVERSAL	BASIC EDUCATION	N		ADMIN CODE	051700300100	
Economic Code	Fund Code	Geo Code	Programme Code	Details of Expenditure	Approved Estimates 2020	Actual Expenditure Jan - May 2020	Approved Revised Estimates 2020	COVID-Responsive or Not
2					N	N	N	
23				CAPITAL EXPENDITURE				
2301				FIXED ASSETS PURCHASED				
230101				PURCHASE OF FIXED ASSETS - GENERAL				
23010105	03101	20530200	001719	Purchase of Motor Vehicles	0		0	
23010114	03101	20530200	001720	purchase of computer printers	0		0	
23010115	03101	20530200	001721	purchase of photocopying machines	0		0	
23010114	03101	20530200	001722	purchase of Desktop Computers & Accessories	0		0	
23010117	03101	20530200	001723	purchase of Shredding machines (canon 8HQ)	0		0	
23010128				Purchase of Security Equipment	0	0	0	
	03101	20530200	001723	Purchase of File Cabinets (Gubabi Waterproof)	0		0	
23010129				Purchase of Industrail Equipments	15,000,000	0	7,500,000	
	03101	20530200	001724	Purchase of Hostel materials (Tsangaya)	15,000,000		7,500,000	Non COVID Response
	03101	20530200	001725	purchase of refrigerators (Thermacool FS)	0		0	
	03101	20530200	001726	purchase of Split Airconditioners (panasonic) with accessories	0		0	
23010118	03101	20530200	001727	purchase of Scanners	0		0	
23010112				Purchase of Office Furniture and Fittings	150,000,000	0	75,000,000	
	03101	20530200	001728	Purchase of Classroom Furniture for Schools Across the State.	150,000,000		75,000,000	Non COVID Response
2302				CONSTRUCTION / PROVISION				
230201				CONSTRUCTION / PROVISION OF FIXED ASSETS - GENERAL				
23020101	03101	20530200	001729	Construction / Provision of Office Buildings	0		0	
23030121				Rehabilitation / Repairs of Office Buildings	0	0	0	
	3101	20530215	001730	Reabilitation of Guest House SUBEB HQTRS	0		0	
23020105				Construction / Provision of Water Facilities	95,752,690	0	42,876,345	
	03101	20530100	001731	Construction / Provision of Water Facilities at LGA Primary Schools Across the State.	95,752,690		42,876.345	Non COVID Response
23020107				Construction / Provision of Public Schools	758,800,000	0		
	03101	20530200	001732	Construction of Public Schools Across the State.	758,800,000		i i	Non COVID Response

MDA:	STATE I	UNTVERSAL	BASIC EDUCATIO	N		ADMIN CODE	051700300100	
Economic Code	Fund Code		Programme Code		Approved Estimates 2020	Actual Expenditure Jan - May 2020	Approved Revised Estimates 2020	COVID-Responsive or Not
2					N	N	N	
23020111				Contruction/Provision of Libraries	0	0	0	
	03101	20530200	001733	Contruction/Provision of Libraries	0		0	
	03101	20530200	001734	Construction/provision of Agricultural facilities	0		0	
23020118				Construction / Provision of Infrastructure	1,300,000,000	120,000,000	220,000,000	
	08119	20530200	001837	NEI + (USAID)	200,000,000	120,000,000	70,000,000	Non COVID Response
	08119	20530200	001838	UNICEF	50,000,000		25,000,000	Non COVID Response
	08119	20530200	001839	UNESCO	50,000,000		25,000,000	Non COVID Response
	08119	20530200	001840	BESDA	1,000,000,000		100,000,000	Non COVID Response
2303				REHABILITATION / REPAIRS				
230301				REHABILITATION / REPAIRS OF FIXED ASSETS - GENERAL				
23030106				Rehabilitation / Repairs - Public Schools	450,000,000	0	225,000,000	
	03101	20530200	001842	Renovations and Repairs of Public Schools Across the State.	450,000,000		225,000,000	Non COVID Response
	03101	20530200	001863	Renovation of Offices @ SUBEB HQTRS	0		0	
2305				OTHER CAPITAL PROJECTS				
230501				ACQUISITION OF NON TANGIBLE ASSETS				
23050103				Monitoring and Evaluation	0	0	0	
	03101	20530200	001864	monitoring and evaluation of projects for SUBEB Headquarters	0		0	
	03101	20530200	001865	Monitoring and Evaluation of Projects (Quality Assurance /Inspections)	0		0	
				CAPITAL EXPENDITURE TOTAL	2,769,552,690	120,000,000	879,776,345	

MDA:	AGENC	FOR NOM	ADIC EDUCATION			ADMIN CODE	051701100100	
Economic Code	Fund Code	Geo Code	Programme Code	Details of Expenditure	Approved Estimates 2020	Actual Expenditure Jan - May 2020	Approved Revised Estimates 2020	COVID-Responsive
2					*	N	N	
23				CAPITAL EXPENDITURE				
2301				FIXED ASSETS PURCHASED				
230101				PURCHASE OF FIXED ASSETS - GENERAL				
23010104				Purchase Motor Cycles/Bicycles	3,000,000	0	0	
	03101	20530200	001866	Purchase Motor Cycles/Bicycles	3,000,000		0	
23010112				Purchase of Office Furniture and Fittings	10,000,000	0	5,000,000	
	03101	20530100	001867	Purchase of Classroom Furnitures for 2 Nomadic Schools in Across the State.	10,000,000		5,000,000	Non COVID Response
23010124	03101	20530200	001868	purchase of teaching / learning aid equipment	10,000,000		5,000,000	Non COVID Response
23010126	03101	20530200	001869	purchase of sporting / gaming equipment	3,000,000		1,500,000	Non COVID Response
2302				CONSTRUCTION / PROVISION				
230201				CONSTRUCTION / PROVISION OF FIXED ASSETS - GENERAL				
23020107	,			Construction / Provision of Public Schools	100,000,000	0	50,000,000	
	03101	20530114	001870	Construction/Provision of Public Schools for Nomadic Education Across the State	100,000,000		50,000,000	Non COVID Response
230301				rehabilitation / repairs of fixed assets - general				
23030106	03101	20530200	001871	rehabilitation / repairs - public schools	20,000,000		10,000,000	Non COVID Response
230501				acquisition of non tangible assets				
23050103	03101	20530200	001872	monitoring and evaluation	5,000,000		5,000,000	Non COVID Response
				CAPITAL EXPENDITURE TOTAL	151,000,000	0	76,500,000	

FUNCTIONAL CODE:70922

Code	MDA:	SPECIA	L SCHOOLS	MANAGEMENT BO	NT BOARD			051706500100	
CAPITAL EXPENDITURE		Fund				• •	Actual Expenditure	Approved Revised	COVID-Responsive or Not
230101	2					N	*	N	
2301012 Purchase of FIXED ASSETS - GENERAL Display	23				CAPITAL EXPENDITURE				
23010112 Purchase of Office Furniture and Fittings 10,452,025 0 5,226,013	2301				FIXED ASSETS PURCHASED				
03101 20521212 001873 Purch. of furniture in Azare Special School at Madangala ward. 2,500,000 1,250,000 1,250,000 Non COV	230101				PURCHASE OF FIXED ASSETS - GENERAL				
03101 20531807 001874 Purch. of school furniture for Special School Toro in Ribina ward. 2,500,000 1,250,000 Non COV.	23010112				Purchase of Office Furniture and Fittings	10,452,025	0	5,226,013	
03101 20510805 001875 Purchase of school furniture for G.G.C. Kafin Madaki 2,500,000 1,250,000 Non COV.		03101	20521212	001873	Purch. of furniture in Azare Special School at Madangala ward.	2,500,000		1,250,000	Non COVID Response
03101 20522015 001876 Purchase of School furniture at G.C. Sakwa in Sakwa "A" ward. 2,952,025 1,476,013 Non COV.		03101	20531807	001874	Purch. of school furniture for Special School Toro in Ribina ward.	2,500,000		1,250,000	Non COVID Response
23010124 Section Purchase of Teaching / Learning Aid Equipment S,000,000 C,500,000 S,000,000 S,000,0		03101	20510805	001875	Purchase of school furniture for G.G.C. Kafin Madaki	2,500,000		1,250,000	Non COVID Response
03101 20531807 001877 Purchase of Teaching/Learning Materials to G.C. Toro 1,000,000 500,000 Non COV.		03101	20522015	001876	Purchase of school furniture at G.C. Sakwa in Sakwa "A" ward.	2,952,025		1,476,013	Non COVID Response
03101 20510805 001878 Purchase of Teaching/Learning Materials to G.G.C. S K/Madaki 1,500,000 750,000 Non COV.	23010124				Purchase of Teaching / Learning Aid Equipment	5,000,000	0	2,500,000	
03101 20510805 001878 Purchase of Teaching/Learning Materials to G.G.C. S K/Madaki 1,500,000 750,000 Non COV.		03101	20531807	001877	Purchase of Teaching/Learning Materials to G.C. Toro	1,000,000		500,000	Non COVID Response
2010126		03101	20510805	001878	Purchase of Teaching/Learning Materials to G.G.C. S K/Madaki	1,500,000			Non COVID Response
23010126		03101	20530203	001879	Jibril Aminu Primary /Secondary School & 2 Model Primary Schools	2,500,000			
CONST / PROVISION OF FIXED ASSETS - GENERAL	23010126						0		
Construction/Provision of Public Schools 150,000,000 0 20,000,000	2302				CONSTRUCTION / PROVISION				
03101 20521200 001880 Construction of Staff Quarters @ GGC Sakwa . 0 0 0 0 0 0 0 0 0	230201				CONST / PROVISION OF FIXED ASSETS - GENERAL				
03101 20530200 001881 Construction of Assembly Hall JAMSS 0 0 0 0 0 0 0 0 0	23020107				Construciton/Provision of Public Schools	150,000,000	0	20,000,000	
03101 20530200 001882 Construction of 4 Laborotary Building . 0 0 0 0 0 0 0 0 0		03101	20521200	001880	Construction of Staff Quarters @ GGC Sakwa .	0		0	
230301 20521807 001883 Fencing of Special Schools Toro 150,000,000 20,000,000 Non COV.		03101	20530200	001881	Construction of Assembly Hall JAMSS	0		0	
230301 REHABILITATION / REPAIRS OF FIXED ASSETS - GENERAL 23030106 Rehabilitation / Repairs - Public Schools 154,000,000 1,753,500 28,753,500 03101 20521212 001884 Repairs of hostels and classrooms in G.C. Azare . 0 0 Repairs of hostels, classrooms, offices and Dining Hall in G.G.C. 150,000,000 1,753,500 26,753,500 Non COV. 26,753,500 26,753,500 Non COV. 26,753,500 26,753,500 26,753,500 26,753,500 26,753,500 26,753,500 26,753,500 26,753,500 26,753,500		03101	20530200	001882	Construction of 4 Laborotary Building .	0		0	
Rehabilitation / Repairs - Public Schools 154,000,000 1,753,500 28,753,500		03101	20521807	001883	Fencing of Special Schools Toro	150,000,000		20,000,000	Non COVID Response
Rehabilitation / Repairs - Public Schools 154,000,000 1,753,500 28,753,500	220204				DELIABILITATION / DEDAIDS OF FIVEN ASSETS. CENEDAL				
03101 20521212 001884 Repairs of hostels and classrooms in G.C. Azare . 0					•	154 000 000	1 752 500	28 752 500	
Repairs of hostels, classrooms, offices and Dining Hall in G.G.C. 150,000,000 1,753,500 26,753,500 Non COV.	25050100	1	20521212	001884	, ,	134,000,000	1,733,300	20,733,300	
03101 20510805 001885 K/Madaki. 150,000,000 1,753,500 26,753,500 Non COV. 03101 20510805 001886 Repairs of staff Quarters G.G.C. K/Madaki. 0 0 0 03101 20521212 001887 Repairs of staff Quarters G.G.C. Azare. 0 0 0 Repairs of classrooms and offices in Jibril Aminu Primary/Secondary 4,000,000 2,000,000 Non COV.		03101	20321212	001004				0	
03101 20521212 001887 Repairs of staff Quarters G.G.C. Azare. 0 0 03101 20530203 001888 Schools in Dan-Iya Ward. 4,000,000 4,000,000 2,000,000 Non COV.		03101	20510805	001885		150,000,000	1,753,500	26,753,500	Non COVID Response
Repairs of classrooms and offices in Jibril Aminu Primary/Secondary Schools in Dan-Iya Ward. A,000,000 A,000,000 A,000,000		03101	20510805	001886	Repairs of staff Quarters G.G.C. K/Madaki.	0		0	
03101 20530203 001888 Schools in Dan-Iya Ward. 4,000,000 2,000,000 Non COV		03101	20521212	001887		0		0	
		03101	20530203	001888		4 000 000		2 000 000	Non COVID Posperso
100100 100100 1001000 100110011119 tilla Civilation 1001000 10011001119 tilla Civilation 1001000 10011001119 tilla Civilation 1001000 10011001119 tilla Civilation 1001000 1001000 1001100119 tilla Civilation 1001000 1001100119 tilla Civilation 1001000 1001100119 tilla Civilation 10010000 1001000 10010000 10010000 10010000 10010000 10010000 10010000 100100	23050103				<u> </u>		991 000	, ,	'
CAPITAL EXPENDITURE TOTAL 352,952,025 2,744,500 62,470,513		33101	23030103	001003					

FUNCTIONAL CODE:70133 ADMIN CODE051705400100

MDA:		TEACHERS	' SERVICE COMMIS	SION		ADMIN CODE	051705400100	
Economic Code	Fund Code	Geo Code	Programme Code	Details of Expenditure	Approved Estimates 2020	Actual Expenditure Jan - May 2020	Approved Revised Estimates 2020	COVID-Responsive or Not
2					N	N	N	
23				CAPITAL EXPENDITURE				
2301				FIXED ASSETS PURCHASED				
230101				PURCHASE OF FIXED ASSETS - GENERAL				
23010112	03101	20530203	001889	purchase of office furniture and fittings	15,000,000		7,500,000	Non COVID Response
23010113				purchase of computers	2,250,000	0	1,125,000	
	03101	20530203	18090000061011	Laptops (HP750 GB, 4RM Window 7 Professional)	1,500,000		750,000	Non COVID Response
	03101	20530203	18090000071011	Desktop computers & Accessories HPL 170	750,000		375,000	Non COVID Response
23010114				purchase of computer printers	650,000	0	325,000	
	03101	20530203	18090000081012	6 Printer Laser Jet HP P1560	650,000		325,000	Non COVID Response
23010115				purchase of photocopying machines	700,000	0	350,000	
	03101	20530203	18090000091013	Photocopier Machine	700,000		350,000	Non COVID Response
23010119				purchase of power generating set	750,000	0	375,000	
	03101	20530203	18090000131017	Generator	750,000		375,000	Non COVID Response
23030121				Rehabilitation / Repairs of Office Buildings	30,000,000	0	0	
_	03101	20530203	18090000131017	Rehabilitation of Office Building	30,000,000		0	
2305				OTHER CAPITAL PROJECTS				
230501				ACQUISITION OF NON TANGIBLE ASSETS				
23050102	03101	20530200	18090000431085	computer software acquisition	15,000,000		0	
23050103	03101	20530200		monitoring and evaluation	500,351		0	
				CAPITAL EXPENDITURE TOTAL	64,850,351	0	9,675,000	

MDA:	BAUCH:	STATE SC	HOLARSHIP BOARI			ADMIN CODE	051705600100	
Economic Code	Fund Code	Geo Code	Programme Code	Details of Expenditure	Approved Estimates 2020	Actual Expenditure Jan - May 2020	Approved Revised Estimates 2020	COVID-Responsive
2					N	N	N	
23				CAPITAL EXPENDITURE				
2301				FIXED ASSETS PURCHASED				
230101				PURCHASE OF FIXED ASSETS - GENERAL				
23010112	03101	20530200	001889	Purchase of Office Furniture and Fittings	371,000		371,000	Non COVID Response
23010113	03101	20530200	001890	purchase of computers	0		C)
23010114	03101	20530200	001891	purchase of computer printers	0		O)
23010115	03101	20530200	001892	purchase of photocopying machines	0		O)
23010117	03101	20530200	001893	purchase of shredding machines	0		0)
23010118	03101	20530200	001894	purchase of scanners	0		0)
23010119	03101	20530200	001895	Purchase of Power Generating Set	90,300		0)
23010123	03101	20530200	001896	purchase of fire fighting equipment	0		0)
23010132	03101	20530200	001897	purchase of security equipment	0		0)
2302				CONSTRUCTION / PROVISION				
230201				CONSTRUCTION / PROVISION OF FIXED ASSETS - GENERAL				
23020127	03101	20530200	001898	Construction of ICT Infrastructures	0		0)
2305				OTHER CAPITAL PROJECTS				
230501				ACQUISITION OF NON TANGIBLE ASSETS				
23050102	03101	20530200	001899	Computer Software Acquisition	7,000,000		7,000,000	Non COVID Response
23050103		20530200	001900	monitoring and evaluation	0		0	
				CAPITAL EXPENDITURE TOTAL	7,461,300	l o	7,371,000	

FUNCTIONAL CODE:70960

ADMIN CODE 051702100100

MDA:	BAUCH	STATE UN	IVERSITY			ADMIN CODE	051702100100	
Economic Code	Fund Code		Programme Code	Details of Expenditure	Approved Estimates 2020	Actual Expenditure Jan - May 2020	Approved Revised Estimates 2020	COVID-Responsive or Not
2					N	N	N	
23				CAPITAL EXPENDITURE				
2301				FIXED ASSETS PURCHASED				
230101				PURCHASE OF FIXED ASSETS - GENERAL				
23010101				purchase / acquisition of land	0	0	0	
		20511400	001901	Misau Campus	0		0	
		20521106	001902	Jama'are Campus	0		n	
23010105		20321100	001302	purchase of motor vehicles	65,000,000	0	32,500,000	
25010105		20521007	001903	Main Campus, Gadau	65,000,000	•		Non COVID Response
		20511400	001904	Misau Campus	05,000,000		32,300,000	Non COVID Response
		20530119	001905	Bauchi Campus	0		0	
		20521106	001906	Jama'are Campus	0		0	
23010112		20321100	001300	purchase of office furniture and fittings	0	0	0	
		20521007	001907	Main Campus, Gadau	0		0	
		20511400	001908	Misau Campus	0		0	
		20530119	001909	Bauchi Campus	0		0	
		20521106	001910	Jama'are Campus	0		0	
23010113				purchase of computers	0	0	0	
	03101	20521007	001911	Main Campus, Gadau	0		0	
	03101	20511400	001912	Misau Campus	0		0	
		20530119	001913	Bauchi Campus	0		0	
		20521106	001914	Jama'are Campus	0		0	
23010114				purchase of computer printers (Maiden Convocation)	200,000,000	0	100,000,000	
	03101	20521007	001915	Main Campus, Gadau	130,000,000		65,000,000	Non COVID Response
	03101	20511400	001916	Misau Campus	30,000,000		15,000,000	Non COVID Response
	03101	20530119	001917	Bauchi Campus	40,000,000			Non COVID Response
	03101	20521106	001918	Jama'are Campus	0		0	
23010115				purchase of photocopying machines	0	0	0	
	03101	20521007	001919	Main Campus, Gadau	0		0	
	03101	20511400	001920	Misau Campus	0		0	
		20530119	001921	Bauchi Campus	0		0	
	03101	20521106	001922	Jama'are Campus	0		0	
23010117				purchase of shredding machines	0	0		
		20521007	001923	Main Campus, Gadau	0		0	
		20530119	001924	Bauchi Campus	0		0	
		20511400	001925	Misau Campus	0		0	
		20521106	001926	Jama'are Campus	0		0	
23010123				Purchase of fire fighting equipment	0	_		
		20521007	001927	Main Campus, Gadau	0		0	
	03101	20511400	001928	Misau Campus	0		0	

MDA:	BAUCH	STATE UN	IVERSITY			ADMIN CODE	051702100100	
Economic Code	Fund Code	Geo Code	Programme Code	Details of Expenditure	Approved Estimates 2020	Actual Expenditure Jan - May 2020	Approved Revised Estimates 2020	COVID-Responsive or Not
2					*	Ħ	N	
	03101	20530119		Bauchi Campus	0		0	
	03101	20521106	001929	Jama'are Campus	0		0	
23010125				Purchase of library books & equipment	0	0	0	
	03101	20521007	001930	Main Campus, Gadau	0		0	
	03101	20511400	001931	Misau Campus	0		0	
	03101	20530119	001932	Bauchi Campus	0		0	
	03101	20521106	001933	Jama'are Campus	0		0	
23010128				Purchase of security equipment (Accreditation Preparation/equ	160,000,000	0	80,000,000	
	03101	20521007	001934	Main Campus, Gadau	80,000,000		40,000,000	Non COVID Response
	03101	20511400	001935	Misau Campus	35,000,000		17,500,000	Non COVID Response
	03101	20530119		Bauchi Campus	45,000,000			Non COVID Response
	03101	20530114	001937	Jama'are Campus	0		0	
230201				CONST/ PROVISION OF FIXED ASSETS - GENERAL				
23020107				Construction / Provision of Public Schools	0	0	0	
	03101	20521007	001938	Main Campus, Gadau	0		0	
	03101	20530119	001939	Bauchi Campus	0		0	
	03101	20521106	001940	Jama'are Campus	0		0	
23020105				construction / provision of water facilities	0	0	0	
	03101	20521007	001941	Main Campus, Gadau	0		0	
	03101	20511400	001942	Misau Campus	0		0	
	03101	20530119		Bauchi Campus	0		0	
	03101	20521106	001944	Jama'are Campus	0		0	
23020114				Construction / Provision of Roads	0	0	25,000,000	
	03101	20521106	001944	Constructions of within the Campuses	0			Non COVID Response
23020118				Construction/Provision of Infrastructure	500,000,000	0		
	03101	20530200	001945	Construction/Provision of Infrastructure (TETfund Projects)	500,000,000		250,000,000	Non COVID Response
230301				REHABILITATION / REPAIRS OF FIXED ASSETS - GENERAL	,		, ,	·
23030106				Rehabilitation / repairs - public schools	0	0	0	
	03101	20521007		Main Campus, Gadau	0		0	
		20511400		Misau Campus	0		0	
		20530119		Bauchi Campus	0		0	
	03101	20521106	001949	Jama'are Campus	0		0	
230401				PRESERVATION OF THE ENVIRONMENT - GENERAL				
23040101				Tree planting	0	0	0	
	03101	20521007	001950	Main Campus, Gadau	0		0	
		20511400		Misau Campus	0		0	
	03101			Bauchi Campus	0		0	
	03101		001953	Jama'are Campus	0		0	
				CAPITAL EXPENDITURE TOTAL	925,000,000	0	487,500,000	

FUNCTIONAL CODE:70941 ADMIN CODE051706600100

MDA:	AMINU	SALEH COL	LEGE OF EDUCATION	ON, AZARE		ADMIN CODE	051706600100	
Economic Code	Fund Code	Geo Code	Programme Code	Details of Expenditure	Approved Estimates 2020	Actual Expenditure Jan - May 2020	Approved Revised Estimates 2020	COVID-Responsive or Not
2					N	N	N	
23				CAPITAL EXPENDITURE				
2301				FIXED ASSETS PURCHASED				
23010105	;			Purchase of Motor Vehicle	20,000,000	0	10,000,000	
	03101	20530203	001953	Procurement of Utitlity Vehicles	20,000,000		10,000,000	Non COVID Response
23020114	ļ			Construction / provision of roads	10,000,000	0	5,000,000	
	03101	20521219	001954	5km tarred road and drainage	10,000,000		5,000,000	Non COVID Response
23020123	03101	20521219	001955	Construction of traffic /street lights	0		0	
23020118	3			Construction/Provision of Infrastructure	350,000,000	0	175,000,000	
	03101	20530200	001956	Construction/Provision of Infrastructure (TETfund Projects)	350,000,000		175,000,000	Non COVID Response
2303				REHABILITATION / REPAIRS				
230301				REHABILITATION / REPAIRS OF FIXED ASSETS - GEN,				
23030101				rehabilitation / repairs of residential building (Staff Quarters)	230,000,000	0	70,000,000	
	03101	20530103	001957	Staff Quarters	160,000,000		50,000,000	Non COVID Response
·	03101	20530103	001958	Rehabilitation/Repairs Housing (Students Hostel)	70,000,000		20,000,000	Non COVID Response
23030106	03101	20530216	001959	Rehabilitation / Repairs Of Public schools	0		0	
23030121	03101	20530216	001960	Rehabilitation / Repairs Of Office Buildings	0		0	
				CAPITAL EXPENDITURE TOTAL	590,000,000	0	250,000,000	

FUNCTIONAL CODE:70941 ADMIN CODE051706800100

MDA:	A.D. RU	FAI CLIS, N	1ISAU			ADMIN CODE	051706800100	
Economic Code	Fund Code	Geo Code	Programme Code	Details of Expenditure	Approved Estimates 2020	Actual Expenditure Jan - May 2020	Approved Revised Estimates 2020	COVID-Responsive
2					N	N	N	
23				CAPITAL EXPENDITURE				
2301				FIXED ASSETS PURCHASED				
230101				PURCHASE OF FIXED ASSETS - GENERAL				
23010112	03101	20511400	001960	purchase of office furniture and fittings	0		0	
23010114	03101	20511400	001961	Purchase of computer printers	0		0	
23010122	03101	20511400	001962	Purchase of health / medical equipment	0		0	
23010124	03101	20511400	001963	Purchase of teaching / learning aid equipment	0		0	
23010125	03101	20511400	001964	Purchase of library books & equipment	1,000,000		500,000	Non COVID Response
23010132	03101	20511400	001965	Purchases of Security Equipment	3,000,000		1,500,000	Non COVID Response
230201				CONSTRUCTION / PROVISION OF FIXED ASSETS - GENERAL				
23020107				Construction / provision of public schools	5,000,000	700,000	2,500,000	
	03101	20511400	001966	Public School	5,000,000	700,000	2,500,000	Non COVID Response
23020111	03101	20511400	001967	Construction / provision of libraries	100,000,000		50,000,000	Non COVID Response
23020101	03101	20511400	001968	Construction / provision of office buildings	0		0	
230401				preservation of the environment - general				
23040101	03101	20511400	001969	Tree planting	0		0	
230501				Acquisition of non tangible assets				
23050101	03101	20511400	001970	Research and development	0		0	
23050104	03101	03101	001971	Anniversaries & Celebration	5,000,000		2,500,000	
				CAPITAL EXPENDITURE TOTAL	109,000,000	700,000	54,500,000	

MDA:	ABUBAI	KAR TATAR	I ALI POLYTECHNI	С		ADMIN CODE	051701800100	
Economic Code	Fund Code		Programme Code	Details of Expenditure	Approved Estimates 2020	Actual Expenditure Jan - May 2020	Approved Revised Estimates 2020	COVID-Responsive or Not
2					N	Ħ	N	
23				CAPITAL EXPENDITURE				
2301				FIXED ASSETS PURCHASED				
230101				PURCHASE OF FIXED ASSETS - GENERAL				
23010102	!			Purchase of Residential Building	0		20,000,000	Non COVID Response
23010105	03101	20530216	001971	purchase of motor vehicles	15,000,000		0	
23010112	03101	20530216	001972	Purchase of Office Furniture and Fittings	0		0	
23010113	03101	20530216	001973	purchase of computers	0		0	
23010115	03101	20530216	001974	purchase of photocopying machines	0		0	
23010124	03101	20530216	001975	Purchase of Teaching / Learning Aid Equipment	0		0	
23010125	03101	20530216	001976	purchase of library books & equipment	5,000,000		2,500,000	Non COVID Response
23010126	03101	20530216	001977	purchase of sporting / gaming equipment	2,000,000		1,000,000	Non COVID Response
2302				CONSTRUCTION / PROVISION				
230201				CONSTRUCTION / PROVISION OF FIXED ASSETS - GENERAL				
23020103	03101	20530216	001978	Construction / provision of electricity	20,000,000		10,000,000	Non COVID Response
23020105	03101	20530216	001979	Construction / provision of water facilities	10,000,000		5,000,000	Non COVID Response
23020107	,			Construction / Provision of Public Schools	255,000,000	0	67,500,000	
	03101	20530216	001980	Construction of parameter wall fencing	70,000,000		0	
	03101	20530216	001981	Construction & furnishing of 500 capacity examiination hall.	85,000,000		42,500,000	Non COVID Response
	03101	20530216	001982	Construction & furnishing of 300. capacity examination hall	50,000,000		0	
	03101	20530216	001983	Construction & furnishing Laboratories and class.rooms Block	50,000,000		25,000,000	Non COVID Response

MDA:	ABUBA	KAR TATAR	I ALI POLYTECHNI	C		ADMIN CODE	051701800100	
Economic Code	Fund Code	Geo Code	Programme Code	Details of Expenditure	Approved Estimates 2020	Actual Expenditure Jan - May 2020	Approved Revised Estimates 2020	COVID-Responsive or Not
2					Ħ	N	N	
23020110	03101	20530216	001984	Construction / provisions of fire fighting station	0		0	
23020112	03101	20530216	001985	construction / provision of sporting facilities	0		0	
23020114	03101	20530216	001986	Construction / Provision of Roads@Drainages	10,000,000		5,000,000	Non COVID Response
23020118	3			Construction / Provision of Infrastructure	300,000,000	0	150,000,000	
	03101	20530216	001987	TETFUND	300,000,000		150,000,000	Non COVID Response
	03101	20530217	001988	Construction / provisions of Intrastructure(Re-establishment of Polytechnics Boundary, expansion	0		0	
230301				rehabilitation / repairs of fixed assets - general				
23030106	03101	20530216	001989	Rehabilitation / Repairs Of Public schools	30,000,000		15,000,000	Non COVID Response
230401				preservation of the environment - general				
23040102	03101	20530216	001990	Erosion & flood control	0		0	
2305				other capital projects				
230501				acquisition of non tangible assets				
23050101				research and development	85,000,000	0	42,500,000	
	03101	20530216	001991	Research Funds	25,000,000		12,500,000	Non COVID Response
	03101	20530216	001992	Manuscript Development	5,000,000		2,500,000	Non COVID Response
	03101	20530216	001993	Pubications Of Journals	5,000,000			Non COVID Response
	03101	20530216	001994	Academic Staff Training And Development	50,000,000		25,000,000	Non COVID Response
				CAPITAL EXPENDITURE TOTAL	732,000,000	0	318,500,000	

						TONCTIONAL CODE.				
MDA:	BAUCH1	STATE LIB	RARY BOARD			ADMIN CODE	051700800100			
Economic Code	Fund Code	Geo Code	Programme Code	Details of Expenditure	Approved Estimates 2020	Actual Expenditure Jan - May 2020	Approved Revised Estimates 2020	COVID-Responsive or Not		
2					N	N	×			
23				CAPITAL EXPENDITURE						
2301				FIXED ASSETS PURCHASED						
230101				PURCHASE OF FIXED ASSETS - GENERAL						
23010113	03101	20530203	001995	Purchase of Computers	10,000,000		15,000,000	Non COVID Response		
23010125	03101	20530203	001996	PURCHASE OF LIBRARY BOOKS & EQUIPMENT			0			
23010115	03101	20530203	001997	Pur. of Comp. Printers	0		0			
23010123	03101	20530203	001998	Pur. of Potoco. Machien	0		0			
23010125	03101	20530203	001999	Pur. of fire Fighting Equi.	0		0			
				PURCHASE OF LIBRARY BOOKS & EQUIPMENT	20,000,000	3,759,000	10,000,000	Non COVID Response		
230201				CONSTRUCTION / PROVISION OF FIXED ASSETS - GENERAL						
23020111	03101	20511410	002000	Construction / Provision of Libraries	0		0			
23020127	03101	20530203	002001	Construction of ICT Infrastructures	6,000,000		3,000,000	Non COVID Response		
230301				REHABILITATION / REPAIRS OF FIXED ASSETS - GENERAL						
23030110	03101	20521201	002002	Rehabilitation / Repairs - Libraries	70,000,000		35,000,000	Non COVID Response		
23030121	03101	20530203	002003	Rehabilitation / Repairs of Office Buildings			0			
230501				ACQUISITION OF NON TANGIBLE ASSETS						
23050102	03101	20530203	002004	Computer Software Acquisition	400,000		200,000	Non COVID Response		
				CAPITAL EXPENDITURE TOTAL	106,400,000	3,759,000	63,200,000			

MDA:	BALICH	STATE AG	ENCY FOR MASS FO	DUCATION (BASAME)		ADMIN CODE	051706900100	
Economic Code	Fund Code		Programme Code	Details of Expenditure	Approved Estimates 2020	Actual Expenditure Jan - May 2020	Approved Revised Estimates 2020	COVID-Responsive or Not
2					×	*	N	
23				CAPITAL EXPENDITURE				
2301				FIXED ASSETS PURCHASED				
230101				PURCHASE OF FIXED ASSETS - GENERAL				
23010102	03101	20521200	002004	Purchase Of Office Building at Azare	0		0	
23010104	03101	20530204	002005	purchase motor cycles	5,000,000		2,500,000	Non COVID Response
23010112		20530204	002006	purchase of office furniture and fittings	4,300,000			Non COVID Response
23010113		20530204	002007	purchase of computers	3,000,000		•	Non COVID Response
23010114	1	20530204	002008	Purchase Of Computer Printers	0		0	
23010115		20530204	002009	Purchase Of Photocopying Machines	0		0	
23010118		20530204	002010	Purchase of Scanners	0		0	
23010119		20530204	002011	Purchase of Power Generating Sets	0		0	
23010120		20530204	002012	Purchase of Canteen/Kitchen Equipment	10,000,000		5,000,000	Non COVID Response
23010124		20530204	002012	Purchase of Teaching and Learning Equipment	24,000,000	23,956,948		Non COVID Response
230201	03101	20330201	002013	CONST. / PROVISION OF FIXED ASSETS - GENERAL	2 1/000/000	25/550/510	33/333/313	Non covid response
23020118				Construction / Provision of Infrastructure	100,000,000	0	50,000,000	
	03101	20530216	002014	UNESCO	35,000,000	•		Non COVID Response
	03101	20530216		Local Government Contribution to BASAME	65,000,000			Non COVID Response
23020127	03101	20530210	002015	construction of ict infrastructures	2,000,000		32,300,000	Non COVID Response
2303	03101	20330204	002010	REHABILITATION / REPAIRS	2,000,000			
230301				REHAB. / REPAIRS OF FIXED ASSETS - GENERAL				
23030121				Rehabilitation / Repairs of Office Buildings	103,700,000	28,688,759	73,688,759	
		20530204	002017	Bauchi South Zonal Office, Bauchi	5,000,000			Non COVID Response
		20510501	002018	Bauchi Central Zonal Office,Darazo	5,000,000			Non COVID Response
		20521219	002019	Rehabilitation of North Zonal Office, Azare	6,200,000	5,999,587		Non COVID Response
		20511411	002020	Misau Women Education Center	5,000,000	0		Non COVID Response
		20521106	002021	Jama'are Women Education Center	5,000,000	16.052.025	2,500,000	Non COVID Response
		20531309 20531309	002022 002023	Kirfi Women Education Center Ningi Women Center	17,500,000 10,000,000	16,852,935 5,836,237		Non COVID Response
		20531309	002023	Gamawa Women Education Center	10,000,000	5,830,237		Non COVID Response
		20531309	002024	Alkaleri Women Education Center	10,000,000			Non COVID Response
		20531309	002025	Dambam Women Education Center	10,000,000			Non COVID Response
		20531309	002027	Tafawa Balewa Women Education Center	10,000,000			Non COVID Response
		20531309	002028	Shira Women Education Center	10,000,000			Non COVID Response
23050103		20530204	002029	Monitoring and Evalaution	25,277,502			Non COVID Response
				CAPITAL EXPENDITURE TOTAL	177,277,502	52,645,707		

FUNCTIONAL CODE:70941

MDA: ADAMU TAFAWA BALEWA COLLEGE OF EDUCATION KANGERE 051706900100

MDA:	ADAMU	IAFAWA B	ALEWA COLLEGE C	F EDUCATION KANGERE		ADMIN CODE	051/06900100	,
Economic Code	Fund Code	Geo Code	Programme Code	Details of Expenditure	Approved Estimates 2020	Actual Expenditure Jan - May 2020	Approved Revised Estimates 2020	COVID-Responsive or Not
2					N	N	N	
2301				FIXED ASSETS PURCHASED				
230101				PURCHASE OF FIXED ASSETS - GENERAL				
23010101	03101	20530209	0 5470500071401	PURCHASE/ ACQUISITION OF LAND	86,000,000		20,000,000	Non COVID Response
23010105	03101	20530209	0 5470500071405	PURCHASE OF MOTOR VEHICLES	10,000,000		0	
23010112	03101	20530209	0 5470500071409	PURCHASE OF OFFICE FURNITURE AND FITTING	12,000,000		6,000,000	Non COVID Response
23010124	03101	20530209	0 5470500071421	PURCH. OF TEACHING/LEARNING AID EQUIPT	30,000		0	
23010113	03101	20530209	0 5470500071410	PURCHASE OF COMPUTERS	8,000,000		4,000,000	Non COVID Response
23010114	03101	20530209	0 5470500071411	PURCHASE OF COMPUTERS PRINTERS	0		0	
23010115	03101	20530209	0 5470500071412	PURCHASE OF PHOTOCOPYING MACHINES	2,000,000		1,000,000	Non COVID Response
23010118	03101	20530209	0 5470500071415	PURCAHSE OF SCANNERS	0		0	
23010120	03101	20530209	0 5470500071417	PURCHASE OF CANTTEN/KITCHEN EQUIPMENT	0		0	
23010121	03101	20530209	0 5470500071418	PURCHASE OF RESIDENTIAL FURNITURE	0		0	
23010122	03101	20530209	0 5470500071419	PURCHASE OF HEALTH/MEDICAL EQUIPMENT	15,000,000		0	
23010123	03101	20530209	0 5470500071420	PURCHASE OF FIRE FIGHTING EQUIPMENT	0		0	
23010125	03101	20530209	0 5470500071422	PURCHASE OF LIBRARY BOOKS & EQUIPMENT	25,000,000		12,500,000	Non COVID Response
23010126	03101	20530209	0 5470500071423	PURCHASE OF SPORTING/GAMING EQUIPMENT	1,000,000		500,000	Non COVID Response
23010127	03101	20530209	0 5470500071424	PURCHASE OF AGRICULTURAL EQUIPMENT	0		0	
23010128	03101	20530209	0 5470500071425	PURCHASE OF SECURITY EQUIPMENT	15,000,000		7,500,000	Non COVID Response
23010129	03101	20530209	0 5470500071426	PURCHASE OF INDUSTRIAL EQUIPMENT	2,000,000		1,000,000	Non COVID Response
2302				CONST./PROVISION OF FIXED ASSETS - GENERAL			0	
23020101	03101	20530209	0 5470500071432	CONST./PROVISION OF OFFICE BUILDINGS	150,000,000		0	
23020106	03101	20530209	0 5470500071437	CONST./PROVISION OF HOSP./HEALTH CENTRE	15,000,000		7,500,000	Non COVID Response
23020111	03101			CONSTRUCTION/PROVISION OF LIBRARIES	0		0	
23020118	03102	20530210	1 5470500071440	Construction / Provision of Infrastructure	1,000,000,000	0	500,000,000	
	03101	20530203	002159	TETFUND	1,000,000,000		500,000,000	Non COVID Response
23010107	03101	20530209	0 5470500071438	CONST./PROVISION OF PUBLIC SCHOOLS	0	0	0	
23020105	03101	20530209	0 5470500071436	CONSTRUCTION/PROVISION OF WATER FACILITY	3,000,000		1,500,000	Non COVID Response
				CAPITAL EXPENDITURE TOTAL	1,344,030,000	0	561,500,000	

MDA:	MINIST	RY OF HEA	LTH		FUNCTIONAL CODE: 70931 ADMIN CODE 052100100100				
Economic Code	Fund Code		Programme Code	Details of Expenditure	Approved Estimates 2020	Actual Expenditure Jan - May 2020	Approved Revised Estimates 2020	COVID-Responsive or Not	
2					N	×	*		
23				CAPITAL EXPENDITURE					
2301				FIXED ASSETS PURCHASED					
230101				PURCHASE OF FIXED ASSETS - GENERAL					
23010105				Purchase of Motor Vehicles	105,315,000	0	105,000,000		
	03101	20530203	002029	Purchase of Ambulances for General Hospital	200,000,000		105,000,000	Non COVID Response	
23010112				Purchase of Office Furniture and Fittings	5,628,300	0	2,814,150		
	03101	20530203	002030	SMOH Headquarters	5,628,300		2,814,150	Non COVID Response	
23010113	03101	20530203	002031	Purchase of Computers	0		0		
23010119				Purchase of Power Generating Sets	11,245,500	0	10,000,000		
	03101	20530203	002035	Purchase of Generators for General Hospitals & Others	20,000,000		10,000,000	Non COVID Response	
23010122				Purchase of Health/Medical Equipment	550,000,000	6,600,433	457,575,433		
	03101	20530203	002036	Purchase of Medical Equipment for General Hospitals Across the State	550,000,000	6,600,433	157,575,433	Non COVID Response	
	03101	20530203	002036	Procurement of PPEs	0		300,000,000	COVID Response	
23010123	03101	20530203	002037	Purchase of Fire Fighting Equipment					
230201				CONST / PROVISION OF FIXED ASSETS - GENERAL					
23020101				Construction / Provision of Office Buildings	12,000,000	0	6,000,000		
	03101	20530203	002038	SMoH Headquarters	12,000,000		6,000,000	Non COVID Response	
	03101	20530205	002039	Office Annex at Gombe Road	0		0		
23020102				Construction/Provision of Residential Buildings	400,000,000	6,850,000	206,850,000		
	03101	20530203	002040	Construction of Staff Quarters at Gen Hospitals across the State	400,000,000	6,850,000	206 850 000	Non COVID Response	
23020103	03101	20330203	002010	Construction / Provision of Electricity	50,000,000	0	10,000,000		
	03101	20530203	002041	Provision of Solar Power Street Lights in Govt. Hospitals	50,000,000		•	Non COVID Response	
23020106		20330203	002011	Construction/Provision of Hospitals/Health Centres	0	0	1,050,000,000		
	03101	20530203	002042	Establishment of Vacination Centre	0	<u> </u>		COVID Response	
	3101	20530203	002043	Establishment of Laboratory/Sample Collection Centers	0			COVID Response	
	3101	20530203		Establishment of Isolation Centres in Azare, ATBUTH Bauchi, IDH Bayara, Specialist Hospital Bauchi and General Hospital Toro	3			COVID Response	
	3101	20530203	002045	Establishment of Emergency ICU at ATBUTH				COVID Response	
				Establishment of Bauchi State CONVID - 19 Reference					
	3101	20530203	002046	Laboratory/Laboratory Optimization			500,000,000	COVID Response	

 MDA:
 MINISTRY OF HEALTH

 FUNCTIONAL CODE: 70931

 ADMIN CODE
 052100100100

MDA:	MIIMI	KT UF HEA	<u> </u>			ADMIN CODE	052100100100	
Economic Code	Fund Code	Geo Code	Programme Code	Details of Expenditure	Approved Estimates 2020	Actual Expenditure Jan - May 2020	Approved Revised Estimates 2020	COVID-Responsive or Not
2					N	N	N	
23020118				Construction / Provision of Infrastructure	644,190,500	5,000,000	2,784,595,250	
	03101	20530203	002044	Expansion of Health Centres in the State	0		2,500,000,000	COVID Response
	03101	20530203	002045	Saving One Million Lives Programme for Results (SOML-PforR)	100,000,000		50,000,000	Non COVID Response
	03101	20530203	002046	Health Projects (Redevelopment of General Hospitals acroos the State)	350,000,000	5,000,000	140,000,000	Non COVID Response
	03101	20530203	002047	State Health Accounts and Health Finance Programme	5,000,000		0	
	08119	20530203	002048	Child Spacing Programme (tci)	30,000,000		15,000,000	Non COVID Response
		20530203	002049	Child Spacing Programme (CF)	7,000,000		3,500,000	Non COVID Response
	08119	20530200	002050	Human Resource for Health Project Activities	0		0	
	08119	20530200	002051	WHO/ Global Affairs Canada Human Resource for HRH Project	30,000,000		15,000,000	Non COVID Response
		20530200	002052	Human Resource for Health Project Activities (CF)	7,000,000		3,500,000	Non COVID Response
	08119	20530203	002053	Bauchi State Health Trust Fund 3% for Supervisory activities	23,182,500		11,591,250	Non COVID Response
	08119	20530203	002054	UN Systems	92,008,000		46,004,000	Non COVID Response
23030105				Rehabilitation/Repairs-Hospital/ Health centres	800,000,000	15,389,324	405,389,324	
	03101	20511900	002055	Rehabilitation/Repairs of Hospitals/ Health Centres across the State	800,000,000	15,389,324	205,389,324	Non COVID Response
				Renovation and Repairs of Isolation Centere Across the State.			200,000,000	COVID Response
23030121				Rehabilitation / Repairs of Office Buildings	10,000,000	0	5,000,000	
	03101	20530203	002167	Renovation of Conference Hall and Structures	0		0	
	03101	20530203	002168	Renovation of Accounts Building (MOH Headquarters)	10,000,000		5,000,000	Non COVID Response
	03101	20530203	002169	Renovation of PR&S Office Block	0		0	
	03101	20530203	002170	Access Road, Car Park and Landscaping (MOH Headquarters)	0		0	
2305				OTHER CAPITAL PROJECTS				
230501				ACQUISITION OF NON TANGIBLE ASSETS				
23050103	03101	20530203	002171	Monitoring and Evaluation (Surveillance Activities)	5,000,000		150,000,000	COVID Response
23050101	03101	20530203	002172	Research and Development	3,500,000		1,750,000	Non COVID Response
23050104	03101	20530203	002173	Anniversaries/Celebrations	3,000,000		1,500,000	Non COVID Response
				CAPITAL EXPENDITURE TOTAL	2,599,879,300	33,839,757	5,196,474,157	

MDA:	DDTMAI	DV HEALTH	CARE DEVELOPME	NT AGENCY		ADMIN CODE	052100300100	
Economic Code	Fund Code		Programme Code		Approved Estimates 2020	Actual Expenditure Jan - May 2020	Approved Revised Estimates 2020	COVID-Responsive or Not
2					N	N	N	
23				CAPITAL EXPENDITURE				
2301				FIXED ASSETS PURCHASED				
230101				PURCHASE OF FIXED ASSETS - GENERAL				
23010104				Purchase Motor Cycles/Bicycles	5,000,000	0	2,500,000	
	03101	20531803	002277	Purchase of 14 units Motor Cycles for LCCO of 20 LGAs	5,000,000		2,500,000	Non COVID Response
23010105				Purchase of Motor Vehicles	0	0	0	
	03101	20531803	002277	Purchase of 8 hilux van at SPHCDA	0		0	
23010112				Purchase of Office Furniture and Fittings	15,000,000	0	7,500,000	
	03101	20531803	002278	Purchase of office Furniture and fittings at SPHCDA HQ	15,000,000		7,500,000	Non COVID Response
23010122				Purchase of Health / Medical Equipment	450,000,000	0	1,000,000,000	
	03101	20521606	002282	Purchase of Health and Medical Equipments for PHCs Across the State	450,000,000		600,000,000	COVID Response
			002283	Personal Protective Equipment (PPE)	0		300,000,000	COVID Response
			002284	Testing Kits (Viral Transport Media)	0		100,000,000	COVID Response
2302				CONSTRUCTION / PROVISION			,	·
230201				CONST/ PROVISION OF FIXED ASSETS - GENERAL				
23020101				Construction / provision of office buildings	450,000,000	0	100,000,000	
	03101	20521215	002297	Construction of new fencing in Deignated Primary Health Institution Across the State.	450,000,000		100,000,000	Non COVID Respons
23020106				Construction / Provision of Hospitals / Health Centres	315,628,621	13,546,555	105,360,866	
	03101	20530216	002302	Construction of new health centre Across the State.	315,628,621	13,546,555	105,360,866	Non COVID Response
23020118				Construction / Provision of Infrastructure	4,848,739,897	1,020,648,516	4,237,800,337	
	03101	20530216	002302	Health Emergency and Response	0		400,000,000	COVID Response
	03101	20530216	002302	MNCH Week	0		60,000,000	COVID Response
	03101	20530216	002302	Child Spacing Programme	0		35,000,000	COVID Response
	03101	20530216	002302	RMNCH + N	0		400,000,000	COVID Response
		_		CAPITAL RECEIPTS				
	09221	20530200	002303	Local Government Council Contribution BSPHCDA	300,000,000		150,000,000	Non COVID Response
	09221	20530200	002304	Basic Health Care Provision Funds (BETHFUND) Contribution to Primary Health Care Dev. Agency	350000000	25,000,000	135,970,450	Non COVID Response
	09221	20530200	002305	Accelerating Nutrition Result in Nigeria (ANRIN)	200,000,000		100,000,000	Non COVID Response
	09221	20530200	002306	Nigeria State Health Investment Project (NSHIP)	2,000,000,000	934,759,316	1,566,698,234	Non COVID Response

MDA:	PRIMARY HEALTH CARE DEVELOPMENT AGENCY ADMIN CODE 052100300100								
Economic Code	Fund Code		Programme Code		Approved Estimates 2020	Actual Expenditure Jan - May 2020	Approved Revised Estimates 2020	COVID-Responsive or Not	
2					N	Ħ	N		
				AIDS AND GRANTS					
	09221	20530200	002307	BMGF/Dangote Foundation - Support to Routine Immunization UNICEF - Support to (Nutrition, CMAM, MNCH, Immunization, IMCI, FP	77,000,000		38,500,000	Non COVID Response	
	09221	20530200	002308	and Soc. Mobilization)	40,254,990		300,000,000	COVID Response	
	09221	20530200	002309	WHO/APOC - Support to Neglected Tropical Diseases(NTD)	7,000,000		3,500,000	Non COVID Response	
	09221	20530200	002310	European Union - UNICEF	1,000,000,000	20,000,000	400,000,000	Non COVID Response	
	09221	20530200	002311	Break through Action Nigeria (BAN)	111,982,900	40,889,200	96,880,650	Non COVID Response	
	09221	20530200	002312	The Challenge Initiative (TCI)	155,200,700		77,600,350	Non COVID Response	
	09221	20530200	002313	Intergrated Health Program (IHP USAID)	500,000,000		200,000,000	Non COVID Response	
	09221	20530200	002314	Innavitive for Maternal and Child Health in Africa (IMCHA)	107,301,307		53,650,654	Non COVID Response	
	09222	20530201	002315	IMPACT Project			200,000,000	Non COVID Response	
	09221	20530200	002314	Video Edutaining to the Door Step Impact on Maternal Out.	0		20,000,000	Non COVID Response	
2303				REHABILITATION / REPAIRS					
230301				REHABILITATION / REPAIRS OF FIXED ASSETS - GEN.					
23030105				Rehabilitation / Repairs - Hospital / Health centres	810,098,591	0	150,000,000		
	03101	20530200	002315	Rehabilitation and Repairs of Health Centres Across the States	200,000,000		50,000,000	Non COVID Response	
	03101	20530200	002316	Rehabilitation and Repairs of Health Clinic Across the States	250,000,000		50,000,000	Non COVID Response	
	03101	20530200	002317	Rehabilitation and Repairs of Dispensary Across the States.	360,098,591		50,000,000	Non COVID Response	
23030121				Rehabilitation / Repairs of Office Buildings	80,000,000	0	40,000,000		
	03101	20530203	002318	Rehabilitation of SPHCDA office complex and	50,000,000		25,000,000	Non COVID Response	
	03101	20521212	002319	Rehabilitation of zonal office Azare	10,000,000		5,000,000	Non COVID Response	
	03101	20511515	002320	Rehabilitation of zonal office Ningi	10,000,000		5,000,000	Non COVID Response	
	03101	20530214	002321	Rehabilitation of zonal office Bauchi	10,000,000		5,000,000	Non COVID Response	
2305				OTHER CAPITAL PROJECTS					
230501				ACQUISITION OF NON TANGIBLE ASSETS					
23050101				Research and Development	305,000,000	0	10=,000,000		
		20530203	002322	Routine Immunization Program	300,000,000			COVID Response	
22050102		20530203	002323	Research Activities	5,000,000			Non COVID Response	
23050103	03101	20530203	002324	Monitoring and Evaluation	15,000,000	4 004 400		Non COVID Response	
				CAPITAL EXPENDITURE TOTAL	7,294,467,109	1,034,195,072	6,060,661,203		

MDA:	HOSPIT	ALS MANA	GEMENT BOARD			ADMIN CODE	052110200100	,
Economic Code	Fund Code	Geo Code	Programme Code	Details of Expenditure	Approved Estimates 2020	Actual Expenditure Jan - May 2020	Approved Revised Estimates 2020	COVID-Responsive or Not
2					N	N	*	
2301				FIXED ASSETS PURCHASED				
230101				PURCHASE OF FIXED ASSETS - GENERAL				
23010122				Purchase of Health/ Medical Equipments	50,000,000	0	25,000,000	
	03101	20530200	002324	Purchase of Free MCH Commodities	50,000,000		25.000.000	Non COVID Response
2303				REHABILITATION/REPAIRS			==/==/==	
230301				REHABILITATION/REPAIRS OF FIXED ASSETS GENERAL				
23030101				Rehabilitation / Repairs of Residential Building	270,000,000	0	135,000,000	
	03101	20521108	002325	Renovation of 1no. 3Bedroom Flat and 1no. Lowcost Block @ General Hospital Jama'are	270,000,000		,	Non COVID Response
	03101	20521011	002326	Renovation of 1no. Lowcost Block @ General Hospital Shira	0		0	
		20510402	002327	Renovation of 1no. 3Bedroom Flat and 1 No. Lowcost Block @ General Hospital Dambam	0		0	
	03101	20530102	002328	Renovation of 1no. 3 Bedroom and 1no. Lowcost Block @ General Hospital Alkaleri	0		0	
	03101	20531309	002329	Renovation of 1no. 2Bedroom Flat and 1 No. Lowcost Block @ General Hospital Kirfi	0		0	
	03101	20511504	002330	Renovation of 4no. Lowcost Block and 4No. 3 Bedroom flat @ General Hospital Burra	0		0	
	03101	20511908	002331	Renovation of 4no. Lowcost Block and 4No. 3 Bedroom flat @ General Hospital Warji	0		0	
23030105				Rehabilitation / Repairs - Hospital/Health Centres	280,000,000	0	140,000,000	
	03101	20530201	002332	Renovation of Male and Female Leprosy Wards at I.D.H. Bayara	180,000,000		90,000.000	Non COVID Response
	03101	20531800	002333	Renovation of Hospitals, Health Centres and other Health Infrastructures within the State.	0		0	
	03101	20530200	002334	Renovation of Male Medical Ward, Maternity, theatreand Repairs of X-ray Machine at General Hosp., Alkaleri	100,000,000		50,000,000	Non COVID Response
230501				ACQUISITION OF NON TANGIBLE ASSETS				
23050103	03101	20530203	002335	Monitoring and Evaluation	10,000,000	1,150,000	11,150,000	
				CAPITAL EXPENDITURE TOTAL	610,000,000	1,150,000	311,150,000	

MDA:	COLLEG	E OF NURS	ING AND MIDWIFE	RY		ADMIN CODE 052110400100			
Economic Code	Fund Code	Geo Code	Programme Code	Details of Expenditure	Approved Estimates 2020	Actual Expenditure Jan - May 2020	Approved Revised Estimates 2020	COVID-Responsive or Not	
2					N	N	N		
2301				FIXED ASSETS PURCHASED					
230101				PURCHASE OF FIXED ASSETS - GENERAL					
230101				PURCHASE OF FIXED ASSET GENERAL					
23010112	3101	20530203	002336	Purchase of office furniture and fitting	18,000,000	2,696,500	11,696,500	Non COVID Response	
23010113	3101	20530203	002337	Purchase of Computers	0		0		
23010121	3101	20530203	002338	Purchase of Residential Furniture's	0		0		
23010124	3101	20530203	002339	Purchase of Teaching/Learning Aid Equipment	20,000,000		5,000,000	Non COVID Response	
230201				CONST/ PROVISION OF FIXED ASSETS - GENERAL					
23020101	03101	20530203	002340	Construction / Provision of Office Buildings	50,000,000		0		
23020103	03101	20530203	002341	Construction/provision of electricity	0		1,000,000	Non COVID Response	
23020107	03101	20530203	002342	Construction / Provision of School Clinic	290,000,000		0		
23020111	03101	20530203	002343	Construction / Provision of Libraries	2,000,000		1,000,000	Non COVID Response	
23020114	03101	20530203	002344	Construction / provision of roads	0		40,000,000	Non COVID Response	
23020125	03101	20530203	002345	Construction of Power Generator Plant house	2,000,000		1,000,000	Non COVID Response	
23020118				construction / provision of infrastructure	63,988,251	0	31,994,126		
	03101	20511514	002346	BETHFUND	63,988,251		31,994,126	Non COVID Response	
23020127	03101	20530203	002347	Construction of ICT Infrastructures	0		0		
2303				REHABILITATION / REPAIRS					
230301				REHABILITATION / REPAIRS OF FIXED ASSETS - GENERAL					
23030106	03101	20530203	002348	Rehabilitation / Repairs - Public Schools	50,000,000	31,277,019	101,277,019	Non COVID Response	
23030121	03101	20530203	002349	Rehabilitation / Repairs of Office Buildings	30,000,000	200,000	15,000,000	Non COVID Response	
				CAPITAL EXPENDITURE TOTAL	589,976,502	34,173,519	239,961,770		

FUNCTIONAL CODE: 70734 ADMIN CODE 0521106001

MDA:	COLLEG	E OF HEAL	TH TECHNOLOGY N	INGI		ADMIN CODE	052110600100	
Economic Code	Fund Code	Geo Code	Programme Code	Details of Expenditure	Approved Estimates 2020	Actual Expenditure Jan - May 2020	Approved Revised Estimates 2020	COVID-Responsive or Not
2					N	N	N	
23				CAPITAL EXPENDITURE				
2301				FIXED ASSETS PURCHASED				
230101				PURCHASE OF FIXED ASSETS - GENERAL				
23010112	03101	20511514	002350	purchase of office furniture and fittings	19,000,000		9,500,000	Non COVID Response
23010113	03101	20511514	002351	purchase of computers	0		0	
23010114	03101	20511514	002352	purchase of computer printers	0		0	
23010121	03101	20511514	002353	purchase of residential furniture	0		0	
23010122	03101	20511514	002354	purchase of health / medical equipment	50,000,000		25,000,000	Non COVID Response
23010124	03101	20511514	002355	purchase of teaching / learning aid equipment	7,000,000		3,500,000	Non COVID Response
23010125	03101	20511514	002356	purchase of library books & equipment	3,000,000		1,500,000	Non COVID Response
23010126	03101	20511514	002357	purchase of sporting / gaming equipment	3,000,000		1,500,000	Non COVID Response
23010128	03101	20511514	002358	purchase of security equipment	0		0	
2302				CONSTRUCTION / PROVISION				
230201				CONST / PROVISION OF FIXED ASSETS - GENERAL				
23020101	03101	20511514	002359	Construction / Provision of Office Buildings	0		0	
23020102				Construction / Provision of Residential Buildings	280,233,691	0	50,000,000	
	03101	20511514	002360	Construction of Male and Female Hostels	200,000,000		50,000,000	Non COVID Response
	03101	20511514	002361	Construction of Residential Staff Buildings	80,233,691		0	
23020106	03101	20511514	002362	construction / provision of hospitals / health centres	10,000,000		0	
23020107	03101	20511514	002363	Construction / Provision of Public Schools	80,000,000		0	
23020111	03101	20511514	002364	Construction / Provision of Libraries	30,000,000		15,000,000	Non COVID Response
23020118				construction / provision of infrastructure	500,000,000	0	250,000,000	
	03101	20511514	002365	TETFUND	500,000,000			Non COVID Response
23020127	03101	20530203	002366	Construction of ICT Infrastructures	15,000,000			Non COVID Response
230301	22121			REHABILITATION / REPAIRS OF FIXED ASSETS - GENERAL				
23030106	03101	20511514	002367	rehabilitation / repairs - public schools	50,000,000		20,000,000	Non COVID Response
230501				Acquisition of non tangible assets				
23050103	03101	20511514	002368	monitoring and evaluation	0		0	
				CAPITAL EXPENDITURE TOTAL	1,047,233,691	0	383,500,000	

MDA: DRUGS AND MEDICAL CONSUMABLES MANAGEMENT AGENCY

FUNCTIONAL CODE: 70711

ADMIN CODE 052111300100

Economic Code	Fund Code		Programme Code	Details of Expenditure	Approved Estimates 2020	Actual Expenditure Jan - May 2020	Approved Revised Estimates 2020	COVID-Responsive or Not
2					N	N	N	
23				CAPITAL EXPENDITURE				
2301				FIXED ASSETS PURCHASED				
230101				PURCHASE OF FIXED ASSETS - GENERAL				
23010112		20530200	002369	Purchase of Off. Funiture & Fittings	20,000,000	700,000	20,700,000	Non COVID Response
23010113	03101	20530200	002370	Purchase of Computers	2,000,000	1,910,000	2,910,000	Non COVID Response
23010114	03101	20530200	002371	Purchase of Computer Printers	555,000	510,000	1,010,000	Non COVID Response
23010115	03101	20530200	002372	Purchase of Photocopying Machine	0		500,000	Non COVID Response
23010118	03101	20530200	002373	Purchase of Scanners	0		0	
23010117	03101	20530200	002374	Shredding Machine	0		0	
23010119	03101	20530200	002375	Purchase of Power Generating Set 3 (33KVA)	15,000,000		10,000,000	Non COVID Response
23010120	03101	20530200	002376	Purchase of Fire Fighting Equipments	500,000		250,000	Non COVID Response
23010129	03101	20530200	002377	Purchase of Referegirators	10,000,000	890,000	5,890,000	Non COVID Response
23010129				Purchase of Industrial Equipment	0	0	0	
	03101	20530200	002378	Purchase of machine for DMMA Oxygen Plant	0		C	
230201				Construction/Provission of Fixed Asset - Gen				
23020101				Construction/ Provision of Off. Building	80,000,000	0	0	
	03101	20530200	002379	DMMA Office Building	30,000,000		C	
	03101	20530200	002380	Construction of Drug Store Complex for DMMA	40,000,000		C	
	03101	20530200	002381	Contr. Of Drug Comp. & Oxy. Unit For Dmma	10,000,000		C	
23020118				Construction/Provission of Infrastructures	398,637,500	0	379,318,750	
	09101	20530200	002382	Global Health Supply Chain - Procurement Supply Management (GHSC-PSM) USAID Project	360,000,000	0	360,000,000	Non COVID Response
	09101	20530200	002383	5% BHETFUND to DMMA	38,637,500		19,318,750	Non COVID Response
	03101	20530200	002381	Health Emergency Preparedness	0		10,000,000	COVID Response
				Rehabilitation/Repairs				
				Rehabilitation/Repairs of Fixed Assets- Gen				
23030102		20530200	002384	Rehabilitation/Repairs of Electricity	0		0	
23030104	03101	20530200	002385	Rehabilitation/Repairs of Water Facilities	0		0	
23030121				Rehabilitation/Repairof Off. Building	7,000,000	0		
	03101	20530200	002386	Rehabilitation&Repairs of Off. Building	2,000,000			Non COVID Response
	03101	20530200	002387	Rehabilitation&Repairs of Drugs Store in Bauchi	5,000,000		2,500,000	Non COVID Response
230501	0040:	2052222	000000	Acquisition of Non tangible Asset			_	
23050101	03101	20530200	002388	Research and Development	0		0	1
23050102		20530200	002389	Computer Software Acquisition	0		5 000 000	
23050103	03101	20530200	002390	Monitoring and Evaluation	0	4.010.000		Non COVID Response
				CAPITAL EXPENDITURE TOTAL	533,692,500	4,010,000	429,078,750	L

MDA:	SPECIA	LIST HOSP	ITAL BAUCHI			ADMIN CODE	052111500100	
Economic Code	Fund Code	Geo Code	Programme Code	Details of Expenditure	Approved Estimates 2020	Actual Expenditure Jan - May 2020	Approved Revised Estimates 2020	COVID-Responsive
2					N	N	N	
23				CAPITAL EXPENDITURE				
2302				CONSTRUCTION / PROVISION				
230201				CONSTRUCTION / PROVISION OF FIXED ASSETS - GENERAL				
23010122				Puchase ofMedical Equipments	70,000,000	0	30,000,000	
	03101	20530200	002391	Purchase of Medical Equipment	70,000,000		30,000,000	Non COVID Response
23020101				Construction / Provision of Office Buildings	224,000,000	0	12,000,000	
	03101	20530200	002392	Building of Accident and Emergency Centre	200,000,000		0	
	03101	20530200	002393	Building of Store House	16,000,000		8,000,000	Non COVID Response
	03101	20530200	002394	Building of Immunization Shades	8,000,000		4,000,000	Non COVID Response
23020118				Construction / Provision of Infrastructure	38,637,500	0	19,318,750	
	09221	20530203	002395	45% BHETFUND to Bauchi State Specialist Hospital	38,637,500		19,318,750	Non COVID Response
23030101				Rehabilitation / Repairs of Residential Building	0	0	100,000,000	
	03101	20521108	002325	Renovation of Housemanship Quarters	0		70,000,000	Non COVID Response
	03101	20521011	002326	Renovation Staff Quarters	0		, ,	Non COVID Response
23030105				Rehabilitation / Repairs - Hospital / Health centres	20,000,000	0	•	
	03101	20530203	002396	Rehabilitation and Repairs of Building	20,000,000		10,000,000	Non COVID Response
	03101	20530203	002396	Renovation of Hospital Wards	0		20,000,000	Non COVID Response
				CAPITAL EXPENDITURE TOTAL	352,637,500	0	191,318,750	

MDA:	BACATI	1A				ADMIN CODE	052111600100	
Economic Code	Fund Code	Geo Code	Programme Code	Details of Expenditure	Approved Estimates 2020	Actual Expenditure Jan - May 2020	Approved Revised Estimates 2020	COVID-Responsive or Not
2					N	N	N	
23				CAPITAL EXPENDITURE				
2301				FIXED ASSETS PURCHASED				
230101				PURCHASE OF FIXED ASSETS - GENERAL				
23010105				Purchase of Motor Vehicles	0	0	0	
	03101	20530201	20040000230505	Purchase of Motor Vehicles			0	
23010104				Purchaseof Motor Cycles/Bicycles	7,500,000	0	0	
	03101	20530201	20040000230504	Purchase of 25 (Unit) of Motor Cycles (20 for TBL Supervisors & 5 for BACATMA office)	7,500,000		0	
23010112				Purchase of Office Furniture and Fittings	10,000,000	0	11,250,000	
	03101	20530203	20040000230509	PURCHASE OF OFFICE FURNITURE AND FITTINGS AT BACATMA (Daniya Ward)	10,000,000		11,250,000	Non COVID Response
	03101	20530203	20040000230509	PURCHASE OF OFFICE FURNITURE AND FITTINGS AT TRAINING SCHOOL BAYARA (Birshi ward)	0		0	
23010113				Purchase of Computers	0	0	0	
	03101	20530203	20040000230510	PURCHASE OF COMPUTERS 10 (Unit) OF LAPTOPS AND 10 (Unit) OF DESKTOPS AT BACATMA (Dan-iya Ward)	0		0	
23010122				Purchase of Health/Medical Equipment	250,000,000	0	70,000,000	
	03101	20530203	20040000230519	Purchase of Health and Medical Equipment for BACATMA Programmes and Projects.	200,000,000		70,000,000	Non COVID Response
	03101	20530204	20040000230519	Conduct Seasonal Malaria Chemo preventions in 6 high Malaria endemic LGAs	50,000,000		25,000,000	Non COVID Response
23010129				PURCHASE OF INDUSTRIAL EQUIPMENT	5,000,000	0	0	
	03101	20530203	20040000230519	Purchase of Skill Acquisition Equipment for BACATMA Programmes and Projects.	5,000,000		0	

MDA:	BACATI	MA				ADMIN CODE	052111600100	
Economic Code	Fund Code	Geo Code	Programme Code	Details of Expenditure	Approved Estimates 2020	Actual Expenditure Jan - May 2020	Approved Revised Estimates 2020	COVID-Responsive or Not
2					N	×	N	
2302				CONSTRUCTION / PROVISION				
230201				CONSTRUCTION / PROVISION OF FIXED ASSETS - GENERAL				
23020118				Construction / Provision of Infrastructure	274,000,000	0	137,000,000	
	09221	20530203	20040000230544	1%Local Government Contribution to BACATMA	144,000,000		72,000,000	Non COVID Response
	09221	20530203	20040000230544	5% BHETFUND to Malaria Programme	0		0	
	09221	20530203	20040000230544	BR-N & IHP-Malaria	30,000,000		15,000,000	Non COVID Response
	09221	20530203	20040000230544	GHSC-Malaria	100,000,000		50,000,000	Non COVID Response
2303				REHABILITATION / REPAIRS				
230301				REHABILITATION / REPAIRS OF FIXED ASSETS - GEN.				
23030106				Rehabilitation / Repairs - Public Schools	50,000,000	0	25,000,000	
	03101	20530201	20040000230560	RENOVATION OF TBLC Complex at Bayara	50,000,000		25,000,000	Non COVID Response
2305				OTHER CAPITAL PROJECTS				
230501				ACQUISITION OF NON TANGIBLE ASSETS				
23050101				Research and Development	15,000,000	0	7,500,000	
	03101	20530203	200400002305	Operational Research on AIDS,TB,Hepatities & Malaria	15,000,000		7,500,000	Non COVID Response
23050103				Monitoring and Evaluation	65,000,000	0	32,108,912	
	09221	20530203	20040000230582	Programs Monitoring and Evaluation	65,000,000		32,108,912	Non COVID Response
				CAPITAL EXPENDITURE TOTAL	676,500,000	0	282,858,912	

MDA:	HEALTH	CONTRIBU	JTARY MANAGEME	NT AGENCY		ADMIN CODE	052100200100	
Economic Code	Fund Code	Geo Code	Programme Code	Details of Expenditure	Approved Estimates 2020	Actual Expenditure Jan - May 2020	Approved Revised Estimates 2020	COVID-Responsive or Not
2					N	N	N	
23				CAPITAL EXPENDITURE				
2301				FIXED ASSETS PURCHASED				
230101				PURCHASE OF FIXED ASSETS - GENERAL				
23010105				Purchase of Motor Vehicles	0	0	0	
	03101	20530203	002397	Purchase of Vehicles at Headquaters	0		0	
23010112				Purchase of Office Furniture and Fittings	10,000,000	0	5,000,000	
	03101	20530203	002398	Headquarters	10,000,000		5,000,000	Non COVID Response
23010113	03101	20530203	002399	Purchase of Computers	5,410,000		2,705,000	Non COVID Response
23010114	03101	20530203	002400	Purchase of Computer Printers	2,000,000		1,000,000	Non COVID Response
23010115	03101	20530203	002401	Purchase of Photocopying Machines	3,000,000		1,500,000	Non COVID Response
23010118	03101	20530203	002402	Purchase of Scanners	500,000		250,000	Non COVID Response
23010119	03101	20530203	002403	Purchase of Power Generating Set			0	
23010123	03101	20530203	002404	Purchase of Fire Fighting Equipment	1,750,000		875,000	Non COVID Response
230201				CONSTRUCTION / PROVISION OF FIXED ASSETS - GENERAL				
23020118				Construction / Provision of Infrastructure	2,301,011,236	0	933,750,500	
	09221	20530203	002405	70% Capitation	980,000,000			Non COVID Response
	09221	20530203	002406	14% Fees for Service	223,185,724		, ,	Non COVID Response
	09221	20530203	002407	3% Reserved	47,825,512		20,000,000	Non COVID Response
	09221	20530203	002408	BHCPF (50% NHIS GATEWAY)	1,050,000,000		503,850,000	Non COVID Response
230501				ACQUISITION OF NON TANGIBLE ASSETS				
23050101	03101	20530203	002409	Research and Development	14,024,287		1,000,000	Non COVID Response
23050102	03101	20530203	002410	Computer Sofware Acquisition	5,000,000		2,500,000	Non COVID Response
23050103	03101	20530203	002411	Monitoring and Evaluation	30,000,000		5,000,000	Non COVID Response
23050104	03101	20530203	002412	Anniversaries/ Celebrations	5,000,000		2,500,000	Non COVID Response
				CAPITAL EXPENDITURE TOTAL	2,377,695,523	0	956,080,500	

MDA:

FUNCTIONAL CODE: 70732 BAUCHI STATE HEALTH TRUST FUND ADMIN CODE

052111700100

Economic Code Code Code Programme Code Details of Expenditure Approved Estimates 2020	Actual	Approved	
Code Code Estimates 2020 J	Expenditure Jan - May 2020	Revised Estimates 2020	COVID-Responsive or Not
2 #	N	N	
23 CAPITAL EXPENDITURE			
2301 FIXED ASSETS PURCHASED			
230101 PURCHASE OF FIXED ASSETS - GENERAL			
23010105 Purchase of Motor Vehicles 100,000,000	0	55/555/555	
03101 20530203 002413 Purchase of Vehicles 100,000,000			Non COVID Response
23010112 Purchase of Office Furniture and Fittings 10,000,000	0	2/000/000	
03101 20530203 002414 Headquarters 10,000,000		5,000,000	Non COVID Response
23010113 03101 20530203 002415 Purchase of Computers 3,000,000		1,500,000	Non COVID Response
23010114 03101 20530203 002416 Purchase of Computer Printers 1,000,000		500,000	Non COVID Response
23010115 03101 20530203 002417 Purchase of Photocopying Machines 1,500,000		750,000	Non COVID Response
23010118 03101 20530203 002418 Purchase of Scanners 500,000			Non COVID Response
23010119 03101 20530203 002419 Purchase of Power Generating Set 5,000,000	0		
03101 20530203 002420 Purchase of Power Generating Set 5,000,000		2,500,000	Non COVID Response
23010123 03101 20530203 002421 Purchase of Fire Fighting Equipment 1,750,000			Non COVID Response
23020118 03101 20530203 002422 Retraining of Staff/ Upgrade of the State owned Training Institutions 150,000,000	0		Non COVID Response
23030105 Rehabilitation / Repairs- Hospital / Health Centres 200,000,000	0		
Rehabilitation and Repairs of Hospitals, Health Centres and		, ,	
03101 20530203 Infrastructures in the three Senatorial Districts of the State. 200,000,000		55,435,000	Non COVID Response
23010122 Purchase of Health/Medical Equipment 100,000,000	0	50,000,000	
03101 20530203 002424 Supply of Medical Equipment to GH Azare 30,000,000		15,000,000	Non COVID Response
03101 20530203 002425 Supply of Medical Equipment to GH Misau 35,000,000		17,500,000	Non COVID Response
03101 20530203 002426 Supply of Medical Equipment to GH Toro 35,000,000		17,500,000	Non COVID Response
23010122 Drugs and Consumables 150,000,000	0		
03101 20530203 002427 Free Maternal and Under Five (5) Services 100,000,000		50,000,000	Non COVID Response
03101 20530203 002428 Emergency Response 50,000,000			Non COVID Response
	0		
Renovation of One Storey Building Office Structure at Shadawanka		.,,	
03101 20530203 002429 (Former Male Hostel School of Nursing Bauchi) 50,000,000		25,000,000	Non COVID Response
2305 OTHER CAPITAL PROJECTS			
230501 ACQUISITION OF NON TANGIBLE ASSETS			
23050103 03101 20530203 002430 Monitoring and Evaluation 20,000,000	60,000	10,000,000	Non COVID Response
003431	185,000	2,655,000	Non COVID Response
23050101 03101 20530203 002431 Research and Development 5,000,000			
23050101 03101 20530203 002431 Research and Development 5,000,000 23050104 03101 20530203 002432 Anniversaries/Celebrations 10,000,000	1,468,000		Non COVID Response

MDA:	MINIST	RY OF YOU	TH AND SPORTS D	EVELOPMENT		ADMIN CODE	053900100100	
Economic Code	Fund Code	Geo Code	Programme Code	Details of Expenditure	Approved Estimates 2020	Actual Expenditure Jan - May 2020	Approved Revised Estimates 2020	COVID-Responsive or Not
2					N	N	N	
23				CAPITAL EXPENDITURE				
2301				FIXED ASSETS PURCHASED				
230101				PURCHASE OF FIXED ASSETS - GENERAL				
23010101				Purchase / Acquisition of Land	0	0	0	
	03101	20530200	002433	Purchase and Acquisition of Lands to Construct Sporting Facilities for Youths Across the State.	0		0	
23010112				Purchase of Office Furniture and Fittings	15,000,000	0	7,500,000	
	03101	20530215	002434	Purchase of Office Furniture and Fittings	15,000,000		7,500,000	Non COVID Response
23010129				Purchase of Industrial Equipments	0	0	250,000,000	
	03101	20530200	002435	Youth Empowerments (COVID 19 Response)	0		250,000,000	COVID Response
23010126	03101	20530214	002436	purchase of sporting / gaming equipment	50,000,000		25,000,000	Non COVID Response
2302				CONSTRUCTION / PROVISION				
230201				CONST./ PROVISION OF FIXED ASSETS - GENERAL				
23020101				Construction / Provision of Office Buildings	50,000,000	0	25,000,000	
	03101	20530214	002437	Constructions and Provision of Skill Acquistion Centres for Youths Across the State.	50,000,000		25,000,000	Non COVID Response
23020112				Construction / Provision of Sporting Facilities	80,000,000	0	0	
	03101	20521200	002438	Const. and Provision of Sporting Facilities in Location that are Densly Populated by Youth Across the State.	80,000,000		0	
23020118				Construction / Provision of Infrastructure	50,000,000	0	100,000,000	
	02101	20530200	002439	Construction and Provision of Car Park Lots at the Stadium and Multi Sports Hall Premises.	50,000,000		0	
	03101	20530200	002440	State Social Safety Net for the Elderly (Response to COVID 19)	30,000,000		100 000 000	COVID Response
230301	05101	20330200	002440	REHAB / REPAIRS OF FIXED ASSETS - GENERAL			100,000,000	COVID Response
23030111				Rehabilitation / Repairs - Sporting Facilities	150,000,000	28,250,000	28,750,000	
23030111	03101	20530200	002441	Rehabilitation of Games Village Bauchi	90,000,000		1	Non COVID Response
	03101	20530200	002441	Rehabilitation of Stadium	60,000,000	1 ' '	,	Non COVID Response
230501	05101	20330200	002772	ACQUISITION OF NON TANGIBLE ASSETS	00,000,000	12,300,000	15,000,000	14011 COVID Response
23050103	03101	20530215	002443	Monitoring and Evaluation	2,000,000		1 000 000	Non COVID Response
23030103	03101	20330213	002443	CAPITAL EXPENDITURE TOTAL	397,000,000			

FUNCTIONAL CODE:71090

MDA: BAUCHI STATE COMMISSION FOR YOUTH AND WOMEN REHAB AND DEVELOPMENT ADMIN CODE 053900200100 Actual **Approved Economic** Fund Approved **Geo Code** | **Programme Code Expenditure** Revised **Details of Expenditure COVID-Responsive** Estimates 2020 Code Code Jan - May 2020 Estimates 2020 or Not 2 N N 23 CAPITAL EXPENDITURE 2301 FIXED ASSETS PURCHASED 230101 PURCHASE OF FIXED ASSETS - GENERAL **23010113** 03101 20530200 002444 0 0 0 purchase of computers 23010114 03101 20530200 002445 0 0 0 purchase of computer printers 0 23010117 03101 20530200 002446 purchase of shredding machines 0 0 **23010118** 03101 20530200 002447 **Purchase of Scanners** 0 0 0 23010129 120,000,000 0 60,000,000 Purchase of Industrial Equipment 20531820 Purchase of one large containerized machine to Lame. 03101 002448 30,000,000 15,000,000 Non COVID Response Purchase of one large containerized machine to vocational training 03101 20530212 002449 centre Bauchi. 30,000,000 15,000,000 Non COVID Response 03101 20520703 002450 Purchase of one small containerized machine to Gamawa. 30,000,000 15,000,000 Non COVID Response 03101 20511410 Purchase of one containerized machine to Misau. 30,000,000 002451 15,000,000 Non COVID Response 230201 CONST. / PROVISION OF FIXED ASSETS - GENERAL 23020118 **Construction / Provision of Infrastructure** 2,695,000,000 829,515,231 1,391,819,837 Local Government Contribution (Special Empowerment Intervention 03101 20530200 002452 Programme) 300,000,000 150,000,000 Non COVID Response Construction of Skills Aacquisition centre, (One at each Senetorial 03101 20530200 002453 75,000,000 37,500,000 Non COVID Response Zone) 09221 20530200 002454 Youth Empowerment to Social Safety Operation (YESSO) (W/B) 844,319,837 Non COVID Response 2,000,000,000 829,515,231 03101 20530200 002455 Youth Empowerment to Social Safety Operation (YESSO) (CF) 300,000,000 50,000,000 Non COVID Response 002456 CARES Project 300,000,000 COVID Response 03101 20530200 002457 Starter Pack 20,000,000 10,000,000 Non COVID Response 2305 OTHER CAPITAL PROJECTS ACQUISITION OF NON TANGIBLE ASSETS 230501 **23050103** 03101 20530200 002457 **Monitoring and Evaluation CAPITAL EXPENDITURE TOTAL** 2,815,000,000 829,515,231 1,451,819,837

MDA:	SPORTS	COUNCIL				ADMIN CODE	053900300100	
Economic Code	Fund Code	Geo Code	Programme Code	Details of Expenditure	Approved Estimates 2020	Actual Expenditure Jan - May 2020	Approved Revised Estimates 2020	COVID-Responsive or Not
2					N	N	N	
23				CAPITAL EXPENDITURE				
2301				FIXED ASSETS PURCHASED				
230101				PURCHASE OF FIXED ASSETS - GENERAL				
23010113	03101	20530203	002458	purchase of computers	0		0	
23010114	03101	20530203	002459	purchase of computer printers	0		0	
23010115	03101	20530203	002460	purchase of photocopying machines	0		0	
23010118	03101	20530203	002461	Purchase of Scanner	0		0	
23010119	03101	20530203	002462	purchase of power generating set	1,000,000		500,000	Non COVID Response
23010126	03101	20530203	002463	purchase of sporting / gaming equipment	8,000,000		4,000,000	Non COVID Response
				CAPITAL EXPENDITURE TOTAL	9,000,000	0	4,500,000	

MDA:	WIKKI	TOURISTS I	FOOTBALL CLUB, B	AUCHI		ADMIN COD:	053900400100	
Economic Code	Fund Code	Geo Code	Programme Code	Details of Expenditure	Approved Estimates 2020	Actual Expenditure Jan - May 2020	Approved Revised Estimates 2020	COVID-Responsive or Not
2					*	*	N	
23				CAPITAL EXPENDITURE				
2301				FIXED ASSETS PURCHASED				
230101				PURCHASE OF FIXED ASSETS - GENERAL				
23010105	03101	20530203	002464	PURCHASE OF MOTOR VEHICLES	0		0	
23010112	03101	20530203	002465	PURCHASE OF OFFICE FURNITURE AND FITTINGS at HQT	5,000,000		2,500,000	Non COVID Response
23010126	03101	20530203	002466	purchase of sporting / gaming equipment	15,000,000		7,500,000	Non COVID Response
2302			002467	CONSTRUCTION / PROVISION				
230201				CONSTRUCTION / PROVISION OF FIXED ASSETS - GEN.				
23020101	03101	20530203	002468	CONSTRUCTION / PROVISION OF OFFICE BUILDINGS	0		0	
23020102	03101	20530203	002469	CONSTRUCTION / PROVISION OF RESIDENTIAL BUILDINGS (Club House)	0		0	
23020118	03101	20530203	002470	CONSTRUCTION / PROVISION OF INFRASTRUCTURE (Trainning Pitch)	0		0	
				TOTAL CAPITAL EXPENDITURE	20,000,000	0	10,000,000	

MDA:		DEPUTY GOVERNOR'S OFFICE		ADMIN CODE	011100200100	
Economic Code	Fund Code	Details of Expenditure	Approved Estimates 2020	Actual Expenditure Jan - May 2020	Approved Revised Estimates 2020	COVID- Responsive
2			N	N	N	-
22020601	02101	Security Serv. (Enforcement of COVID 19 Lockdown/Cordination) & Others	1,000,000	0	430,000,000	COVID Response
MDA:		SEMA				
22020311	02101	Food Stuff/Catering Materials Supplies	156,000,000	130,417,750	235,000,000	COVID Response
22021007	02101	Welfare Packages (Financial Assistance)	35,000,000	34,559,078	189,115,000	COVID Response
MDA:		MINISTRY OF LOCAL GOVERNMENT AFFAIRS				
22021004	02101	Welfare Packages	20,000,000		250,000,000	COVID Response
MDA:	MIN. C	OF AGRICULTURE AND RURAL DEVELOPMENT				
22020311		Food stuff/catering material supplies (Buffer Stock Scheme)	0		350,000,000	COVID Response
MDA:		BASEPA				
22020605	02101	Cleaning & Fumigation Services	10,000,000	2,748,900	27,748,900	COVID Response
MDA:		MINISTRY OF EDUCATION				
22021007	02101	Welfare Packages (COVID 19 Response)	20,000,000	8,393,750	250,000,000	COVID Response
		PAGE TOTAL	242,000,000	176,119,478	1,731,863,900	

MDA:		MINISTRY OF HEALTH		ADMIN CODE	052100100100	
Economic	Fund		Approved	Actual	Approved	
Code	Code	Details of Expenditure	Estimates 2020	Expenditure Jan	Revised	COVID-
				- May 2020	Estimates 2020	Responsive
2			Ħ	Ħ	Ħ	
21010101		B/SALARY	611,942,340	, ,		COVID Response
		HZ/ALL	40,734,414	8,373,327		COVID Response
		MEA/SUB	5,591,799	•		COVID Response
		REN/SUB	67,437,833	18,953,882	69,532,257	COVID Response
	02101	TRAN/ALL	11,186,403	2,150,801	10,540,604	COVID Response
	02101	UTI/ALL	3,142,296	623,011	2,979,733	COVID Response
	02101	IDUS/ALL	9,596,715	1,857,310	9,054,846	COVID Response
	02101	JOUR/RES	15,506,799	3,263,750	14,893,849	COVID Response
	02101	EXAM/ALL	27,039,464	7,237,147	27,516,745	COVID Response
	02101	CALL/DUT	30,921,900	8,526,524	31,717,949	COVID Response
	02101	SHIT/DUTY	16,119,638	2,942,955	15,032,683	COVID Response
	02101	EX/WORK	3,597,200	18,000	2,715,900	COVID Response
	02101	TP/SIWES	7,358,640	150,382	5,669,362	COVID Response
	02101	TEA/ALLO	16,153,693	3,050,036	15,165,306	COVID Response
	02104	MED/BOOK	4,228,428	1,170,463	4,341,784	COVID Response
		PERSONNEL COST TOTAL	870,557,561	221,220,098	874,138,268	
22020501	02101	Local Training (IPC Training)	10,000,000	975,000	70,000,000	COVID Response
22021002	02101	Honorarium & Sitting Allowance	4,000,000	570,100	50,570,100	COVID Response
22021003	02101	Publicity & Advertisements (Risk Communication) Welfare Packages (COVID 19 Health Workers	500,000	180,000	100,430,000	COVID Response
22021007	02101	Allowances)		0	300,000,000	COVID Response
22050103	02101	Direct Feeding in Hosp. (Special Feeding of COVID 19 Patients)	0		50,000,000	COVID Response
MDA:		PRIMARY HEALTH CARE DEVELOPMENT AGENCY				
21010101	02101	BASIC SALARY	654,848,572	214,485,367	651,051,082	COVID Response
		HAZARD ALLW.	38,040,000		<u> </u>	COVID Response
		SHIFTING DUTY ALLOW.	20,588,294			COVID Response
	02101	CALL DUTY ALLOW.	106,858,822	14,906,310	86,145,524	COVID Response
		PERSONNEL COST TOTAL	820,335,688	246,560,549	793,451,008	
22021007	02101	Welfare Packages	2,000,000	66,000	50,000,000	COVID Response
		PAGE TOTAL	1,705,393,249	469,505,747	2,238,589,376	

Economic Code	Fund Code	Details of Expenditure	Approved Estimates 2020	Actual Expenditure Jan - May 2020	Approved Revised Estimates 2020	COVID- Responsive
2			Ħ	N	¥	
21010101		Basic Salary	2,912,250,317	897,063,992	3,031,251,730	
		Rent Subsidy	2,830,516	2,030,723		COVID Response
		Transport Allowance	196,057	225,130		COVID Response
	02101		431,764	66,191		COVID Response
		Inducement	155,616	42,531		COVID Response
		Hazard	192,490,000	73,457,094		COVID Response
	02101	Entertainment	374,361	0	280,771	COVID Response
	02101	Domestic Staff Allow.	935,903	0	701,927	COVID Response
	02101	Meal Subsidy	81,840	96,218	157,598	COVID Response
	02101	Call Duty Allow.	137,877,786	58,178,085	161,586,425	COVID Response
	02101	Exam Supervision	2,055,326	914,944	2,456,438	COVID Response
	02101	Excess Work load	24,000	4,000	22,000	COVID Response
	02101	Health Professional Non Clinical	1,082,160	0	811,620	COVID Response
	02101	Research/Journal	249,000	69,750	256,500	COVID Response
	02101	Rural Posting	143,762	23,960	131,782	COVID Response
	02101	Shift Duty	119,288,604	54,492,907	143,959,360	COVID Response
	02101	Teaching Allow	108,661,275	34,515,721		COVID Response
	02101	TP/SIWES Allow.	290,623	72,656	290,623	COVID Response
21020127	02101	Furniture Allow.	873,509	6,188	661,320	COVID Response
21020165	02101	INCEP Allow.	3600000	900,000	3,600,000	COVID Response
21020165	02101	Personel Assit Allow.	311967.48	0	233,976	COVID Response
21020130	02101	Salary Arrears	70292502.48	135,270	52,854,647	COVID Response
		Secretariat Allow	24000	2,000	20,000	COVID Response
	02101	Specialist Allow.	3942346.08	328,529	3,285,288	COVID Response
	02101	Uniform Allow.	3996	999	3,996	COVID Response
	02101	Vehicle maintenance	935902.56	0		COVID Response
	02101	Newspaper/Medical	187180.56	0	140,385	COVID Response
		CONHESS 20% Increment	248211211.7	111,760,089		COVID Response
		PERSONNEL COST TOTAL	3,807,801,526	1,234,386,978	4,040,238,122	
DA:	DRUGS	S AND MEDICAL CONSUMABLES MANAGEMENT A	GENCY			
		Drugs/laboratory/ Medical Supplies (Rev)	200,000,000		250,000,000	COVID Response
		PAGE TOTAL	4,007,801,526	1,234,386,978	4,290,238,122	
GRA	ND TO	TAL (COVID 19) RECURRENT EXPENDITURE	5,955,194,776	1,880,012,202		

Economic Code	Fund Code	Geo Code	Programme Code	Details of Expenditure	Approved Estimates 2020	Actual Expenditure Jan - May 2020	Approved Revised Estimates 2020	COVID- Responsive
2					N	N	N	
23020118				Construction / Provision of Infrastructure	0	0	1,000,000,000	
	03101	20530200	07130000142052	COVID 19 Enforcement and other Related Matters	0		1,000,000,000	COVID Response
DA:	SEMA							
23020118	1			Construction / Provision of Infrastructure	0	0	400,000,000	
		20530201	06130000170361	Palliatives (COVID 19 Response)	0	-		COVID Response
	00101						.00/000/000/	<u></u>
DA: 23020118		BAUCHIS	IATE SOCIAL INV	ESTMENT OFFICE Construction / Provision of Infrastructure	34,701,392	0	280,000,000	
23020110				CARES Project	0			COVID Response
	02404	20520200	09130000242052	State Women Poultry Empowerment Programme (COVID 19	34,701,392			COVID Response
			,				,,	
1DA:		MINISTRY	OF RELIGIOUS A	FFAIRS AND SOCIAL WELFARE				
23020118				Construction / Provision of Infrastructure	100,000,000	0	300,000,000	
	03101	20530200		CARES Project	0		100,000,000	COVID Response
	03101	21020162	38020000550352	Old age financial assistance scheme (COVID 19 Response)	100,000,000		200,000,000	COVID Response
IDA:	MINIS	TRY OF AG	RICULTURE AND	RURAL DEVELOPMENT				
23030112				Rehabilitation /repairs-Agricultural Facilities	0	0	100,000,000	
				Renovation of Warehouse and Silos			100,000,000	COVID Response
3020118				Construction / Provision of Infrastructure	0	0	200,000,000	
				CARES Project	0		200,000,000	COVID Response
		AGRIC. DEV	/ELOPMENT PROG	RAMME		ADMIN CODE	021500300100	
IDA:	STATE	71011201 DE		Construction / Dunyisian of Agricultural Englished	o	0	300,000,000	
IDA: 23020113		NORTH DE		Construction / Provision of Agricultural Facilities	0			
			40010004363549	NFDP 111 (CARES Project)	0	-		COVID Response
		20530203	40010004363549	-				COVID Response
23020113 DA:	03101 BASAC	20530203		-				•

Economic Code	Fund Code	Geo Code	Programme Code	Details of Expenditure	Approved Estimates 2020	Actual Expenditure Jan - May 2020	Approved Revised Estimates 2020	COVID- Responsive
2					N	N	N	
23010139				Purchase of Tricycles (Keke NAPEP Loan COVID 19 Response	200,000,000		1,000,000,000	COVID Response
23020118				Construction / Provision of Infrastructure	0	0	1,250,000,000	
				Bank of Industry Loan (NURTW Vehicle Loan COVID 19 Response)			500,000,000	COVID Response
				Traders and Artisan Association (COVID 19 Response)			500,000,000	COVID Response
				CARES Project	0		250,000,000	
MDA: 23020118	MINIS	TRY OF ENV	IRONMENT AND	HOUSING Construction / Provision of Infrastructure	0	ADMIN CODE	025600100100 200,000,000	
23020118				CARES Project	0	U		COVID-Responsive
	BASEP			<u></u>				2,950,000,
23010129	03101	20530200	002670	Purchase of Industrial Equipment Purchase of Motorized Sprayer, Personal Protective Equipment and	75,000,000	0	200,000,000	
				Tank Blower.	75,000,000		200,000,000	COVID Response
1DA:	STATE	PLANNING (COMMISSION			ADMIN CODE	023800100100	
23020118				Construction / Provision of Infrastructure	0	0	601,032,637	
				CARES Project (CSDA)	0		451,032,637	COVID Response
				CARES Project Coordination	0		150,000,000	COVID Response
1DA:	MINIS	TRY OF EDU	CATION			ADMIN CODE	051700100100	
23020118				Construction / Provision of Infrastructure	0	0	2,000,000,000	
	09221	20530214	001709	TETFUND to COVID 19	0		2,000,000,000	COVID Response
				PAGE TOTAL	275,000,000	0	5,251,032,637	

Economic Code	Fund Code	Geo Code	Programme Code	Details of Expenditure	Approved Estimates 2020	Actual Expenditure Jan - May 2020	Approved Revised Estimates 2020	COVID- Responsive
2					N	Ħ	#	<u>.</u>
23010122				Purchase of Health/Medical Equipment	0	0	300,000,000	
	03101	20530203	002036	Procurement of PPEs	0		300,000,000	COVID Response
23020106				Construction/Provision of Hospitals/Health Centres	0	0	1,050,000,000	
	03101	20530203	002042	Establishment of Vacination Centre	0		100,000,000	COVID Response
	03101	20530203	002043	Establishment of Laboratory/Sample Collection Centers	0		200,000,000	COVID Response
	03101	20530203	002044	Establishment of Isolation Centres in Azare, ATBUTH Bauchi, IDH Bayara, Specialist Hospital Bauchi and General Hospital Toro	0		200,000,000	COVID Response
	03101	20530203	002045	Establishment of Emergency ICU at ATBUTH Establishment of Bauchi State CONVID - 19 Reference	0		50,000,000	COVID Response
	03101	20530203	002046	Establishment of Bauchi State CONVID - 19 Reference Laboratory/Laboratory Optimization	0		500,000,000	COVID Response
23020118				Construction / Provision of Infrastructure	0	0	2,500,000,000	
	03101	20530203	002044	Expansion of Health Centres in the State	0		2,500,000,000	COVID Response
23030105				Rehabilitation/Repairs-Hospital/ Health centres	0	0	200,000,000	
				Renovation and Repairs of Isolation Centere Across the State.			200,000,000	COVID Response
23050103	03101	20530203	002171	Monitoring and Evaluation (Surveillance Activities)	5,000,000		150,000,000	COVID Response

MDA:	PRIMA	RY HEALTH	CARE DEVELOP	MENT AGENCY		ADMIN CODE	052100300100	
Economic Code	Fund Code	Geo Code	Programme Code	Details of Expenditure	Approved Estimates 2020	Actual Expenditure Jan - May 2020	Approved Revised Estimates 2020	COVID- Responsive
2					Ħ	Ħ	N	
23010122				Purchase of Health / Medical Equipment	450,000,000	0	1,000,000,000	
	03101	20521606	002282	Purchase of Health and Medical Equipments for PHCs Across the State	450,000,000		600,000,000	COVID Response
			002283	Personal Protective Equipment (PPE)	0		300,000,000	COVID Response
			002284	Testing Kits (Viral Transport Media)	0		100,000,000	COVID Response
23020118				Construction / Provision of Infrastructure	40,254,990	0	1,195,000,000	
	03101	20530216	002302	Health Emergency and Response	0		400,000,000	COVID Response
	03101	20530216	002302	MNCH Week	0		60,000,000	COVID Response
	03101	20530216	002302	Child Spacing Programme	0		35,000,000	COVID Response
	03101	20530216	002302	RMNCH + N	0		400,000,000	COVID Response
	09221	20530200	002308	UNICEF - Support to (Nutrition, CMAM, MNCH, Immunization, IMCI, FP and Soc. Mobilization)	40,254,990		300,000,000	COVID Response
23050101				Research and Development	300,000,000	0	400,000,000	
	03101	20530203	002322	Routine Immunization Program	300,000,000		400,000,000	COVID Response
MDA:	DRUGS	AND MEDI	CAL CONSUMABL	ES MANAGEMENT AGENCY		ADMIN CODE	052111300100	
23020118				Construction/Provission of Infrastructures	0	0	10,000,000	
	03101	20530200	002381	Health Emergency Preparedness	0		10,000,000	COVID Response
1DA:	MTNTS	TDV OF VOI	ITH AND SDODT	S DEVELOPMENT				
23010129	HILITIS	1101 100	THE SPORT	Purchase of Industrial Equipments	0	0	250,000,000	
	03101	20530200	002435	Youth Empowerments (COVID 19 Response)	0			COVID Response
23020118	00101		002.00	Construction / Provision of Infrastructure	0	0	100,000,000	COVID NOSPONOC
	03101	20530200	002440	State Social Safety Net for the Elderly (Response to COVID 19)	0			COVID Response
1DA:	BAUCH	I STATE CO	MMISSION FOR	YOUTH AND WOMEN REHAB AND DEVELOPMENT		ADMIN CODE	053900200100	
23020118				Construction / Provision of Infrastructure	0	0	300,000,000	
			002456	CARES Project	0		, ,	COVID Response
				PAGE TOTAL	790,254,990	0	3,255,000,000	
			GRAND TO	TAL (COVID 19) CAPITAL EXPENDITURE	1,354,956,382	0	15,686,032,637	

BRIEFS ON COVID 19 IN BAUCHI STATE

INTRODUCTION

The first case of corona virus was identified in China on 1st December, 2019 in Wuhan, China. It has not been previously identified in humans, hence, the reason why it is referred to as COVID-19 by the World Health Organisation (WHO). It was later declared by the same WHO as a global pandemic in January, 2020. As at today (12th July 2020), it was reported that about 13,000,000 people across countries and territories around the world were said to be infected with the virus. In Africa, a total of over 578,000 cases was reported. The Nigerian figure stood around 32,000 while the Bauchi State reported case was 519 individuals.

Challenges Arising from COVID-19

The impact of COVID-19 had really taken a grip on finances, as Internally Generated Revenue (IGR) and federation account revenue have dropped. The lockdown measures impacted negatively on both formal and informal sectors as movement restriction has prevented many people who are working in the informal sector from conducting their businesses. They include a wide range of occupations from small scale enterprises, street traders, Okada riders, Keke NAPEP, artisans, food vendors and hair dressers just to mention but a few.

The ban on motor-cycle commercial rider's activities, and the existence of very limited number of tricycles coupled with the observance of COVID-19 protocols has led to a high increase in transport fare both from within the state capital, LGAs as well as movements to other states.

The prices of local food-stuff had skyrocketed which led to many households un able to feed their families. This may result in stunted growth in children, which will also have a long term effect on the development of the state. The implication of these may include: loss of jobs, closure/collapse of businesses and high demand of medical and other palliative initiatives.

Mitigation Options for Response to Challenges

The broad definition of COVID-19 response expenditures in Bauchi State is defined as current efforts by the Government to treat, manage, reduce spread and mitigation of COVID-19 Pandemic in the State. This is because the pandemic has affected the economy in all its ramifications negatively. Some of the measures put in place include but not limited to;

- Establishment of the state emergency preparedness and response committee as well as engagement of categories of health personnel.
- ii. Daily coordination meetings.
- iii. Establishment and improvement of some laboratories which will serve as reference and testing centres.

- iv. Establishment of isolation centres at strategic health facilities across the state.
- v. Commencement of massive and intensive awareness creation on COVID-19 through print and electronic media outfit in the state, production of IEC materials as well as engagement of traditional institutions in the promotion of same.
- vi. Strengthening of environmental sanitation and purchase of sprayer motor vehicle and personal protective equipment (PPEs).
- vii. Palliative measures such as purchase of food items, purchase of fertilizer and other agricultural inputs.
- viii. Purchase of 1000 tricycles to cushion the effect of the ban of motor cycle rider commercial activities as well as the observance of COVID-19 protocols.
- ix. Provision of conducive environment for the promotion of micro, small and medium enterprises. (MSMEs)

BAUCHI STATE OF NIGERIA PROPOSED REVISED ESTIMATES 2020 COVID-19 RESPONSE SUMMARY TABLE EXPLANATORY NOTES

EN S/N	EXPLANATORY NOTES
EN 1.1	The oil price which was earlier pegged at \$57 per barrel was reduce to \$24 per barrel because of the following reasons: a. Price Crash as a result of COVID 19 because of low economic activities globally which culminated into low demand for the commodity. b. Another factor was excess supply triggered by the economic hostilities between Saudi Arabia and Russia. c. For a developing economy like Nigeria the cost of production was also high which makes the market unattractive. However, it should be noted that the figure adopted is from the Medium Term Framework 2020 – 2022 of the Federal Government of Nigeria send to the National Assembly in May, 2020.
EN 1.1	The Oil production (national, million barrel per day) as approved in the Medium Term Framework 2020 – 2022 by the Federal Government of 2.2mbpd was reduced to 1.8mbpd. This is because the Oil Production Quota for Nigeria as approved by OPEC could not be met due to COVID 19 Pandemic which created low demand for the

	commodity due to global Lockdown which affect Nigerian trade partners.
	It should be noted that this same parameter is the figure adopted by the Federal Government.
EN 1.1	The Exchange Rate of N305 to a US dollar was increased to N360 to a US dollar because of the following reasons: a. Foreign exchange inflow was seriously hampered because of the mono-cultural nature of the economy which has a direct relationship with the level of our oil sales. b. Another factor was the exchange rate rigidity occasioned by Government intervention through the Central Bank of Nigeria which subsidize the Naira thereby discouraging foreign direct investment. It should equally be noted that the figure used is credited to the Approved Medium Term Framework 2020 – 2022 of the Federal Government of Nigeria Parameters send to the National Assembly in May, 2020.
EN 1.1	Gross Domestic Product (GDP) growth (national, percent annual change) was reduced from 2.4 to -4.5 in the Revised Proposed 2020 Budget because of the COVID 19 Pandemic. The following are some of the reasons that leads to the reduction in the GDP growth: a. The level of economic activity translated into money is defined as Gross Domestic Product. b. Because of the Economic Lockdown, most productive sectors of the economy were idle which led to low production and loss of jobs thereby impact negatively on the gross domestic product. This figure as used is from the Approved Medium Term Framework 2020 – 2022 of the Federal Government of Nigeria Parameters send to the National Assembly in May, 2020.
EN 1.1	Inflation Rate is a situation where too much money is pursuing or purchasing fewer goods. This is evident during this COVID 19 Pandemic. The initial figure of 10.8% as

	approved in the Medium Term Framework 2020 – 2022 of the Federal Government of Nigeria was increased to 14.5%. The increase is necessary because of General Prices increase on Goods and Services as a result of the COVID 19 were evident because of low production and high demand which creates a serious supply gap hence the high rate of inflation.
EN 1.7	The sum of N17,715,817,337.02 as published in the Accountant-General Reports as at December, 2019 includes cash, highly liquid investment that are readily convertible is therefore our opening balance.
EN 1	This is the Total expected funds or Income to the State within the period under consideration. They are made up of the following: a. Gross (not net of deductions) Statutory Allocation b. Other FAAC transfers (exchange rate gain, augmentation, others) c. VAT d. IGR e. Internal grants f. External grants g. Excess Crude h. Capital Receipts.
EN 1.2	N31,600,805,802 was the actual figure projected by NGF and adopted by Bauchi State.
EN 1.3	This Revenue is associated with Oil Producing State. Bauchi State is not an Oil Producing State and as such it is not applicable to the State.
EN 1.4	This was completely taken out of the projection because it is not feasible in this period of COVID 19.
EN 1.5	N 14,825,268,874 was the actual figure projection for Value Added Tax (VAT) for Bauchi State as provided by the Nigeria Governors Forum (NGF).

EN 1.6 The Internally Generated Revenue of N21,861,924,840 was reduced to N14,157,421,944. The reduction of the Internally Generated Revenues (IGR) arises as a result of the following: a. There is general fall in economic activities across because Lockdowns and close downs of Small and Medium Enterprises (SMEs). b. Revenue Personnel were away from their duty post as a result of the stay away order by the Government. c. Most Government Institutions that are responsible for Revenue Generation were equally affected by the Lockdowns. d. Tax relief for small and medium scale enterprises as well as net worth individuals, ground rents and other related taxes. EN 1.7 The sum of N11,612,436,026 is earmarked as Internal Grants. These are supports, contributions and donations individuals cooperate made by and organizations domestically. Despite the reduction in some of the Budget Line Items in the Approved Budget, some new Budget Line Items in the Proposed Revised Budget witnessed an appreciated projection as a result of the COVID 19 Pandemic. Among these are: a. Support from cooperate institutions like Dangote, Zenith

- a. Support from cooperate institutions like Dangote, Zenith Bank, UBA and others amounting to N2,800,000,000 is an allocation under the Ministry of Health. It is meant to take care of COVID 19 pandemic.
- b. TET Fund intervention on COVID 19 under the Ministry of Education N3,700,000,000. This is domestic grants that is expected from TET Fund.
- c. UBEC Fund was allocated the sum of N1,000,000,000 in the Proposed Revised 2020 Budget under SUBEB. This fund is meant for projects and programmes under the Universal Basic Education. This allocation is feasible because there is no year past that the commitment is not redeemed.
- d. Allocation of TET fund Projects for State Tertiary Institutions were made in respect of Aminu Saleh College of Education Azare (N300,000,000), Bauchi State University (N250,000,000), Abubakar Tatari Ali Polytechnic (N454,990,051), ATB College of Education

- Kangere (N750,000,000), and College of Health Technology Ningi (N325,000,000).
- e. Sustainable Development Goals (SDG Fund) was allocated the sum N250,000,000 under the Governor's Office. The project has intervention in the area of Health, Education, Water and Sanitation. This project has been on for some years and there is no year past by that commitments under this has not be redeemed.
- f. Bauchi State Investment Fund N200,000,000 under the Bauchi State Social Investment Office. The fund is a Federal Government Intervention Project under the Office of the Vice President. It a social intervention project in the area of education in terms of school feeding programme. Payment of stipend to the less privilege in the society.
- g. Livestock Productivity and Resilience support Project (L-Press and National Livestock Transformation Plan are domestic grants under the Ministry of Agriculture and Rural Development with allocation of N500,000,000 and N200,000,000 is meant to address the issue of livestock transformation plan in the country. The grant is from the Federal Government.
- h. SANITATION HYGIENE AND WATER IN NIGERIA (SHAWN), Water Aid Nigeria and Partnership Expanded for Water Sanitation and Hygiene (PEWASH FGN) with allocations of N750,000,000, N32,445,975 and N100,000,000 are domestic grants under RUWASSA are meant for water projects.

It should be noted that all the funded programmes and projects under the domestic grants are feasible and achievable.

EN 1.8

The sum of N10,953,460,248 was projected amount for External Grants. The External Grants are mainly supports, contributions and donations made by individuals and cooperate organizations internationally. The reduction in almost all of the Budget Line Items in the Approved Budget is as a result of the COVID 19 Pandemic. This is because of the following reasons:

- a. Due to donor fatigue some of the obligations entered into before the COVID 19 pandemic may not be likely fully implemented.
- b. There are no new items under the components of International Aids and Grants as a result of the pandemic.

The following are some of the international grants that the State is expecting in the year 2020.

- Under the Ministry of the sum of N187,595,250 was allocated for domestic grants from international development partners. Details can be seen in the Budget.
- Primary Health Care Development Agency has a total allocation of international grants to the tune of N1,119,369,949.
- Global Health Supply Chain Procurement Supply Management (GHSC-PSM) USAID Project with allocation of N360,000,000 under Drugs and Medical Consumables Management Agency.
- Under SUBEB the sum of N170,000,000 is expected as international grants from development partners like UNICEF, BESDA, UNESCO and NEI+ (USAID).
- BASAME is allocated the sum of N85,000,000 as international grants from UNESCO.
- BACATMA has an allocation of N65,000,000 as international grants.
- The sum of N5,528,995,049 is earmarked for SFTAS under the Office of the Accountant-General while the sum of N150,000,000 and N175,000,000 are allocations for G20 and Kuwait Foundation respectively.
- Under the State Planning Commission, a sum of N152,500,000 is allocated sum for international grants.
- The sum of N40,000,000 is the amount allocated to international grants under the Ministry of Education. This amount is coming from UNICEF.
- Ministry of Agriculture and Rural Development has an allocation of N75,000,000 as international grants.
- Agency for Orphans and Vulnerable Children has an allocation of N125,000,000 as allocation for foreign Aids and Grants. This amount is expected to come from USAID.

	The COVID-19 Pandemic has impacted negatively on the entire Global economy. In Nigeria the unprecedented decline in Government revenue (oil 70%) necessitated the Federal Government to seek the intervention of the World Bank through a credit of \$750m which will be given to States as grants amounting to around \$20m per State. The State is optimistic of getting at least \$7m this year. Some the International Grants have been accessed while others are in progress.
EN 1.9	The Excess Crude Projection is removed because it is no more realistic.
EN 1.10	The Capital Receipts Items of N5,658,751,057 are those items that are not Loans but they are classified as "Other Capital Receipts". They are made up of the following items: a. Mandatory deductions remitted to other MDAs as stipulated by Laws of the State. Among these are: • Local Government Contribution (Joint Projects) and Contribution to Ministry for Local Govt Affairs. With allocations of N1,750,000,000 and N207,747,122 respectively. They are deductions under the Ministry for Local Government Affairs. • Local Government Contr. (Special Empowerment Intervention. Programme) – N150,000,000 under BACYWORD. It is a Youth Empower Programme which deduction is made from the purse of the Local Government Councils of the State. • Local Government Contribution to BASAME – N32,500,000. It also a deduction from the Local Government Councils for BASAME as stipulated by law. • Local Government Council Contribution BSPHCDA and Basic Health Care Provision Funds Contribution to Primary Health Care Dev. Agency under the Primary Health Care Development Agency. They have allocations of N150,000,000 and N175,000,000 respectively.

- 5% BHETFUND to Bauchi State Specialist Hospital
 N19,318,750 is a deduction by law that is meant for Bauchi State Specialist Hospital. This amount is coming from Bauchi State Health Trust Fund.
- A Total sum of N1,397,091,872 is an allocation under the Bauchi Health Contributory Management Agency. They are deductions as stipulated by law that comprises of forma sector contribution, OVC Dedicated Fund (15% Social Packages), 1% Total State CRF (Variable Cost), BHETFUND 10% Equity Trust, 1% LGA Contribution to BASCHMA and BHCPPF (1%NHIS Gateway).
- Public Officers/Civil Servants Contribution to OVC (Trust Funds), Other Trust Funds Contribution to BASOVCA and International Organization for Relief Welfare and Development with N350,000,000, N50,000,000 and 125,000,000 respectively are deductions to BASOVCA by law.
- 1%Local Government Contribution and 5% of BHETFUND to Malaria Programme with allocations of N72,000,000 and N19,318,750 are deductions and contributions by law to BACATMA.
- 1% CONTRIBUTION FROM DFLGA GRANTS N32,500,000 is a deduction by law for BASAME. BETHFUND N31,994,126 is contribution to College of Nursing and midwifery.
- 5% BHETFUND to DMMA N19,318,750 is a contribution by Law to DRUGS AND MEDICAL CONS. MANAGEMENT AGENCY.
- Bauchi State Health Trust Fund has an allocation of N454,949,645 earmarked as Other Capital Receipts.
- The sum of N50,228,750 is the amount earmarked as Other Capital Receipt under Hospital Management Board.
- Under the Ministry for Local Government Affairs the sum of N321,783,293 was allocated as Other Capital Receipts.
- b. The expected Ecological Funds from the Federal Government is amounting to the sum of N250,000,000.

	This amount which is under the Ministry of Environment and Housing is expected to address any natural or manmade disasters that may occur within the year. It includes floods, fire disasters, disputes and crisis etc. There is a reduction in the projection of this Budget Line Item because there is uncertainty in realizing the Approved amount as a result of COVID 19.
EN 2	The sum of N129,851,545,380 is the Total Projected Expenditure for the period under Consideration. The sum of N23,953,267,252 is the projected amount expected to be spend for COVID 19 response for both recurrent and capital expenditures.
EN 2.1	The sum of N 68,845,086,535 is earmarked as Recurrent Expenditure for the Proposed Revised 2020 Budget. Out of this amount the sum of N8,267,234,615 is allocated for COVID 19 response in the State.
EN 2.2	 This is the Salaries of the Civil Servants in the State. The Total sum of N29,229,087,030 was projected as Personnel Cost for the Proposed Revised 2020 Budget. Out of this amount the sum of N5,703,485,615 as Salaries and Allowances for Health Workers is assigned for COVID 19 response. There is no significant increase on the Personnel Cost of the Proposed Revised Budget. The Marginal increase is as a result of additional allowances paid to the Health Workers.

EN 2.3

The Overhead Cost comprises of Budget Line Items that are meant for the daily running of Government activities. The Total sum of N24,653,636,745 was the amount allocated to Overhead Cost. Out of this amount, the sum of N2,563,749,000 was allocated for COVID 19 response.

- In the details of the Budget Line Items, a significant reduction was made on non-essential items in MDAs like Transport and Travelling, International and Local Trainings, Consultancy Services, Telephone Charges etc.
- Essential Budget Line Items as they relate to COVID 19 were given top-most priority in allocations of funds. This can be seen in the details of the Budget.
- The Health, Education, Agricultural and Administration sectors received more attention in the allocation of funds because they have direct bearing with COVID 19.

It is as a result of increase on COVID -19 expenditure items that the Overhead Cost witnessed a significant increase.

EN 2.4

These are Interest payments on Loans. They also include amount for Debt Servicing and direct deductions from FAAC. The Loans Repayment projection for the Proposed Revised 2020 Budget is N7,302,599,997 for both Internal and External Loans Repayment.

The loans repayment was reduced from N 11,714,160,603 to N7,302,599,997 majorly because all the FGN/CBN intervention loans repayments were deferred by the CBN from April 2020 till March 2021.

The total FGN/CBN intervention loans repayment stood at N624 million monthly. This shows that our loans repayment will be reduced by N624 Monthly and 3.7 billion semi-annually.

The reduction in the repayment of our External loan is insignificant due to the fact that the External loans is been managed by the FGN through The Debt management Office Abuja and we are yet to be advised on the modalities that will be adopted for repayment reduction.

EN 2.5 The sum of N7,623,124,873 was allocated in the Proposed Revised 2020 Budget for Consolidated Revenue Fund Charges. It is made up of the following components: Pension and Gratuities. • Salaries of Statutory Public Office Holders. The initial amount of N9,577,745,081 was reduce to N7,659,762,764 because the Government is not prepared to appoint more political office holders in this period of COVID 19 Pandemic. There is a reduction in the projection of Pension and Gratuity. However, it should be noted that it is only the Gratuity component that witnessed a significant reduction while payment of Pension is mandatory monthly. The sum of N61,006,458,845 was the amount projected as EN 3 capital expenditure in the Proposed Revised 2020 Budget. Out of this amount the sum of N15,686,032,637 was allocated to take care of COVID 19. This amount is further broken down into sectors, namely: Economic Social Law and Justice Regional Administration There is a significant reduction of the Capital Expenditure from N 94,501,710,286 to N61,006,458,845. This was mainly done in order to accommodate the COVID 19 response. The reduction was done on non-essential Capital Expenditure items in the details of the Budget. On-going Projects that have direct bearing on the lives of citizens of the State were reprioritized and costed before they were captured in the Budget. FN 3.1 The sum of N31,549,183,560 was allocated to the Economic Sector as Capital Expenditure in the Proposed Revised 2020 Budget. Out of this amount, the sum of N4,251,032,637 was allocated for COVID 19 response. • The Capital Expenditure under the Economic Segment witnessed a significant reduction from N50,922,765,144

to N31,549,183,560 in order to take care of COVID-19.

	 Some Capital Expenditures in the Proposed Revised Budget were completely taken out of the Budget because their implementation in this period of COVID 19 is not feasible. It is only the On-going projects that have direct bearing on citizens of the State that were well funded. COVID 19 Capital Expenditure items were well funded.
EN 3.2	 The sum of N22,964,870,717 was the projection for Capital Expenditure under the Social Sector. Out of this amount the sum of N9,455,000,000 was allocated to COVID 19 response. The Capital Expenditure under the Social Sector was reduced from N32,695,799,686 to N22,964,870,717 take care of COVID-19. Some non-essential Capital Expenditures in the Proposed Revised 2020 Budget under the Social Sector were completely taken out of the Budget because their implementation in this period of COVID 19 is not feasible. It is only the On-going projects that have direct bearing on citizens of the State that were well funded. COVID 19 Capital Expenditure items were well funded.
EN 3.3	 The Capital expenditure under the Law and Justice Sector was reduced from N1,682,300,000 to N830,332,438. This was done in order to accommodate other expenditure that is related to COVID 19. Some Capital Expenditures in the Proposed Revised Budget were completely taken out of the Budget because their implementation in this period of COVID 19 is not feasible. It is only the On-going projects that have direct bearing on citizens of the State that were funded.
EN 3.4	 The Capital Expenditure under the Administration Sector was reduced from N9,200,845,456 to N5,662,072,131 to accommodate COVID-19 response activities. Out of this amount the sum of N1,980,000,000 was allocated to COVID 19 response activities.

- Some Capital Expenditures in the Proposed Revised Budget were completely taken out of the Budget or reduced because their implementation in this period of COVID 19 is not feasible.
- It is only the On-going projects that have direct bearing on citizens of the State that were well funded.
 COVID 19 Capital Expenditure items were well funded.

EN 4.1.

The sum of N14,322,582,795 is the amount earmarked for Commercial Bank Loans. Among these Loans are the following:

- a. Family Homes Funds Loan: The sum of N6,000,000,000 is the new revised figure. This amount has already been accessed by the State through the Federal Ministry of finance as the first tranche (50% of the approved amount).
- b. Bank of Industry Loan and Bank of Industry NURTW Vehicle Loans under Ministry of Cooperatives and SME Development was earmarked N250,000,000 and respectively. This N462,582,795 is expected as intervention to Commercial activities for Small and Medium Enterprises that were taken out of business as a result of COVID 19 pandemic in the State. The effect of COVID 19 has equally affected the commercial activities of Road Transport Workers, most especially in the issue of social distance and in a bit to curtail the spread of the Virus Government wants to empower road transport workers with car loans. Negotiation on these Loans has reached advanced stage by the supervising Ministry and the relevant stakeholder.
- c. The Loans items under the Ministry of Commerce and Industry were reduced to reflect the actual amounts needed for the projects. This comprises of the following:
 - Federal Mortgage Bank Loan Housing Estate N100,000,000 – It is meant for Housing infrastructures in the State Capital;
 - Loans for Purchase of Buses by Yankari Express N260,000,000 – This meant to purchase new buses for the State Transport Company; and

 Commercial Agric. Credit Scheme – BAFCO N250,000,000 – It is meant to provides farmers with certain amount of funds to facilitate their contribution to the agricultural sector.

Negotiation on these Loans has reached advanced stage by the supervising Ministry and the relevant stakeholders.

- d. The Commercial Bank Loans under the Ministry of Finance have been broken down as follows;
 - i. N2,500,000,000 from UBA.
 - ii. N2,000,000,000 CFF from UBA.
 - iii. N2,500,000,000 from Access Bank.

The loans from UBA i.e. I & ii has already been accessed to finance critical State infrastructure while the N2,500,000,000 from Access Bank is to finance COVID-19 related expenditure. The COVID-19 Intervention loan which is part of the Commercial Bank Loan mentioned above is already approved by the State Executive Council and House of Assembly. We are currently awaiting the Minister of Finance approval of our ISPO for the repayment of the Loan.

EN 4.2

The international Loans are loans attributed to the State through foreign sources. They are mainly drawdowns from the World Bank and the Africa Development Bank. The initial Approved amount of N20,248,567,747 has been reduced to N 9,005,001,298. This was done to make it more realistic in this COVID 19 pandemic season. As at May 2020, there was a performance of over N11b on these Loans. The composition of these Loans are:

- a. Inclusive Basic Service Delivery and Likelihood Empowerment Integrated Programme (BSDLEIP) AfDB. N750,000,000. It is for Water Project under RUWASSA.
- b. Rural Access and Agricultural Marketing Project (RAAMP) N160,000,000. This is a World Bank Project under the Ministry of Agriculture and Rural Development.
- c. State Education Program Investment Project (SEPIP). N125,341,207. It is a World Bank Project under the Ministry of Education. It is a loan project that is expected to end this year.

- d. 3rd National Urban Water Sector Reform Project (NUWSRP3) N5,581,567,747. It is a World Bank water Project under the Bauchi State Urban Water and Sewerage Corporation.
- e. Youth Empowerment to Social Support Operation
- f. (YESSO). (World Bank) N630,486,630. The project is also expected to end this year.
- g. Accelerating Nutrition Result in Nigeria (ANRiN) and Nigeria State Health Investment Project (NSHIP) with allocations of N100,000,000 and N1,355,105,714 respectively are Health projects under the Primary Health Care Development Agency.
- h. Community and Social Development Project and Integrated Project (IBSIP) with allocations of N150,000,000 and 152,500,000 respectively ae World Bank projects under the State Planning Commission.

Most of the Loans have already been secured with specific reference to those that the projects are expected to end this year.

The Loans commitments being undertaken by the State have gone through the normal official process both at Federal Ministry of Finance and the Debt Management Office. I assented this 290 day of 300 2020

SEN. BALA A. MOHAMMED, CON. Governor of Bauchi State



I withheld assent this day of 2020

SEN. BALA A. MOHAMMED, CON Governor of Bauchi State

I, Umar Yusuf Gital Esq. Clerk to the Legislature of Bauchi State hereby certify that this Law has been passed in accordance with Sub-Section 3 of Section 100 of the Constitution of the Federal Republic of Nigeria 1999. This printed impression has been carefully compared by me with the Bill, which has been passed by the Legislature and found by me to be a true and has been passed by the said Bill.

Clerk to the Legislature