

# Nigeria Governors' Forum

Presentation by the CEO & Special Representative of the UN Secretary-General (SRSG) for Sustainable Energy for ALL

#### 16<sup>th</sup> May 2023

CONFIDENTIAL AND PROPRIETARY Any use of this material without specific permission is strictly prohibited





## The Global Energy Access and Energy Transition Challenge - 3

Nigeria's Energy Transtion Plan - 8

Framework and opportunities for State Government - 13

SEforALL's Support & Initaitives - 19

The Challenge – We are lagging in providing access to electricity and clean cooking, and need to increase efficiency and renewable energy consumption





**Off track Goal 7.1.1: Universal Electricity** 759 Progress has been made 760-780 Access, million of people without towards universal electricity access (7.1.1) mainly driven 0 2019 by significant gains in India 3,000 and Bangladesh Goal 7.1.1: Universal Access to **Off track** 2577 2300-2600 Access to clean fuels & **Clean Fuels & Technologies for** technologies for cooking **Cooking**, million of people (7.1.2) has made modest without access 0 2019 progress but is still far from universal access **Slightly Increasing** Goal 7.2 A: 18-22 17.3 16.3 While the overall share of **Increase Share of Renewable** Increase renewable energy has been **Energy (RE),** % share energy substantially increasing, more efforts are the share 2018 needed to increase modern renewable in Asia and Africa 14.6-16.0 Goal 7.2 B: **Slightly Increasing** and in industry and transport 10.9 Increase Share of Modern RE, 8.6 Increase sectors (7.2) % share energy consumption substantially Achieving the energy from non-biomass RE the share 2018 efficiency goal will require an energy intensity improvement 3% Goal 7.3: Double Rate of rate of at least 3 percent per 2.0-2.2% 1.8% **Energy Efficiency Off track** year from now through to 1.3% **Improvement**, rate of 2030, increased from the improvement of Global primary originally required 2.6 percent 2018 (7.3)**Baseline** Current **Projection** Target (2010) (2030)(2030)

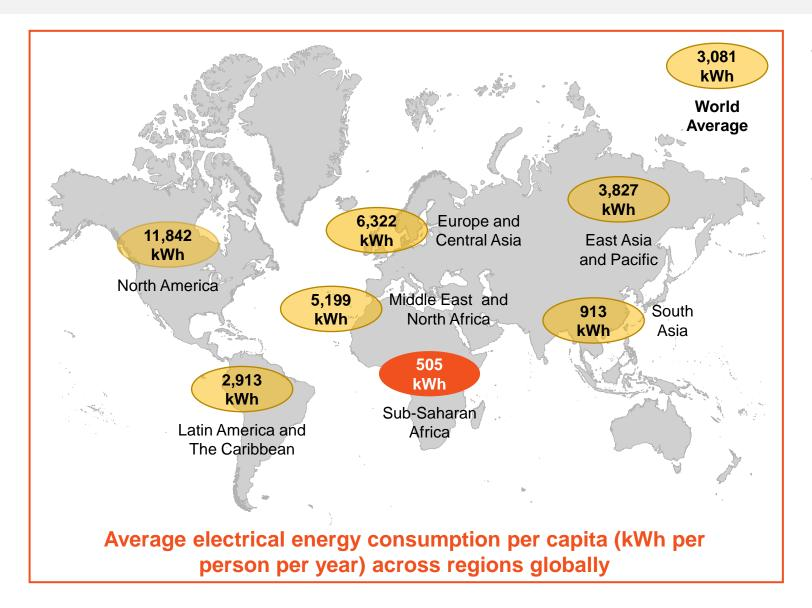
SOURCE: ESMAP; 2021 Tracking SDG7, IEA 2020 World Energy Outlook, SEforALL analysis

1150

3

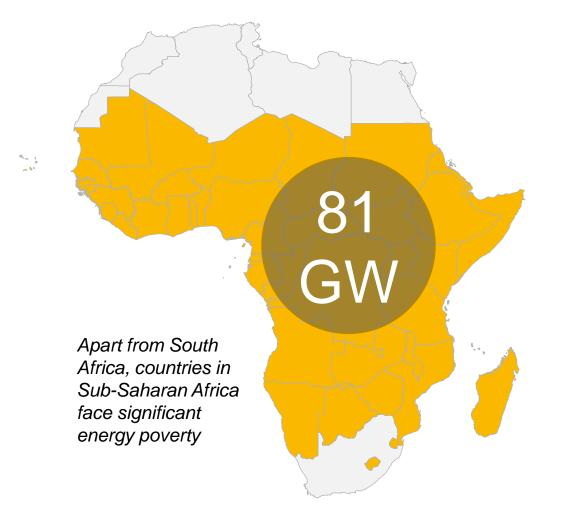
Energy poverty puts the average black person at a relative disadvantage





- Sub-Saharan Africa has the lowest electrical energy consumption per capita across regions globally.
- Taking out South Africa, the average for Sub-Saharan Africa drops from 505kWh per person per year to 440kWh per person per year.
  - This suggests that the average black person is already at a disadvantage from the start with regards to their income-generating given the strong potential correlation between average energy consumption and income levels, and with other health and gender outcomes related to energy use.





- Two-thirds of Africa's total electricity generation capacity is in South Africa and North Africa, leaving just 81 GW for the remaining 48 countries and 1 billion people – the same capacity installed in Germany (population 83 million). The U.S. has an installed generation capacity of 1,117 GW for a population of 328 million.
- This contributes to the economic poverty levels that are prevalent in the region as evidence shows a strong correlation between electricity generation/ consumption and income levels across countries.
  - Energy consumption and income levels remain closely linked. Globally, income generation outside the home accounts for ~70% of total electricity consumption.
- Interventions must prioritize providing energy for development (beyond the minimum amount of power) to enable productive use and reduce poverty in the region.



The global energy transition agenda must incorporate energy access for Africa to be inclusive, equitable and just. This means accounting for diverse realities and accommodating various pathways to net-zero by 2050.

# Inclusive

- Energy consumption in developing countries has doubled in the last 15 years and will grow another 30% in the next 15 years. The global transition must be inclusive by prioritizing energy access and making capital available to meet this growing demand with clean energy.
  - A minimum annual investment of USD 41 billion is required to achieve the SDG7 targets on energy access in Africa and Asia.

•

## Equitable

- An equitable transition recognizes the need to adapt solutions to local contexts and the critical role transition fuels can play.
- Developed nations have gas as a major pillar in their multi-decade decarbonization. Regardless, many are now limiting financing to gas projects for domestic use in Sub-Saharan Africa – a region responsible for 0.55% of global carbon emissions that still needs to industrialize and grow.

## Just

- The global energy transition must also be just, prioritizing both people and planet, and considering health and other human outcomes in policy-making in addition to climate outcomes.
- Carbon credits in the African energy transition especially is vital and can play a crucial role in providing clean cooking solutions and mitigating carbon emissions because it can displace hazardous charcoal and kerosene cookstoves, while saving millions of lives lost each year.

#### Contents



The Global Energy Access and Energy Transition Challenge - 3

## **Nigeria's Energy Transtion Plan - 8**

Framework and opportunities for State Government - 13

SEforALL's Support & Initaitives - 19



#### **Overview of Nigeria Net Zero by 2060 Plan**

Scenario description Explores what it would take to achieve SDG7 by 2030, netzero by 2050 and industrialization to alleviate poverty

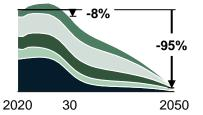
- Carbon neutral tech used by ~80% of the population for clean cooking (electricity and biogas)
- Switch of 80% of passenger cars to electric vehicles by 2060
- -52% Oil production by 2030 due to global demand decline
- Industrial emission reduction amplified by roll out of carbon capture, utilization and storage in cement

Supporting Power system

Key features<sup>1</sup>

Centralized power capacity increases to 200 GW in 2050 (90% RE) / Decentralized power capacity of ~3GW of Solar PV and ~12GW of mini-grids/SHS





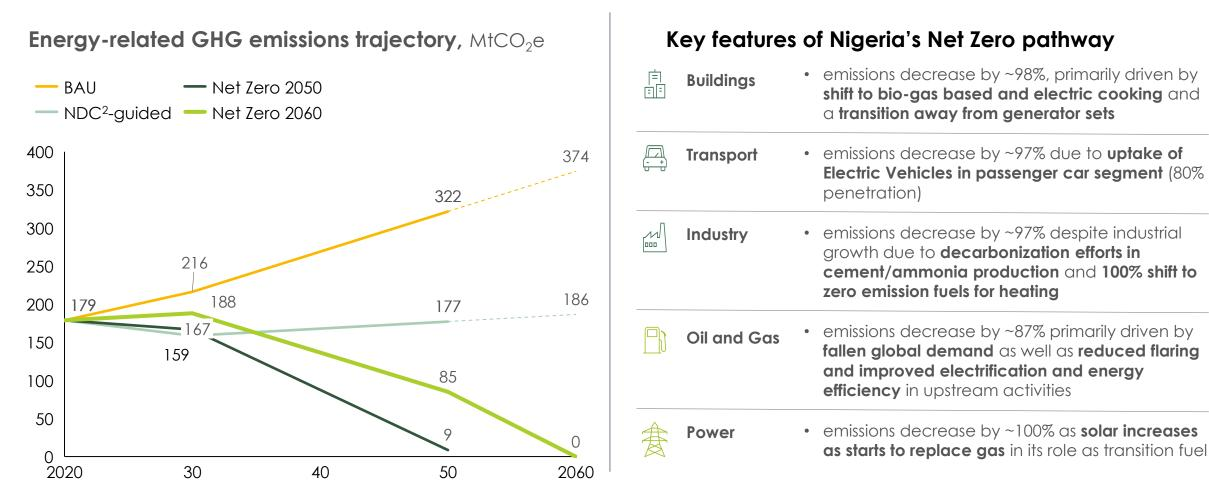
Similar emissions as NDC-guided in 2030 but down 96% by 2060 due to electrification focus in all sectors and renewable based power system

#### What makes this achievable?

- Achieving this plan will require the maximum electrification of all the sectors at a challenging scale for a developing country. This will need (amongst others):
  - Significant expansion of power infrastructure.
     Gas use is required for a stable base-load and the flexibility of integrating renewables into the grid, before being phased out post-2030
  - Deployment of clean cookstove distribution to households at scale
  - Addressing just transition challenges of ensuring oil & gas jobs are replaced
- Enabling a Net Zero 2060 pathway requires investments of ~\$400 billion across the Nigerian economy in excess of business-asusual spending over 30 years
  - This will require ~\$5.4 8.5 Bn of extra public funding<sup>1</sup> per year

An Energy Transition Pathway has been developed for Nigeria and formed the basis for the Government's commitment to Net Zero by 2060





1. Out-of-scope emissions reduction have not been modelled (e.g., agriculture, waste and other LULUCF) and account for 278 Mt CO<sub>2</sub>e of residual in 2070

2. Nationally Determined Contribution

3. Incl. LPG, efficient firewood, electric and biogas cook stoves

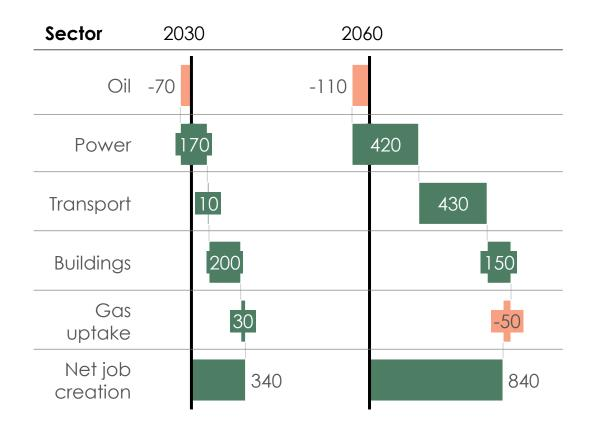
Source: Nigeria Energy Transition Plan

SOURCE: SEforALL Energizing Finance: Understanding the Landscape 2021



#### Net job creation per sector and per scenario

Incremental thousand full-time jobs compared to 2020



#### Key messages

- Job creation is higher than job losses in both 2030 and 2060 with 340,000 net jobs created in 2030 and 840,000 net jobs created in 2060.
- Job creation in 2030 is mainly driven by deployment of decentralized solar (Power) and clean cook stove distribution (Buildings) across the power and buildings (households) sectors.
- Most of the new jobs in the transport sector will be created after 2030 due to estimated growing uptake of electric vehicles.
- The transition away from oil and gas will lead to net job losses in the long term and offers an opportunity for reskilling and reconversion as jobs decline until 2060.

### The Net Zero scenario will result in significant net job creation by 2060



Incremental cost from BAU to Incremental investments from 2021-60 to Net Zero 2060, Bn USD reach Net Zero 2060, Bn USD OPEX CAPEX +\$410Bn 150 1,933 441 1,525 135 270 79 21 12 554 CAPEX OPEX<sup>1</sup> Total CAPEX OPEX<sup>1</sup> Total Power Infra-Oil & Industry Buildings Transport structure Gas BAU Net Zero 2060 5 Æ ITT [o — o

#### Key insights

To get to Net Zero by 2060, ~\$410Bn is required on top of BAU spending over 40 years

This figure covers counter acting dynamics :

- Most of the effort will be needed in the power sector: extra CAPEX is needed to finance the power sector generation capacity (\$270Bn), and the T&D infrastructure (\$135Bn)
- Significant savings in terms of fuel costs for power considering the switch to 90% renewables (-\$121
   Bn) compensating for some of the CAPEX increases

1. OPEX includes all fuel and other operational costs

2. Including Power and Gas transmission and distribution as well as refueling infrastructure

#### Contents



The Global Energy Access and Energy Transition Challenge - 3

Nigeria's Energy Transtion Plan - 8

## Framework and Opportunities for State Governments - 13

SEforALL's Support & Initaitives - 19





Pursue universal access to affordable, reliable, sustainable and modern energy (SDG7) for better livelihoods and economic development.



**Position respective States to attract domestic and foreign investments** for the development of low-carbon power, transportation and cooking systems.



Prioritize the creation of millions of local jobs by leveraging emerging opportunities across renewable energy sectors and initiatives.



Drive an enabling policy environment to eliminate existing bottlenecks that limit transitionrelated projects that can meet local development needs and ramp-up domestic resource mobilization.



Align state energy transition plans with the National energy transition goals.



There are clear and immediate opportunities to accelerate the clean energy transition through providing sustainable power supply, clean cooking and mass transportation. This ensures GDP growth, healthier citizens and well functioning transportation sector.



Deployment of Renewable energy (Solar + Hydro + Storage)



Roll out of clean cooking solutions



**E-buses for Mass Transportation** 



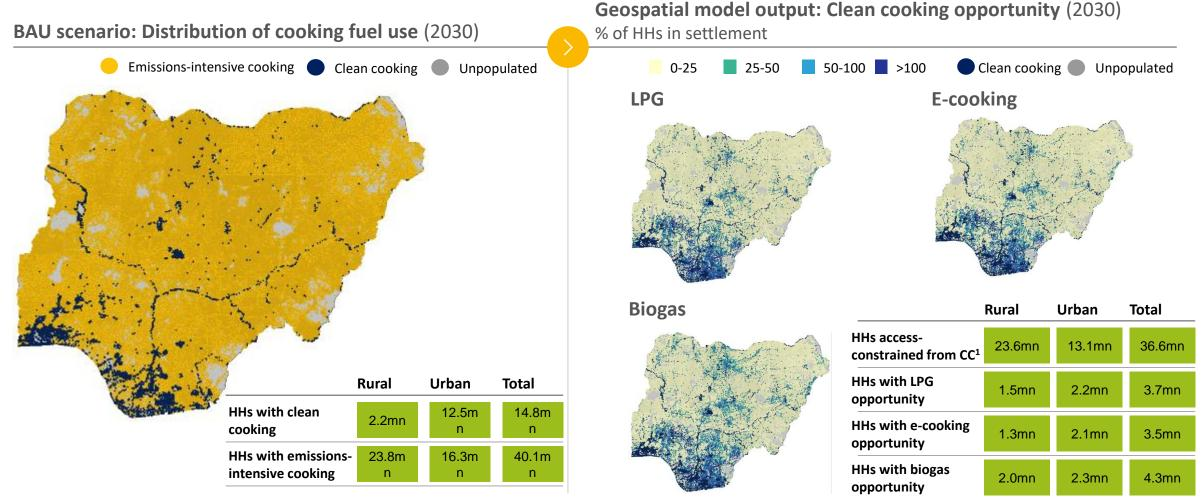
# The least cost technology mix in Nigeria consists of 29% Grid, 46% Mini-Grid and 26% SHS connections

2030 least-cost technology mix

SHS	Grid	Mini-grid	Electrified or unpopulated		Grid	Mini-grid	SHS	Total
			# of connections	5.4mn	8.9Mn	5Mn	19.3Mn	
			% of residential connections	27.9%	46.0%	26.1%	100%	
L.S.				# of settlements	9k	105k	516k	630k
				Electricity demand (GWh)	3.2k	4k	1.2k	8.4k
	-			Total Cost, (USD)	6.3Bn	10.4Bn	6.2Bn	22.9Bn
				<b>Population</b> (# of people)	25.7Mn	51Mn	29.4Mn	106.2Mn



# The model identifies households with emissions-intensive cooking to determine the opportunity for clean cooking solutions



1. Defined as households located in settlements where >/=51% of its population cooks with emissions-intensive fuels

# Growing deployments of electric mass transit systems highlight important economic, health and climate benefits.



#### There are several advantages of electric buses over traditional diesel or petrol-powered buses, including:



**1.Lower operating costs**: Electric buses have lower operating costs than traditional buses because they use electricity instead of diesel or gasoline, which is cheaper and more efficient.

**2.Reduced emissions**: Electric buses produce no tailpipe emissions, which helps to reduce air pollution and greenhouse gas emissions.

**3.Quieter operation**: Electric buses are much quieter than traditional buses, which can help to reduce noise pollution in urban areas.

**4.Improved passenger experience**: Electric buses offer a smoother and more comfortable ride than traditional buses because they have fewer moving parts and generate less vibration and noise.

**5.Better for the environment:** Electric buses are much better for the environment than traditional buses because they produce no emissions and are powered by renewable energy sources.

**6.Lower maintenance costs:** Electric buses have fewer moving parts than traditional buses, which means they require less maintenance and have lower maintenance costs over time.

**7.Increased energy security**: Electric buses can be powered by renewable energy sources like solar or wind power, which reduces dependence on foreign oil and improves energy security.

**8.Improved public health:** Electric buses help to improve public health by reducing air pollution, which can lead to a range of health problems, including asthma and heart disease.

#### Contents



The Global Energy Access and Energy Transition Challenge - 3

Nigeria's Energy Transtion Plan - 8

Framework and opportunities for State Government - 13

## SEforALL's Support & Initaitives - 19





The Energy Transition Office, is a team of Nigerian energy and climate finance experts supporting Nigerian Government to drive the Implementation of the Energy Transition Plan (ETP). Energy Transition Office supports the plan's integration into the national policy and regulatory framework, promoting the ETP broadly, establishing a pipeline of investable projects, and attracting international investors to these projects.



The Nigeria Integrated Energy Planning Tool is an online, interactive data visualization platform that brings together several layers of data to help Nigerian policy makers and practitioners make more informed decisions about their strategies and operations to advance energy access in the country.



The Universal Energy Facility (UEF) is a multi-donor results-based finance (RBF) facility established to significantly speed up and scale up energy access across Sub-Saharan Africa, in line with SDG7 and the Paris Agreement. The UEF provides incentive payments to eligible organizations deploying energy solutions and providing verified end-user electricity connections (including mini-grids and stand-alone solar systems) and clean cooking solutions based on pre-determined standards.

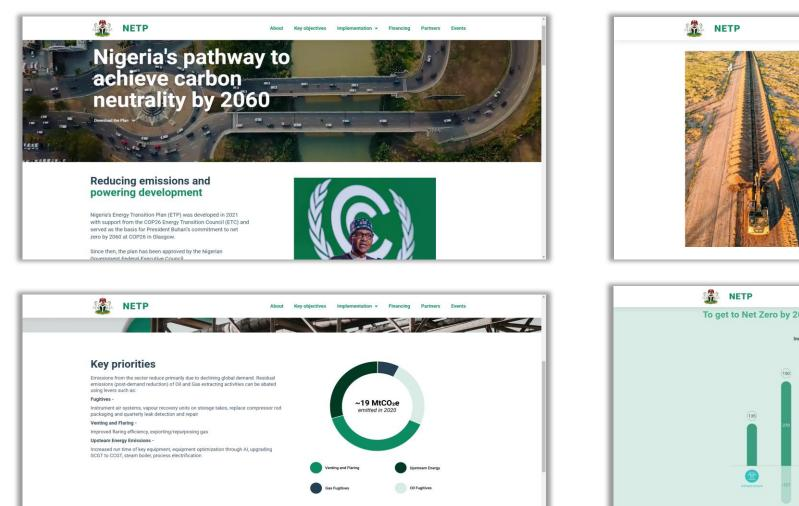


The Africa Carbon Markets Initiative (ACMI) seeks to unlock the potential of voluntary carbon markets for financing Africa's energy, climate and development goals. The Nigeria carbon market activation plan is currently in development.

Africa Renewable **Energy Manufacturing**  The Africa Renewable Energy Manufacturing Initiative (AREMI) – launched at Abu Dhabi Sustainability Week 2023 (ADSW) - aims to drive investment and mobilize action in countries to scale up renewable energy manufacturing capabilities. This international Initiative will help drive the financial, technical, and socioeconomic investments required to unlock the continent's potential for up to 1.2 Terawatts of clean energy, 14 million new jobs and 6.4% growth in GDP by 2050. Nigeria is one of the countries in the initiative.

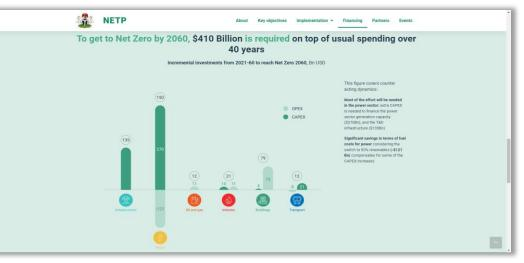
SEforALL Support: The website for the Energy Transition Plan has been developed to disseminate and mobilize global financial and technical support





#### URL: energytransition.gov.ng

Miloctonoc



About Key objectives Implementation - Financing Partners Events

Deployment of decentralized renewable

Replacing generators to attain universal electrification goals -

~0.6GW/year equivalent to about 1.5 million newly electrified

To support full utilization of current capacity and expansion of

~+ 3 GW/yr, including 1 GW/year natural gas revamp, 0.8 GW/yr

Expansion of transmission and distribution

Upgrade of central generation capacity to achieve 42GW of operation capacity in 2030

solar PV and corresponding storage with

~ 7GW/yr, by 2050 and 5GW/yr between 2050 and 2060 solar

new solar PV and 0.3 GW/yr biomass
Post 2030, deployment of centralized RE -

Hydrogen starting in 2040

PV and 0.3 GW/vr biomass

Action steps:

energy

households/vr.

network

centralized capcity.

about 6.3GW required by 2030.

.


.

.

.

### SEforALL Support: Universal Energy Facility (1/2)





#### OBJECTIVE

Across Sub-Saharan Africa, the national electricity grid delivers power supply to a fraction of its population, with frequent power blackouts. Most households and businesses are forced to rely on expensive and polluting petrol and diesel generators as backup to an unreliable grid. Nigeria alone relies on tens of millions of generators for this purpose.

In 2022, Sustainable Energy for All (SEforALL) launched a funding round in Nigeria to help displace these generators with equivalent solar-battery systems, through the Universal Energy Facility (UEF), the multi-donor resultsbased financing (RBF) facility that we manage on behalf of a coalition of partners. The 'Stand-Alone Solar for Productive Use' (SSPU) programme pursues aligned objectives on energy access, climate change and development, providing clean and affordable energy to households and small businesses whilst also fast-tracking the displacement of gasoline and diesel generators, and promoting job creation and economic productivity.

#### PARTNERS

The Universal Energy Facility was established by SEforALL with a coalition of partners including The Rockefeller Foundation, UKaid, USAID, GIZ, Shell Foundation, Good Energies Foundation, the Carbon Trust, and the Africa Minigrid Developers Association. The Facility's SSPU programme is supported by the Global Energy Alliance for People and Planet (GEAPP), IKEA Foundation and Rockefeller Foundation. The fund relies on a digital payments platform that was developed in partnership with Odyssey Energy Solutions. For SSPU funding, the Facility works with a range of qualified renewable energy companies active in the Nigerian market.



#### **TECHNOLOGIES SUPPORTED**

Our project supports 100% solar and battery energy storage solutions with the capacity to replace gasoline and diesel generators on a onefor-one basis.

#### OUR ROLE

SEforALL acts as the programme and fund manager for the UEF. We worked to develop the standard operating procedures for the fund, and to build partnerships with renewable energy associations in Nigeria and across Africa (the UEF is active in five countries at the time of writing). We coordinated with a community of donors and practitioners of results-based financing through an 'RBF Leadership Group' and consulted on the design and development of the fund's implementation framework. Together with our partners, SEforALL mobilized a first round of funding of USD 10 million to support ten renewable energy companies to deploy over 3,500 electricity connections in Nigeria.

#### RESULTS

The SSPU programme's 2022 launch in Nigeria immediately received applications from qualified project developers to deliver over 25,000 solar battery connections to customers, displacing thousands of backup generators and avoiding over 33,000 tonnes of carbon dioxide equivalent  $(tCO_2e)$  greenhouse gas emissions per annum.

In February 2023, we signed grant agreements with ten of these companies for a total of USD 10 million in grant funding available, leaving an immediate opportunity to fund a further twenty qualified companies on a 'wait-list' with viable solar projects that could deliver an additional 22,000 new electricity connections within the next two years.

#### GG

Nigeria is a clear example of success and commitment. We managed to put together local authorities, donors, investors and developers working together to displace petrol and diesel generators with reliable and clean solar energy technologies, all of this with the ultimate goal of improving people's lives



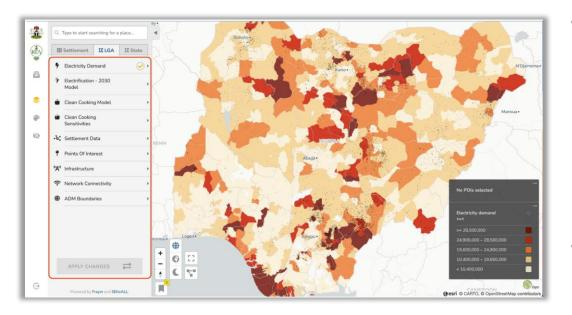
#### **ANITA OTUBU**

Senior Director, Universal Energy Facility, SEforALL



### SEforALL Support: Nigeria Integrated Energy Planning Tool





- Link to Integrated Energy Planning Tool/Summary: <u>http://nigeria-iep.sdg7energyplanning.org/</u>
- Link to Demo Video:

https://www.youtube.com/watch?v=D2ApkVkEov0

- The Integrated Energy Planning tool incorporates electrification, clean cooking and productive use analyses, with community-level data on household energy needs, ability and willingness to pay, proximity to infrastructure/services etc.
- Aggregated investment opportunities include:
  - Optimal universal electrification will cost
     \$22.9 Bn from 19.3Mn new household
     electric connections from 5Mn solar
     homes systems, 8.9Mn mini-grid and
     5.4Mngrid connections

### SEforALL Support: The Africa Carbon Markets Initiative (ACMI) (1/2)



ACMI is a collaborative effort supported by Sustainable Energy for All, the Global Energy Alliance for People and Planet (GEAPP), and the Rockefeller Foundation and rolled out in partnership with UNECA and UN High-Level Champions



Launched at COP27, ACMI aims to dramatically expand Africa's participation in voluntary carbon markets, supporting stakeholders in the entire value chain, thereby boosting carbon reduction and clean energy production



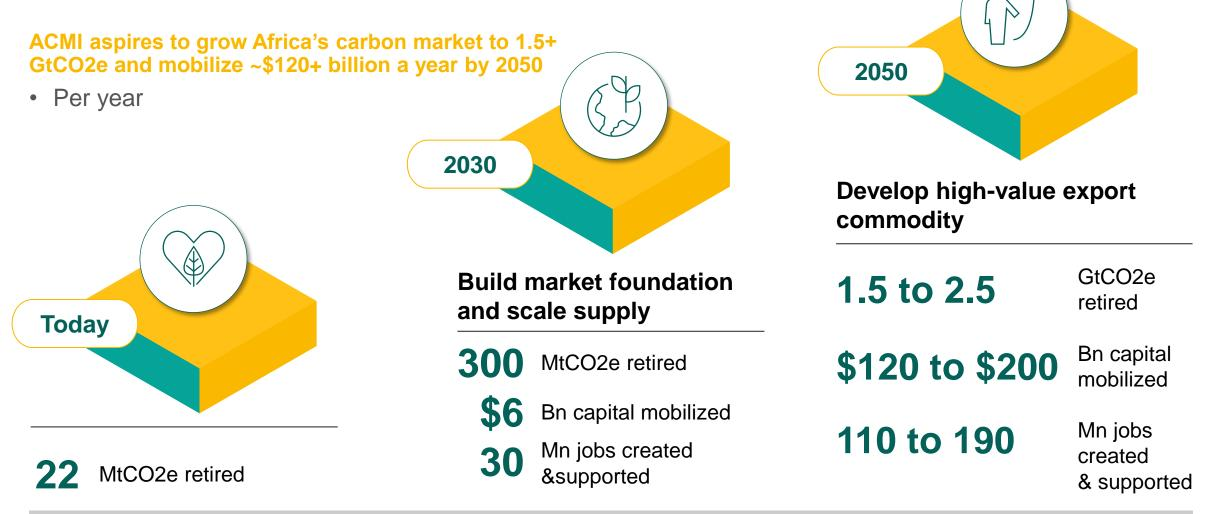
ACMI has published a **Roadmap Report** in November 2022, proposing 13 Action programmes to support the development of VCMs on the continent



**ACMI is led by a fifteen-member steering committee** of African leaders, CEOs, and carbon credit experts



## SEforALL Support: The Africa Carbon Markets Initiative (ACMI) (2/2)



Ensure **equitable and transparent** distribution of carbon credit revenue and funnel a significant portion back into **communities** 

### SEforALL Support: Africa Renewable Energy Manufacturing Initiative (1/2)

# There are a range of trends encouraging the development of renewable energy manufacturing in Africa

## Increasing usage of renewable energy

- A. Increase in demand for renewable energy and energy storage systems driven by rapidly declining cost and growing environmental impact consciousness
- B. Distributed energy generation is nearly doubling annually across African markets

# Africa's push for industrialization

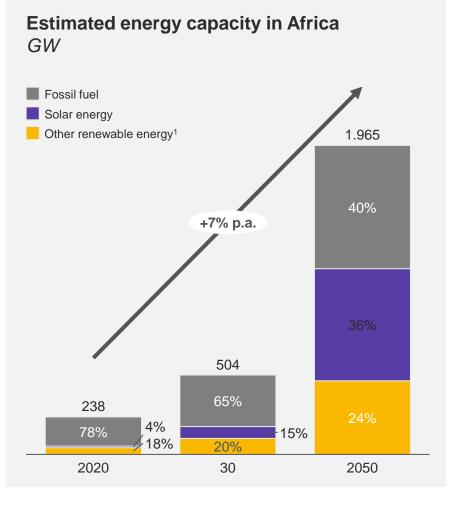


- C. Rising calls (and resulting policies) to localize processes along the manufacturing value chain
- D. Africa has large reserves of renewable energy raw materials (including cobalt, manganese, and lithium)

# Evolving geopolitical dynamics

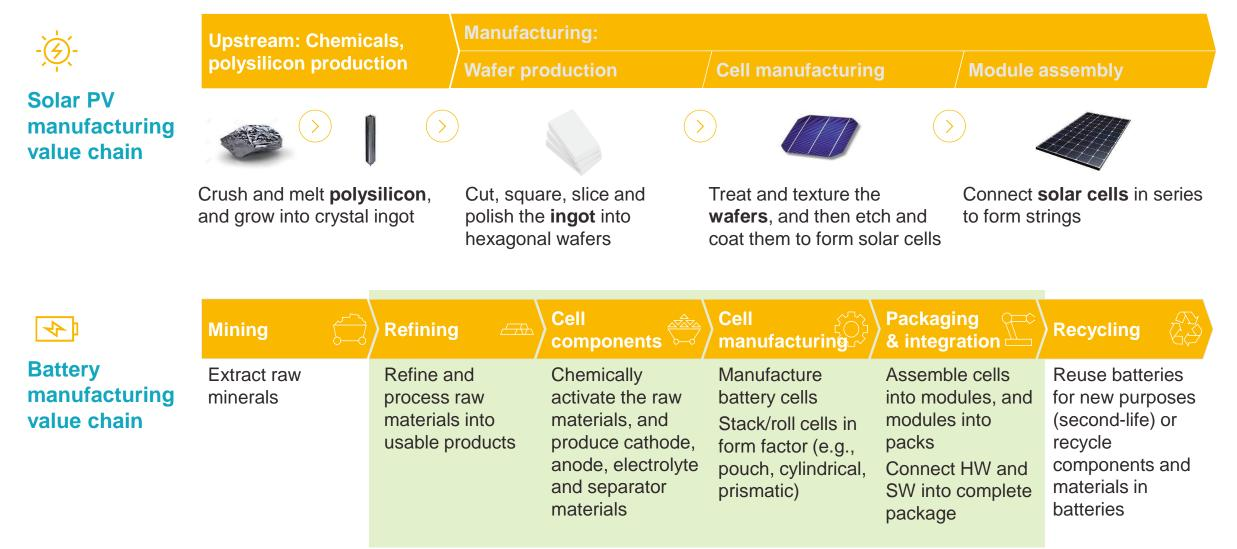


- E. Favorable relationship developing between Africa and China, with China as Africa's leading individual trade partner with ~14%
- F. US, EU, and UK emerging as key demand centers for renewable energy components, pushing to diversify the supply chain outside of China



### SEforALL Support: Africa Renewable Energy Manufacturing Initiative (2/2)

# We analyzed the value chains of both solar PV and battery manufacturing to identify opportunities across the African continent



#### **ABOUT SEFORALL**

Sustainable Energy for All (SEforALL) is an international organization that works in partnership with the United Nations and leaders in government, the private sector, financial institutions, civil society and philanthropies to drive faster action towards the achievement of <u>Sustainable Development Goal 7 (SDG7)</u> – access to affordable, reliable, sustainable and modern energy for all by 2030 – in line with the Paris Agreement on climate. We work to ensure a clean energy transition that leaves no one behind and brings new opportunities for everyone to fulfil their potential.

Former UN Secretary-General Ban Ki-moon launched the Sustainable Energy for All initiative in 2011. Now an independent organization, we maintain <u>close links with the UN</u>, including through a relationship agreement, partnerships with UN agencies and with our CEO acting as the UN Secretary-General's Special Representative for Sustainable Energy for All and Co-Chair of <u>UN-Energy</u>.

Our team of passionate professionals are located in our headquarters in Vienna, Austria and our satellite offices in Washington DC, New York City and Abuja, Nigeria. Some team members are also based in various countries across Africa and Asia to facilitate collaboration with key partners.



Contact Damilola Ogunbiyi CEO and SRSG, Sustainable Energy for All damilola.ogunbiyi@seforall.org

> CONFIDENTIAL AND PROPRIETARY Any use of this material without specific permission is strictly prohibite