

# THE NIGERIA GOVERNORS' FORUM NUTRITION SCORECARD

Presented by: Chinekwu Oreh (NGF) Grace Agi (NGF) & Caroline Snead (DataDENT)





The **objectives** of this presentation will be to share:

Our experiences and highlight the key reflections from the Nutrition Scorecard development process.

2 How we plan to use the scorecard and key next steps

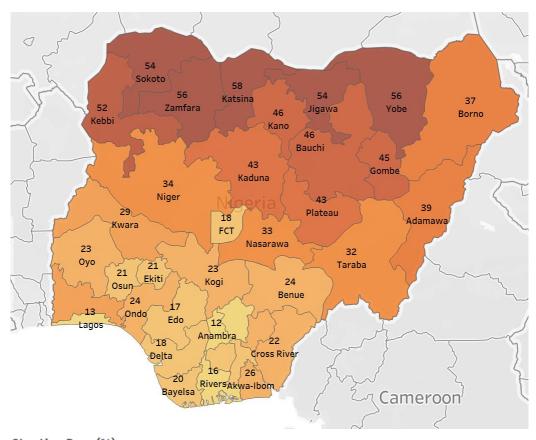


### Our presentation will cover three major areas of the NGF scorecard, with time for discussion at the end

- Why a nutrition scorecard?
- The scorecard development process
- Key next steps
- 4 Key reflections



### The nutrition situation is Nigeria is dire, particularly in the north, but all areas are affected



- Nigeria has the 2<sup>nd</sup> highest burden of stunted children in the world
- Wasting prevalence currently lies at 7%, higher than the National target of <5%.
- Nearly half of all child deaths in Nigeria can be attributed to malnutrition



### The NGF has been a leader in the use of data to support decision-making and advocacy among Nigeria's Governors



The NGF's major achievements include:

- Successful interruption of polio transmission in Nigeria.
- Establishment of Primary Health Care Under one roof in all States.
- Presence of Health Insurance Schemes in 34 states, with commencement of enrollment in 16 of them.



## The NGF is committed to improving the enabling environment for nutrition by **promoting 4 commitments**

#### **Commitment 1**



To set up or revitalize State Committees on Food and Nutrition (SCFN)

#### **Commitment 2**



To establish Multisectoral Plan of Action for Nutrition (MSPAN)

#### **Commitment 3**



To increase spending on nutrition interventions

#### **Commitment 4**



To promote maternity protections for civil servants



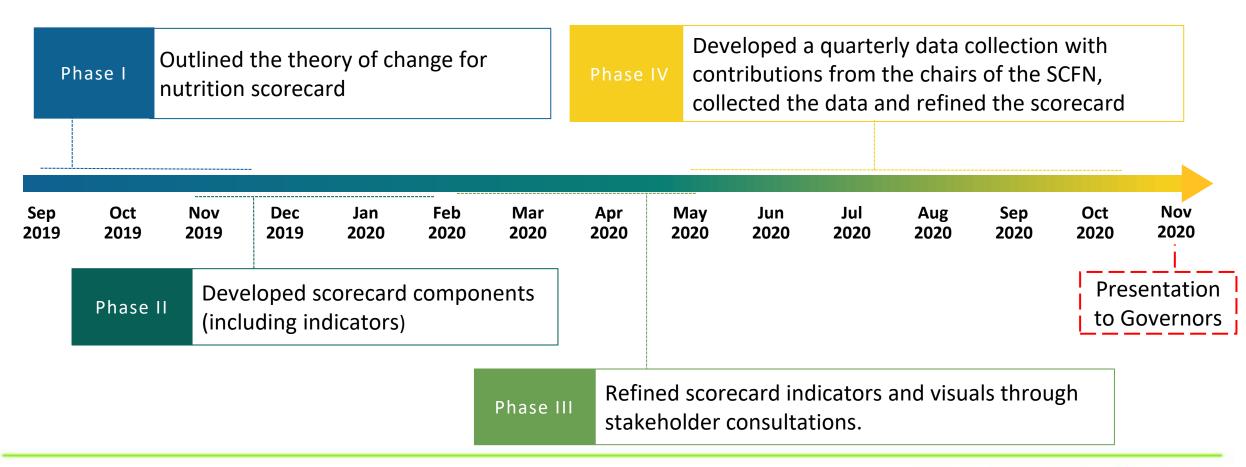
### The NGF mapped out the scorecard's theory of change to determine how it would influence decision-making

**Review and prioritize scorecard indicators** 





## The NGF nutrition scorecard was developed a through desk review, consultations, and two stakeholder workshops:





# The table below shows the full set of indicators collected and if they were included in the scorecard (1/2):

Commitment		Indicator Name	
	SCFN	SCFN held meeting in previous quarter (Jan- Mar 2020)	<b>✓</b>
	SCFN	Chairperson of SCFN chaired the previous quarter meeting	<b>/</b>
	SCFN	Representatives from 5 nutrition relevant MDAs (Health, Agr, WASH, Ed, Water) attended previous quarter meeting	X
	SCFN	SCFN has a costed workplan for current year	X
	SCFN	At least 75% necessary funding for workplan released quarterly	<b>/</b>
	MSPAN	Multisectoral plan of action on nutrition (MSPAN) developed and costed; includes component activities from two nutrition-relevant MDAs	<b>\</b>
	MSPAN	Approved MSPAN	<b>/</b>
	MSPAN	MSPAN progress reviewed annually	X
		www.nggov	ernorsforum.



# The table below shows the **full set of indicators collected** and if they were included in the scorecard (2/2):

Commitment		Indicator Name	Included?
	Resource Tracking	State list of prioritized nutrition programs (from the MSPAN, if available) for budget tracking shared	×
	Mat Protection	6-month maternity leave exists	
	Mat Protection	6-month maternity leave comes with full pay	
	Mat Protection	Registered creche within the State Secretariat	
	Mat Protection	State Secretariat creche is functional (ratio of 5 children to 1 nanny, handwashing station)	
	Mat Protection	State Secretariat creche has a breastfeeding/ complementary feeding corner	×



## This table shows an overview of **outcome indicators** we are tracking alongside enabling environment indicators:

Indicator	Definition	Source	Threshold*
U5 Stunting	Prevalence of stunting (HAZ<-2) in children 0-59 months	National Nutrition and Health Survey (2018)	18%
Exclusive Breastfeeding	% of children aged 0-6months who were exclusively breastfed	Multiple Indicator Cluster Survey (2016-17)	65%

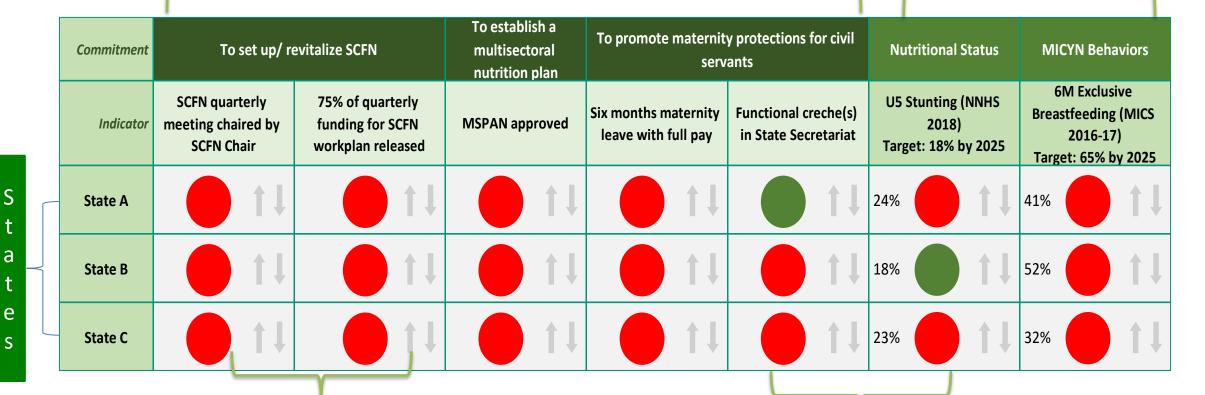
<sup>\*</sup>The thresholds have been pulled from the targets set in the National Policy on Food and Nutrition

#### OVERVIEW OF THE NGF SCORECARD

HEALTH

**Enabling Environment Indicators** 

Outcome Indicators



**Directional Arrows** 

Colour coded Icons

www.nggovernorsforum.org



Moving forward, we will be completing the following next steps:



Finalising the Nutrition Scorecard



Presenting the Scorecard to the Governors



Developing a framework for resource tracking through the MSPAN and State Budget.



Restructuring the timeline for populating the Scorecard due to COVID-19 disruption.



#### Key Reflection 1:

Start with a clear theory of change, including an explicit understanding of who the target user group is and how the tool will influence their actions.



## For the nutrition scorecard, we mapped out three critical elements of the theory of change:

**TOC Element:** 







Application to scorecard:

Governors & their state teams

Policies that create an enabling environment for nutrition

Regular meetings to show scorecard & follow-up with states

The NGF's theory of change for the scorecard highlights that change is driven through peer competition between states




#### Key Reflection 2:

The purpose and audience dictate key features of the DVT



The purpose and audience of the NGF scorecard informed two key features- the indicators and the visualization





#### Key Reflection 3:

Directly engage target users in selecting or "cocreating" indicators as the process of indicator specification itself can influence policy design and implementation



We engaged with state representatives and partners to identify barriers to the commitments and develop indicators



#### **Example Barriers**

In many states, the SCFN do not meet regularly

The SCFN do not have a plan to satisfy their mandates

Funding is not regularly released for SCFN activities



#### **Corresponding Indicators**

SCFN holds quarterly meetings with the Chairperson present

SCFN has a costed workplan for the year

75% of the quarterly funding for the SCFN workplan was released




### Key Reflection 4: Select indicators that reflect quality of implementation



We chose indicators that show progress on both the presence and the quality/effectiveness of the commitments









**Thank You!** 

**Questions?**